WE PROTECT YOUR most valuable asset YOUR WORKFORCE







T +31 (0)10 822 44 00 www.usp-safety.com



AN

DO NOT

This lock tag may only be removed by

Solutions for hazardous energy control

Lockout / Tagout

DANGE

LOCKED

DO

About **BRADY**



Once you have worked with BRADY, our name will stick with you, (just like our labels) because BRADY is one of the world's leading labelling and identification specialists.

Innovative

At BRADY we continue to improve. We have many customers from all industries, and we strive to be ahead of their needs by continuing to invest in research for even more performant solutions. By developing more user-friendly and efficient concepts, we give our thousands of customers the best in the market.

Strength

At BRADY, we believe our biggest strength is the wide range of identification and safety solutions we can offer our customers, whether it's labelling the smallest component or complete signage for an entire warehouse. We're also proud to offer many products and services - from printers, scanners and software to service contracts and on-site training - that compliment any identification job. And don't forget, our wide network of expert distributors can always offer you a tailor-made solution to meet your specific requirements.

Trust

For over a hundred years, BRADY has been connected with quality, trust and stability. We demand the best for your products and services, because we know, better than anyone, the importance of good and reliable identification. Identification looks like a small detail, but every professional knows that this kind of detail is crucial to any business.

Inform

We also have specialised dealers in your region, who can answer all your identification, safety and labelling questions, specific to your activity. They will be happy to provide you with all kinds of options and solutions with no obligation.

Microsoft is a trademark of Microsoft Corporation, Bluetooth is a trademark of Bluetooth Sig, Inc., Android is a trademark of Google Inc.



Brady products are sold on the condition that the purchaser will test them in actual use and determine for himself/herself their suitability to his/her intended purpose. Brady warrants to the purchaser that Brady products are free from defects in material and workmanship but limits its obligation under this warranty to the replacement of the product which has been shown to Brady's satisfaction to have been defective at the time of its purchase.

The warranty does not extend to any persons who have acquired the product from the purchaser. It is in lieu of any other warranty, including every warranty of sale-ability, marketability or suitability for the intended purpose, and is also in lieu of any other obligation or liability on the part of Brady.

Under no circumstances will Brady be liable for losses, damage, costs or subsequent damage of whatever nature which may arise in connection with the use of, or inability to use, Brady's products.

Lockout / Tagout

Solutions for hazardous energy control

The Brady Advantage

When it comes to identification, safety and compliance, there's a clear advantage to working with Brady. We put our customers first in everything we do.

Our goal is to give you an unrivalled customer experience. We are relentlessly committed to performance and excellence - in our products, services and people.

Our products and solutions perform in ways that others simply can't match. Our people perform in ways that regularly exceed your expectations. And our focus and discipline work toward solid, long-term performance for our customers.

In short, Brady is the company you trust when performance matters most.

Learn more about the Brady Advantage at: www.bradyeurope.com

Contents

- 5 Why and how to implement a lockout/tagout programme
- 15 Padlocks
- 37 Lock boxes and padlock centres

43 Lockout devices

- 44 Cable lockout devices
- 47 Universal valve lockout
- 48 Ball valve lockouts
- 49 Gate valve lockouts
- 51 Butterfly valve lockouts
- 52 Pipe blind lockout
- 53 Gas and airline lockouts
- 54 Electrical risk
- 62 Confined space safety covers
- 63 Hasps, kits, bags, stations, tags, labels and printers 64 Hasps
- 67 Lockout kits
- 72 Lockout pouches & bags
- 74 Lockout stations & boards
- 76 Tagout
- 88 Breaker compatibility overview



Go for zero

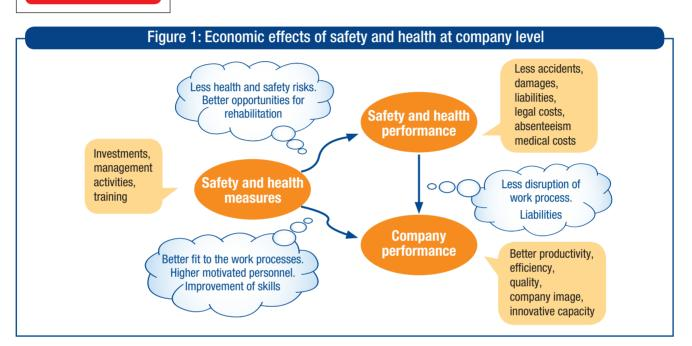


Do not operate without a Lockout/ Tagout programme "A co-worker dies, and 160 others have a work-related accident, every 15 seconds. (International Labour Organisation, 2015)

Workplaces claim more than 2.3 million deaths per year, including 350,000 fatal accidents and close to 2 million life ending work-related diseases.

In addition, 313 million accidents happen on the job every year, 268 million of those resulting in at least 3 days absence from work. ILO estimates the cost of work accidents & professional diseases indemnities and absences to 4% of the world GDP.

Workplace accidents not only impact companies (Figure 1) but also people's lives and the overall health of the available workforce. (Figure 2)





Source: Inventory of socioeconomic costs of work accidents, Joss Mossnik, Marc de Greef, 2002

Throughout the world, companies are starting to meet the workplace safety challenge with intensive 'Go for Zero'-strategies, expressing their unwavering ambition to reduce workplace accidents. Brady, a worldwide manufacturer and supplier of Safety Solutions, supports 'Go for Zero'-strategies with a broad range of quality products, including on-site printable safety signage, custom signs, pipe markers, spill control and Lockout/Tagout.

In this brochure, you can look through our solutions for maintenance related accident prevention. Solutions related to other activities can be found in our other safety solutions brochures.



Use this reference guide to gain a better understanding of Lockout/Tagout procedures. More in-depth information regarding padlocks, lockout devices and tags can be found throughout the catalogue.

- 6 What is lockout/tagout & why work with Brady?
- 6 Lockout/tagout global best practice training movie
- 7 Why implement a lockout/tagout programme?
- 7 Brady's complete LO/TO solution
- 8 Efficient lockout programme in 4 steps
- 10 Respecting legal requirements
- 11 ATEX certification
- 12 Safety software & services
- 14 Effective control of hazardous energy
- 14 Hazardous energies where LO/TO is ideal means of control



What is lockout/tagout?

Lockout / Tagout is a planned safety procedure which involves turning off the energy supply of industrial machinery and equipment whilst maintenance work or repairs are being carried out. This procedure protects workers from the risks posed by live machinery or electricity.

LO/TO SAVES LIVES!



Why work with Brady?

Brady is the global leader in Lockout/Tagout solutions.

Brady was the first to respond to the new OSHA legislation in the U.S. in 1990, and has maintained its position as a leading Lockout solutions provider ever since. Today, Brady offers a comprehensive package for Lockout/Tagout compliance. Increasing demand for advanced safety solutions in Europe and MEA countries has driven our R&D as well as know-how to become the best-in-class L0/T0 complete solution provider.

Lockout/tagout - global best practice training movie

This instructional programme is designed to inform and train organisational safety leaders, as well as employees who may be exposed to hazardous equipment energies. It will help employers to develop and improve their company's Lockout / Tagout programme. It is also extremely beneficial for all employees who shut down and service equipment, instructing them how to avoid accidents and remain safe on the job.

Highly comprehensive content

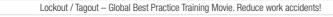
The product's composition is as follows:

- The Movie
- A Quick Start Guide
- An Instructor's Guide
- An Employee Quiz

The Employee quiz can be used at the end of the training programme. It allows to test the employee's knowledge after the training session and facilitates a discussion. A padlock engraved "LOTO saves lives" is included in the product box.

All parts are available electronically on a USB key (Quick Start is also available in a hard copy format), and accessible in 10 different languages for EMEA: English, French, German, Dutch, Spanish, Italian, Portuguese, Turkish, Polish and Russian.

Order Reference Description 833918 Lockout / Tagout – G





Why implement a lockout/tagout programme?

Reduced accident rates and injury costs

EU Figures show that 10 to 15% of all fatal accidents at work and 15 to 20% of all accidents are connected with maintenance. Common injuries include fractures, lacerations, amputations, burns and shocks. Due to the serious nature of many LO/TO accidents, injury-related costs can be exorbitant.

Less downtime, higher productivity

A well-organised LO/TO programme that includes clearly labelled energy sources, easy-tofollow procedures, and readily accessible lockout tools can greatly speed up maintenance and servicing activities. Workers can avoid time-consuming tasks such as tracing pipelines and electrical circuits in order to verify the appropriate energy control points. As a result, maintenance work is completed more efficiently, downtime is reduced and machinery is kept running at peak performance levels.

Reduced indirect costs

Accidents can have a significant impact on work scheduling and productivity at the affected job site. The unexpected start up of equipment can also cause extensive damage to the machinery itself, adding the expense of equipment repairs and replacement to the total cost involved.

Best Safety Practice

Lockout / Tagout has become globally recognised as Best Safety Practice for many industries and is a legal requirement in the US.

Brady's complete LO/TO solution

Complete attitude to effective energy control via audit, identification of energy points, selection and purchasing of proper devices, elaboration of instructions, training and implementation.



BRADY COMPLETE LO/TO SOLUTION

Site survey and Safety consulting Energy control identification

Proper LO/TO devices selection

Work instruction preparation assistance Staff training and awareness tools



Safety software and services Visualise and manage your safety procedures







Efficient lockout programme in 4 Steps

Follow the BEST GLOBAL PRACTICE plan for creating an efficient lockout programme:

Audit, policy and procedures



Proper lockout tools and warning devices

ĭ

Training and awareness of new safety standard

Create energy control (LO/TO) policy & procedures

The first step is to develop and document a lockout policy that identifies in detail the purpose and scope of the lockout programme.

We can help you to create a roadmap for the successful L0/T0 programme implementation, where you need to execute an audit of all existing potential sources of hazardous energy, create a list, describe procedures and define responsibilities.

Why do you need lockout procedures

- Procedures serve as a check sheet to help employees avoid mistakes and reduce the risk of accidents and injuries.
- Procedures speed lockout activity, which in turn reduces downtime and improves operational productivity.
- Documented machine-specific energy control procedures are required by OSHA.

TIP: LO/TO policy should include:

- √ Purpose and scope
- √ Authorised personnel
- √ Enforcement policy
- √ Training methods
- √ Address special circumstances such as group lockout, shift transfer etc.



2 Identify all energy control points

In this step you need to localise and clearly mark all energy control points, including valves, switches, breakers and plugs, with permanently placed labels or tags. Our label makers and Do-It-Yourself Signmarking printing systems together with durable label materials are designed to provide you with reliable and long-lasting identification.



BradyPrinter S3100 SIGN & LABEL PRINTER BBP35 MULTICOLOUR LABEL PRINTER BBP37 MULTICOLOUR & CUT LABEL PRINTER







Efficient lockout programme in 4 Steps

Follow the BEST GLOBAL PRACTICE plan for creating an efficient lockout programme:

3 Equip authorised employees with the proper lockout tools and warning devices

Brady offers a comprehensive line of LO/TO devices and tools - Padlocks include safety, non-conductive, brass, Lockouts include Valve, Universal and Circuit breakers, Tags, Labels, Lockout Boxes, Padlock Stations and much more!



Train employees and promote awareness of safe work practices

Brady offers its expertise in training employees and supervisors. We can prepare a fair plan for training sessions, define the required content for a particular audience and train your supervisory staff to be able to perform internal training.







Keep in mind all the people in your facility, recognise 3 groups with different needs of awareness degree:

Authorised employee	→	A person who locks out or tags out machines or equipment in order to perform servicing or maintenance and identifies that equipment have a source(s) of energy that can cause injury to the employee.	→	Requires the most in-depth training about L0/T0.
Affected employee	→	An employee whose job requires him/her to operate or use a machine or equipment on which servicing or maintenance is being performed under LO/TO, or whose job requires him/her to work in the area.	→	Needs to be informed about LO/TO and does not attempt to remove lockout devices.
Other employees	→	Who may encounter lockout being implemented.	→	Need to know the significance of lockout, and to keep away.
		8		

Do not forget about different circumstances:

- Shift changes
- Outside contractors & outsourced maintenance

Respecting legal requirements



Europe

Directive 2009/104/EC (formerly directive 89/655/EEC of the Council from 30 November 1989) specify the minimum requirements for safety and health protection for workers using work equipment at work. Paragraph 2.14 lays down that "every piece of equipment must be fitted with clearly visible devices with which it can be separated from every energy source". Paragraph 2.15. lays down that "Work equipment must bear the warnings and markings essential to ensure the safety of workers". EN ISO 14118 (2018-07) norm of Safety of machinery (is the successor to DIN EN 1037 2008-11) related to the equipment's safety defines the measures regarding the energy isolation of machinery and the power dissipation to prevent hazardous equipment re-energising. It assures a safe and secure intervention within a risk-prone area.

Austria

AschG – ArbeitnehmerInnenschutzgesetz – Federal Act on Occupational Health and Safety AM-VO – Arbeitsmittelverordnung (Ordinance on Work Equipment and Tools) – Regulation of the Federal Ministry of Commerce and Labour on protection of employees while using work equipment paragraph 1, §17 (1).

France

UTE C18-510 (electrical applications): Lockout of apparatus for service and maintenance to lockout equipment is to carry out the necessary procedures to ensure that the equipment is placed and maintained in a safe position; to prevent its activation and label that the isolated equipment must not be operated. The employer must ensure that all safety procedures are strictly implemented and regularly reviewed by appropriate means. Employees must use all necessary tools to carry out maintenance. Best practice document developed by INRS (Institut National de Recherche et de Sécurité) in November 2011: ED 6109

- Décret 2010-1016 refers to the obligations of the employers for temporary or permanent electrical installations usage
- Labour code (article R4215-10) refers to the identification of the conductors
- Décret 2010-1018 refers to the prevention of electrical risks in work environment, décret 2010-2118 refers to the operations done on electrical installations.
- Labour code (article R 4544-5): the part of the installation on which work (de-energised) is done must be identified and locked.
- Arrêté of April 26, 2012: Every operation on electrical equipment must follow the new norm NF C 18-510.
- Article 1 says that this norm is now included into the French Code of Labour.

Germany

BetrSichV 2015 (Ordinance on Industrial Safety and Health)

Ordinance concerning the protection of safety and health in the provision of work equipment and its use at work and maintenance processes.

Extract from BetrSichV 2015

§ 8 Protective measures in case of hazards caused by energies, start-up and stoppage

Paragraph 3: "Command devices which have an influence on the safe use of the means of work shall in particular be secured against unintended or unauthorised operation.

Paragraph 4: "Work equipment may only be intentionally put into operation. If necessary, the start-up process must be safely prevented.

§ 10 Maintenance and modification of work equipment

Paragraph 3: The employer must take all necessary measures to ensure that maintenance work can be carried out safely.

- (3) to secure the working area during the maintenance work
- (6) to avoid hazards caused by moving raised work equipment or parts thereof, as well as by hazardous energies or substances.(9) Provide necessary warnings and dangers messages referring to maintenance work on the work equipment

Paragraph 4: Where, in the case of maintenance activities ... are carried out under the threat of energy, the safety of workers shall be ensured during the duration of this work by means of other appropriate measures.

Italy

The Italian legislation (Direttiva 2001/45/CE del Parlamento europeo e del Consiglio del 27 giugno 2001 che modifica la direttiva 2009/104/EC) concerns the minimum safety and health requirements for the use of work equipment by workers at work.

Respecting legal requirements



Switzerland

- UVG Federal Law on Accident Insurance
 VUV Regulation on the Prevention of Accidents and Occupational Diseases
 title 1, chapter 2, paragraph 1, art. 3; title 1, chapter 3, paragraph 2, art. 30, 31
 paragraph 3, art. 37; paragraph 4, art. 43
- EKAS Guideline no. 6512 Work Equipment

These regulations clearly stipulate that during maintenance, adjusting or cleaning of the equipment, it has to be in non-operative state and appropriate devices have to be used to ensure that, for example, a machine is not accidentally switched on.

Spain

The Spanish directive (REAL DECRETO 1215/1997, de 18 de julio por el que se establecen las disposiciones mínimas de seguridad y salud para la utilización por los trabajadores de los equipos de trabajo. BOE nº 188 07-08-1997) states the minimum safety and health for workers' use of work equipment.



UK only: BS7671:2008

In the UK the Provision of Work Equipment Regulations – Regulation 19 – Isolation from Sources of Energy states: "Every employer shall ensure, that where appropriate, work equipment is provided with suitable means to isolate it from all its sources of energy. Every employer shall take appropriate measures to ensure that reconnection of any energy source to work equipment does not expose any person using the equipment to any risk to his health or safety.



1

USA (OSHA - Occupational Safety & Health Administration

OSHA regulation The Control of Hazardous Energy (Lockout / Tagout) 1910.147 states that it "requires employers to establish a programme and utilise procedures for affixing appropriate lockout devices or tagout devices to energy isolating devices and to otherwise disable machines or equipment to prevent unexpected energisation, start up or release of stored energy in order to prevent injury to employees.

Implemented LOCKOUT/TAGOUT is the law in some EU countries and considered to be best practice in all European countries!

ATEX certification

The ATEX directive consists of two EU directives describing what equipment and work environment is necessary to maintain safety in spaces with a potentially explosive atmosphere.

This ATEX directive was published on Saturday 29 March 2014, under the reference : Directive 2014/34/EU of the European Parliament and of the Council of 26 February 2014 on the harmonisation of the laws of the Member States relating to equipment and protective systems intended for use in potentially explosive atmospheres (recast) (Text with EEA relevance) - Official Journal of the European Union L 96 from 29/03/2014.

Areas classified into zones (0, 1, 2 for gas-vapor-mist and 20, 21, 22 for dust) must be protected from effective sources of ignition.[1] Equipment and protective systems intended to be used in zoned areas must meet the requirements of the directive. Zone 0 and 20 require Category 1 marked equipment, zone 1 and 21 require Category 2 marked equipment and zone 2 and 22 require Category 3 marked equipment. Zone 0 and 20 are the zones with the highest risk of an explosive atmosphere being present.

Equipment in use before July 2003 is allowed to be used indefinitely provided a risk assessment shows it is safe to do so. The aim of directive 94/9/EC is to allow the free trade of 'ATEX' equipment and protective systems within the EU by removing the need for separate testing and documentation for each member state.

The regulations apply to all equipment intended for use in explosive atmospheres, whether electrical or mechanical, including protective systems. There are two categories of equipment 'l' for mining and 'll' for surface industries.

The directive covers a large range of equipment, potentially including equipment used on fixed offshore platforms, in petrochemical plants, mines, flour mills and other areas where a potentially explosive atmosphere may be present. Several of Brady's lockout devices and padlocks are ATEX certified. These are highlighted in the brochure.

Safety software & services

Visualise and manage your safety procedures

One of the biggest challenges in maintaining a safe facility is information management. There are Lockout/Tagout procedures, confined space permits, maintenance schedules and other important documents. They all need to be regularly updated and reviewed. For safety and productivity in manufacturing and services workplaces, Brady Safety Services is a resource like no other. We work together with you to develop custom, comprehensive solutions to elevate your visual workplace – for today and for the years ahead.

Visual procedures assistance

Our degreed engagement specialists work with you to determine the scope of the work. They complete an in-depth survey and provide product & procedure recommendations with facility photos to align with regulatory and visual workplace requirements

Procedure writing services

Writing procedures can be time consuming and cumbersome, especially with limited internal resources. This is when Brady's expert team of field engineers can help. Our procedure writing services go beyond helping comply with regulatory requirements.

- · Professional evaluation of your needs and equipment requirements
- Creation of visually instructive procedures specific to your machinery, facility and employee safety requirements.
- Collaboration with your team during the process, helping you understand how to successfully maintain the programme in-house.

New procedures can be inserted into the LINK360[™] software to be evaluated and validated by safety professionals in your company before they become official.

Discover the LINK360[™] software solution advantage

Link360[™] Software is the first software to give you a complete view of the activities associated with creating, reviewing and updating visual information. This software provides an easy way to keep your safety procedures accurate, compliant and sustainable – both in your facility and across multiple locations.

Discover the LINK360[™] software modules

Pre-defined templates and the ability to easily add users from any site in your company, create a comprehensive yet easy to use solution to manage your Lockout/Tagout, Reliability and Confined Space activities.







The lockout/tagout Module focuses on creating and maintaining a safe working environment with tools to help lock out hazardous energy sources. By accessing this module users can:

- · Manage lockout/tagout programmes to perform maintenance on machinery.
- · Create visually instructive safety procedures, tags, and energy source labels for printing.
- · Meet regulatory requirements and industry standards on lockout of hazardous energy sources.
- Free mobile app for iOS or Android, mobile phones and tablets.





Watch the LINK360 introduction on Brady's YouTube[™] channel



Safety software & services



The Reliability Module provides tools to streamline regular equipment checks. By accessing this module users can:

- Manage the creation of visually instructive maintenance procedures that assist operators, engineers, and technicians in maintaining machine equipment performance levels.
- · Control access to who may view, edit, and create templates and procedures.
- Free mobile app for iOS or Android, mobile phones and tablets.



The Confined Spaces Module allows users to compile assessments, create permits, and track history for confined space permitting.

- Identify confined space hazards and classify a space as a 'permit required' confined space.
- Entrants are able to fill out permission requests online for approval.
- Meet regulatory requirements and industry standards on lockout of hazardous energy sources.
- Permission history is logged for future audits and reporting.



Download now! Download the iOS app or Android



LINK360 cloud-based answers the most pressing visual information needs. Faced with the task of handling visual information across multiple locations, companies need a way to take the management of equipment visuals to the next level by closing the loop on scalability and sustainability.

Discover the LINK360 benefits

Achieve compliance and productivity goals

- Quickly and easily correct inaccuracies, while maintaining a safe working environment for employees and an optimal level of equipment protection.
- Eliminate confusing visuals, comprehension, and language translation issues by creating clear, concise, and easy-to-follow signage in minutes.

Maintain consistency and scalability

- Grant permissions and rights for viewing, editing and creating templates and procedures for standardised use across all locations.
- Stop the use of varying formats, symbols and languages for equipment visuals across the organisation for clear communication.

Sustain and improve performance levels

- As changes occur with the equipment, keep visuals up-to-date through the use of audit alerts, notifications, and reports.
- Monitor, measure, and improve effectiveness of procedures with ease.

Secure access to your company's data

- Secured Socket Layer (SSL) encryption is in place for data transmission.
- Set user defined permissions that restrict or allow access to sites, areas, and equipment.





Visit www.bradyeurope.com/LOTOservices today to watch the video or to request a demo



Effective control of hazardous energy



Effective control of hazardous energy

To ensure de-energisation and isolation of all potentially hazardous energies that supply production or facility operating equipment, so that the equipment can be safely serviced or maintained.

Energy isolating device – a mechanical device that, when utilised or activated, physically prevents the transmission or release of energy, including

- a manually operated electrical circuit breaker
- a disconnect switch
- a gate / ball / plug / butterfly shut-off valve











Hazardous energies where LO/TO is the ideal means of control:

- Electrical
- Mechanical
- Pneumatic
- Hydraulic
- Liquid & gaseous chemicals
- Thermal
- Hot surfaces & substances
- Gravitational
- Overhead objects or equipment that may fall & crush
- · Other stored energy
- · Flywheel stopped mid-motion, residual electrical that needs to be bled

Remember that production, plant or facility equipment commonly have **more than 2 types of energy present.**



Padlocks

Brady's high quality padlocks are ideally suited for lockout tagout applications.

- 16 Find the best padlock for your needs
- 18 Brady SafeKey Lockout Padlocks
- 20 Padlock comparison
- 22 SafeKey Nylon Padlocks
- 24 Traditional Nylon Padlocks
- 25 SafeKey Nylon Compact Padlocks
- 26 Traditional Nylon Compact Padlocks
- 27 Traditional Nylon Compact Cable Padlocks
- 28 Safety Security Padlocks
- 28 Brass Padlocks
- 29 SafeKey Aluminium Padlocks
- 30 Traditional Full Aluminium Padlocks
- 31 Traditional Aluminium Compact Padlocks
- 32 Laminated Steel Padlocks
- 32 Ultimate Security Padlocks
- 33 Fully Insulated Padlocks
- 33 Brass Padlocks with stainless steel shackle
- 33 Brass Padlocks with hardened steel shackle
- 33 Combination padlock
- 34 Labels and tags for padlocks
- 35 Padlock lubricant
- 35 Cable & chain

LOCK

Find the best padlock for your needs

With so many options available, choosing the right padlock for your job can be confusing. Let us help you get the padlock that fits your needs.

Body material options



Non-conductive Ideal for electrical applications and enclosures

Easy to carry Lightweight with ribbed design for easy gripping

Key retaining security* Key releases only on lock closure

Most common Preferred for most indoor lockout applications

*Not all nylon padlocks have a key retaining feature

Body size options



Compact Material availability Nylon, aluminium Ideal usage Everyday applications, small spaces and circuit breakers

Shackle material options



Steel shackle Vertical Clearance Options 20, 38, 50, 76 mm Body Material Availability Nylon, aluminium, steel Ideal Usage Most common with extra durability for tough environments

Long-lasting Anodised, corrosion-resistant finish provides extended life

Increased security Durable construction for better tamper resistance

Corrosion resistant Resilient against harsh environments, such as food, oil and chemical

> Versatile usage Great for indoor and outdoor use



Heavy-duty Laminated steel body withstands severe physical abuse

Maximum corrosion protection Individual coated steel plates protects against extreme corrosion

Key retaining security Key releases only on lock closure

Highest durability High performance in extreme outdoor and harsh environments



Standard Material availability

Nylon, aluminium, steel Ideal usage Fits wide variety of devices - electrical, valve and cable



Vertical Clearance Options 25, 38 mm Body Material Availability Nylon only Ideal Usage Non-conductive for working on electrical circuits/panels




Long body Material availability Nylon only Ideal usage Displaying additional information and languages on body label



Cable shackle Vertical Clearance Options 106.68 & 203.20 mm Body Material Availability Nylon only Ideal Usage Versatile, multi-purpose solution, angle and twist to fit tight spaces

Body colour options



Find the best padlock for your needs

Shackle s	Shackle size options											
Shackle size	20 mm	25 mm	38 mm	40 mm	50 mm	75 mm	106.68 mm	203.20 mm				
Shackle material	Steel only	Nylon, aluminium, steel	Nylon, aluminium, steel	Aluminium	Aluminium, steel	Steel only	Cable only	Cable only				
Body size	Standard only	Compact only	Standard, Compact, Long	Standard, Compact	Standard, Compact	Standard, Compact	Compact only	Compact only				
Body material	Steel only	Nylon, aluminium	Nylon, aluminium	Aluminium only	Steel only	Nylon, aluminium, steel	Nylon only	Nylon only				

Padlock types



SafeKey Lockout Padlocks

Advanced Key Security

Patent-pending locking mechanism includes six precision steel tumbler blades

More Unique Key Possibilities

Ideal for large organisations using hundreds to thousands of locks

Easy Operation

Extra smooth key insertion and removal - even when wearing gloves!

Long-lasting Linear, low-friction lock mechanism helps maintain key integrity



Traditional Padlocks

Classic Padlock Design Traditional jagged key design and pin tumbler lock mechanism

Fewer Key Combinations

Ideal for small work groups and facilities with fewer energy isolation points Multi-purpose Solution

Flexible cable locks available for tight spaces and simultaneous lockout points

More Material Options

Available in non-conductive nylon, aluminum and laminated steel lock bodies

Keying options

Standard options



Keyed Different (KD) – Each lock is opened by its own unique key. Perfect for simple lockout applications and a manageable number of energy isolation points.

Keyed Alike (KA) – Each lock in the group can be opened with the same key. Easy to find the right key, reduces number of keys needed to carry. Ideal for individuals or trades responsible for multiple machines or isolation points.

Custom options



Master Keyed (MK) – Each grouping of locks (whether keyed alike or different) can be opened with a master key. Useful for larger, complex systems when supervisory access may be required

Grand Master Keyed (GMK) – The grand master key can open all locks grouped into two or more master keyed systems. Useful for larger, complex systems where supervisory or managerial access to all locks in the facility is needed.

Laser engraving - Customise your padlocks



If the locks in your safety system are assigned to a single worker, you might want to imprint that person's name onto the lock. This way, the locks will not get mixed up between workers and a clear distinction can be made. You can also write the function of certain locks onto the body or number them if necessary. We offer to do every kind of engraving on the locks for you so that you receive them just the way you want them to be. If you need more information, just ask us about the different possibilities.

Made like no other

In the last 50 years we've seen a manufacturing technology boom matched only by the industrial revolution. In fact, industrial maintenance employment has grown by more than 20% in the last decade.* With these advances, lockout needs have grown. Choose SafeKey Lockout Padlocks, exclusively from Brady, to lock in to ultimate key precision and advanced key security for years to come.

With this innovatively designed padlock you get up to **700% more unique key possibilities than a standard safety padlock**, without sacrificing a secure lockout. It's all in the forward-thinking design of the locking mechanism and unique key blade that gives you more precision and control in your lockout programme. With that level of precision, you're covered from your simple to highly complex lockout needs. You also get:

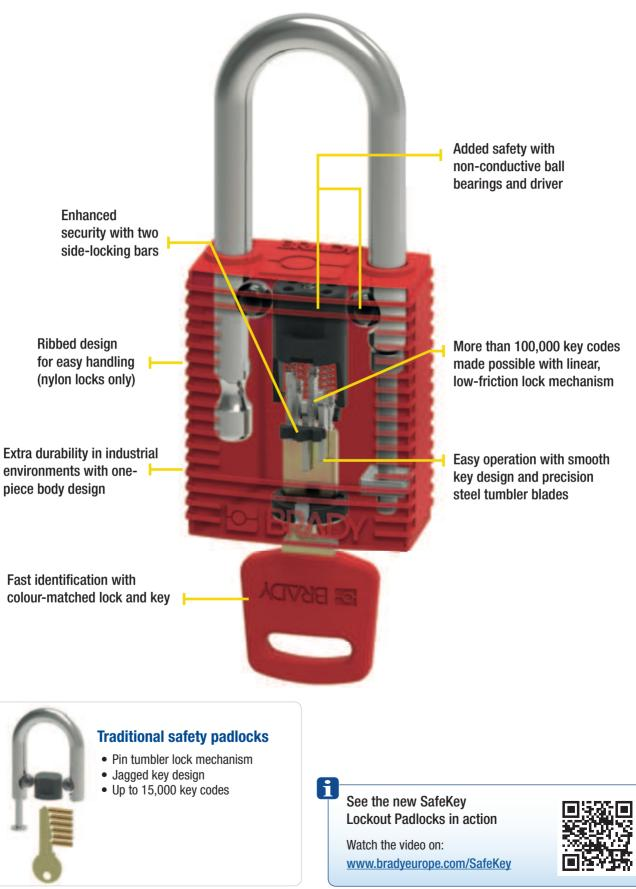
- easy operation with extra smooth key insertion and removal even when wearing gloves!
- · fast identification with the colour-matched key and lock body
- · years of use with the low-friction locking mechanism that helps maintain key integrity
- · excellent durability in every industrial environment



*U.S. Bureau of Labor Statistics. (2019, January 22). Occupational Employment Statistics. https://www.bls.gov/oes/tables.htm

See the difference in the details

Product innovations are only as good as the benefits they provide. See the difference you get with the patent-pending SafeKey Lockout Padlocks:



Padlock comparison



	Nylon Compact - aluminium shackle	Compact - plastic shackle	Traditional Nylon Compact - Cable	Traditional Nylon - steel shackle	SafeKey Nylon - steel shackle	Traditional Full Nylon	SafeKey Nylon - plastic shackle	
Key mechanisme								
	Pin Tumbler	Linear Blade	Pin Tumbler	Pin Tumbler	Linear Blade	Pin Tumbler	Linear Blade	
Shackle								
Stainless steel					38/76			
Hardened steel				38 (75*)				
Nylon (polymer plastic)		25				38	38	
Aluminium	25/38/50/75			38*/75*				
Brass								
Nylon encased steel								
PVC encased steel cable			200/400					
Diameter	4.70	4.30	4.70	6.50	6.40	6.50	6.40	
Colours								
Red	•	•	•	•	•	•	•	
Yellow	•	•	•	•	•	•	•	
Black	•	•	•	•	•	•	•	
Blue	•	•	•	•	•	•	•	
Green	•	•	•	•	•	•	•	
Orange	•	•	•	•	•	•	•	
Grey (silver)	•	•	•	•		•		
White	•	•	•	•	•	•	•	
Brown	•	•	•	•	•	•	•	
Purple	•	•	•	•	•	•	•	
Key possibilities								
KD	•	•	•	•	•	•	•	
КА	•	•	•	•	•	•	•	
MK	•	•	•	•	•	•	•	
GMK	•	•	•	•	•	•	•	
Key chart	•	•	•	•	•	•	•	
# keys for KD	1	1	1	1	1	1	1	
# keys for KA/MK/GMK	2	1	2	2	1	2	1	
Key-retaining	•		•	•	•	•	•	
# of pins/blades	5	6	5	6	6	6		
Engraving								
Front	•	•	•	•	•	•	•	
Back	•	•	•	•	•	•	•	
Side	•	•	•		•		•	
Bottom								
Кеу	•	•	•	•	•	•	•	
Labels supplied	EN/FR	EN/FR/ES	EN/FR	EN/FR	EN/FR/ES	EN/FR	EN/FR/ES	
Can be combined with								
Traditional Nylon Compact	•		•	•		•		
SafeKey Nylon Compact		•			•		•	
Traditional Nylon Compact - Cable	•		•	•		•		
Traditional Nylon	•		•			•		
SafeKey Nylon		•			•		•	
Traditional Full Nylon	•		•	•				
SafeKey Nylon		•			•		•	
Traditional Nylon - Long Body	•		•	•		•		
Traditional Aluminium Compact	•		•	•		•		
Traditional Full Aluminium	•		•	•		•		
SafeKey Aluminium		•			•		•	

*Only on request **Non key retaining on request

Padlock comparison

Trac Lon	ditional Co	nal Aluminium ompact Tradi nium shackle Alu	tional Full SafeKey , minium steel	Aluminium - shackle Safet	y Security S	Steel Brass	5
Pin	Tumbler Pin	Tumbler Pin	Tumbler Line;	ar Blade Pin	Tumbler Pin	Tumbler Pin Tumb	bler
	38*				20/38	3/51 (75*)	
		40/50/75 25	/40/75 3	8/76		21	
6	6.50	4.70	6.50 6		38/75 6.50	7.00 6.50	
(•	•	•	•	•	• •	
	•	•	•	•	•	• •	
	•	•	•	•	•	• •	
	•	•	•	•	•	• •	
	•	•	•	•	•	•	
	•*	•	•	•	•	•	
	•*	•*	•	•	•*	•	
	•*	•*	•	•	•*	•	
	•	•	•	•	•	• •	_
	•	•	•	•	•	• •	
	•	•	•	•	•	•	
	•	•	•	•	•	•	_
	1 2	1 2	2 2	1	1	1 2 2 2	
	•	•	•*	•	•**	• •*	
	6	5	6	6	6	5 4	
	•	•	•	•	•		
	•	•	•	•	•		
	•	•	•	•	•		_
	•	•	•	•	•	• •	
EN/FI	R, EN/ES			EN/I	FR, EN/ES		
	•	•	•				
				•			
	•	•	•				
				•			
	•	•	•				
		•	•	•			
	•		•				
	•	•					
				•			

SafeKey Nylon Padlocks



SafeKey Nylon Padlocks with steel shackle

- · Lightweight non-sparking nylon body with a durable steel shackle
- Non-conductive locking mechanism
- Ribbed design for safe handling
- Ideal for general lockout applications
- Key-retaining lock feature

1 key supplied for each padlock. Custom keying options available. Supplied with padlock labels in English, French and Spanish. Engraving on front, back, left side, right side and key.



Consult the technical datasheet LOTO-101 on bradyeurope.com/tds



Order Reference	Colour	Shackle Height (mm)	Shackle Diameter (mm)	Shackle Clearance (mm)	Shackle Width (mm)	Depth (mm)	Height (mm)	Width (mm)	Quantity
Shackle Height 3	38 mm / KA -	Keyed Alike / pa	ick of 3						
150294	 Black 	38.00	6.40	20.00	33.00	19.00	84.00	38.00	3
150317	 Blue 	38.00	6.40	20.00	33.00	19.00	84.00	38.00	3
150228	Brown	38.00	6.40	20.00	33.00	19.00	84.00	38.00	3
150341	Green	38.00	6.40	20.00	33.00	19.00	84.00	38.00	3
150364	🔴 Orange	38.00	6.40	20.00	33.00	19.00	84.00	38.00	3
150229	 Purple 	38.00	6.40	20.00	33.00	19.00	84.00	38.00	3
150271	Red	38.00	6.40	20.00	33.00	19.00	84.00	38.00	3
150340	○ White	38.00	6.40	20.00	33.00	19.00	84.00	38.00	3
150246	Yellow	38.00	6.40	20.00	33.00	19.00	84.00	38.00	3
Shackle Height 3	38 mm / KD -	Keyed Different	ly / pack of 1						
150234	Black	38.00	6.40	20.00	33.00	19.00	84.00	38.00	1
150251	 Blue 	38.00	6.40	20.00	33.00	19.00	84.00	38.00	1
150275	Brown	38.00	6.40	20.00	33.00	19.00	84.00	38.00	1
150368	Green	38.00	6.40	20.00	33.00	19.00	84.00	38.00	1
150320	🔴 Orange	38.00	6.40	20.00	33.00	19.00	84.00	38.00	1
150250	 Purple 	38.00	6.40	20.00	33.00	19.00	84.00	38.00	1
150321	Red	38.00	6.40	20.00	33.00	19.00	84.00	38.00	1
150367	 White 	38.00	6.40	20.00	33.00	19.00	84.00	38.00	1
150343	 Yellow 	38.00	6.40	20.00	33.00	19.00	84.00	38.00	1
Shackle Height 3	38 mm / KD -	Keyed Different	ly / pack of 6						
150224	 Black 	38.00	6.40	20.00	33.00	19.00	84.00	38.00	6
150316	 Blue 	38.00	6.40	20.00	33.00	19.00	84.00	38.00	6
150269	Brown	38.00	6.40	20.00	33.00	19.00	84.00	38.00	6
150337	 Green 	38.00	6.40	20.00	33.00	19.00	84.00	38.00	6
150336	🔴 Orange	38.00	6.40	20.00	33.00	19.00	84.00	38.00	6
150362	 Purple 	38.00	6.40	20.00	33.00	19.00	84.00	38.00	6
150270	Red	38.00	6.40	20.00	33.00	19.00	84.00	38.00	6
150292	 White 	38.00	6.40	20.00	33.00	19.00	84.00	38.00	6
150225	Yellow	38.00	6.40	20.00	33.00	19.00	84.00	38.00	6
Shackle Height 7	76 mm / KD -	Keyed Different	ly / pack of 1						
150274	Black	76.00	6.40	20.00	33.00	19.00	122.00	38.00	1
150249	 Blue 	76.00	6.40	20.00	33.00	19.00	122.00	38.00	1
150247	Brown	76.00	6.40	20.00	33.00	19.00	122.00	38.00	1
150319	Green	76.00	6.40	20.00	33.00	19.00	122.00	38.00	1
150248	🔴 Orange	76.00	6.40	20.00	33.00	19.00	122.00	38.00	1
150233	 Purple 	76.00	6.40	20.00	33.00	19.00	122.00	38.00	1
150357	Red	76.00	6.40	20.00	33.00	19.00	122.00	38.00	1
150295	 White 	76.00	6.40	20.00	33.00	19.00	122.00	38.00	1
150296	Yellow	76.00	6.40	20.00	33.00	19.00	122.00	38.00	1



SafeKey Nylon Padlocks

SafeKey Nylon Padlocks with plastic shackle

• Lightweight non-sparking nylon body with polymer plastic shackle that's non-conductive and non-sparking

 \bigcirc

 \bigcap

- Non-conductive locking mechanism
- Ribbed design for safe handling
- Ideal for electrical applications or general lockout applications
- Key-retaining lock feature

1 key supplied for each padlock. Custom keying options available. Supplied with padlock labels in English, French and Spanish. Engraving on front, back, left side, right side and key.



 \bigcirc



							,		
Order Reference	Colour	Shackle Height (mm)	Shackle Diameter (mm)	Shackle Clearance (mm)	Shackle Width (mm)	Depth (mm)	Height (mm)	Width (mm)	Quantity
Shackle Height	38 mm / KA - M	Keyed Alike / pa	ick of 3						
150315	 Black 	38.00	6.40	20.00	33.00	19.00	84.00	38.00	3
150268	 Blue 	38.00	6.40	20.00	33.00	19.00	84.00	38.00	3
150314	Brown	38.00	6.40	20.00	33.00	19.00	84.00	38.00	3
150223	 Green 	38.00	6.40	20.00	33.00	19.00	84.00	38.00	3
150222	🛑 Orange	38.00	6.40	20.00	33.00	19.00	84.00	38.00	3
150353	 Purple 	38.00	6.40	20.00	33.00	19.00	84.00	38.00	3
150291	Red	38.00	6.40	20.00	33.00	19.00	84.00	38.00	3
150267	 White 	38.00	6.40	20.00	33.00	19.00	84.00	38.00	3
150290	 Yellow 	38.00	6.40	20.00	33.00	19.00	84.00	38.00	3
Shackle Height	38 mm / KD - H	Keyed Different	ly / pack of 1						
150231	 Black 	38.00	6.40	20.00	33.00	19.00	84.00	38.00	1
150366	 Blue 	38.00	6.40	20.00	33.00	19.00	84.00	38.00	1
150318	 Brown 	38.00	6.40	20.00	33.00	19.00	84.00	38.00	1
150273	 Green 	38.00	6.40	20.00	33.00	19.00	84.00	38.00	1
150230	🔴 Orange	38.00	6.40	20.00	33.00	19.00	84.00	38.00	1
150272	 Purple 	38.00	6.40	20.00	33.00	19.00	84.00	38.00	1
150342	Red	38.00	6.40	20.00	33.00	19.00	84.00	38.00	1
150365	 White 	38.00	6.40	20.00	33.00	19.00	84.00	38.00	1
150232	 Yellow 	38.00	6.40	20.00	33.00	19.00	84.00	38.00	1
Shackle Height	38 mm / KD - H	Keyed Different	ly / pack of 6						
150351	 Black 	38.00	6.40	20.00	33.00	19.00	84.00	38.00	6
150221	 Blue 	38.00	6.40	20.00	33.00	19.00	84.00	38.00	6
150309	Brown	38.00	6.40	20.00	33.00	19.00	84.00	38.00	6
150334	 Green 	38.00	6.40	20.00	33.00	19.00	84.00	38.00	6
150310	🔴 Orange	38.00	6.40	20.00	33.00	19.00	84.00	38.00	6
150350	 Purple 	38.00	6.40	20.00	33.00	19.00	84.00	38.00	6
150311	🔴 Red	38.00	6.40	20.00	33.00	19.00	84.00	38.00	6
150308	 White 	38.00	6.40	20.00	33.00	19.00	84.00	38.00	6
150265	Yellow	38.00	6.40	20.00	33.00	19.00	84.00	38.00	6

 \bigcap

 \bigcap

 $\left|\right|$

Traditional Nylon Padlocks



Traditional Nylon Padlocks

With a variety of different shackle sizes, materials and colours!

- Comes standard with hardened steel shackle for enhanced security or with nylon shackle to cut off the electrical current from the shackle to the key
- Aluminium shackle available on request for a significant reduction in weight
- Available in 10 different colours
- Key retaining system (Key won't release until padlock shackle is correctly closed)
 Optional laser engraving*

Locks are supplied keyed different. 1 key supplied with each padlock.

Custom keying options available.

Supplied with padlock labels in English/French for Standard & Nylon and English/French and English/Spanish for Long Body.

Traditional Nylon Padlocks with hardened steel shackle

	Consult the te datasheet LOT bradyeurope.c	0-8 on								
0	Order Reference	Colour	Shackle Height (mm)	Shackle Diameter (mm)	Shackle Clearance (mm)	Shackle Width (mm)	Depth (mm)	Height (mm)	Width (mm)	Quantity
	051353	 Black 	38.00	6.50	20.00	33.00	19.50	86.50	38.50	6
	051344	 Blue 	38.00	6.50	20.00	33.00	19.50	86.50	38.50	6
<u> </u>	813636	 Brown 	38.00	6.50	20.00	33.00	19.50	86.50	38.50	6
General	051345	Green	38.00	6.50	20.00	33.00	19.50	86.50	38.50	6
LOCKED	814113	 Grey 	38.00	6.50	20.00	33.00	19.50	86.50	38.50	6
OUT	051347	😑 Orange	38.00	6.50	20.00	33.00	19.50	86.50	38.50	6
	813637	 Purple 	38.00	6.50	20.00	33.00	19.50	86.50	38.50	6
	051339	Red	38.00	6.50	20.00	33.00	19.50	86.50	38.50	6
	813638	 White 	38.00	6.50	20.00	33.00	19.50	86.50	38.50	6
	051346	Yellow	38.00	6.50	20.00	33.00	19.50	86.50	38.50	6

*Optional Engraving on Front & Back

Traditional Nylon Padlocks with nylon shackle

	Consult the te datasheet LOT bradyeurope.c	0-6 on								
0	Order Reference	Colour	Shackle Height (mm)	Shackle Diameter (mm)	Shackle Clearance (mm)	Shackle Width (mm)	Depth (mm)	Height (mm)	Width (mm)	Quantity
	813595	 Black 	38.00	6.50	20.00	33.00	19.50	86.50	38.00	6
	813593	 Blue 	38.00	6.50	20.00	33.00	19.50	86.50	38.00	6
	813639	 Brown 	38.00	6.50	20.00	33.00	19.50	86.50	38.00	6
	813597	Green	38.00	6.50	20.00	33.00	19.50	86.50	38.00	6
LOCKED	814154	 Grey 	38.00	6.50	20.00	33.00	19.50	86.50	38.00	6
	813598	🔴 Orange	38.00	6.50	20.00	33.00	19.50	86.50	38.00	6
	813640	 Purple 	38.00	6.50	20.00	33.00	19.50	86.50	38.00	6
	813594**	Red	38.00	6.50	20.00	33.00	19.50	86.50	38.00	6
	813641	 White 	38.00	6.50	20.00	33.00	19.50	86.50	38.00	6
	813596	 Yellow 	38.00	6.50	20.00	33.00	19.50	86.50	38.00	6

*Optional Engraving on Front & Back

**These products meet the ATEX Equipment Directive.

Traditional Nylon Long Body Padlocks with hardened steel shackle

Order Reference	Colour	Shackle Height (mm)	Shackle Diameter (mm)	Shackle Clearance (mm)	Shackle Width (mm)	Depth (mm)	Height (mm)	Width (mm)	Quantity
834463	 Black 	38.00	6.50	20.00	33.00	19.50	122.00	38.00	6
834462	 Blue 	38.00	6.50	20.00	33.00	19.50	122.00	38.00	6
834466	Green	38.00	6.50	20.00	33.00	19.50	122.00	38.00	6
834467	Orange	38.00	6.50	20.00	33.00	19.50	122.00	38.00	6
834464	Red	38.00	6.50	20.00	33.00	19.50	122.00	38.00	6
834465	Yellow	38.00	6.50	20.00	33.00	19.50	122.00	38.00	6

Long Body version: Purple, Brown, Grey and White colours available upon request for large volumes. *Optional Engraving on Front, Back & Sides

SafeKey Nylon Compact Padlocks

SafeKey Nylon Compact Padlocks

- · Extremely compact and lightweight design
- · Non-conductive and non-sparking nylon body and polymer shackle
- Non-conductive locking mechanism
- Ideal for electrical applications and small spaces
- Ribbed design for safe handling

ĭ

• For electrical contractors, maintenance and electricians

1 key supplied for each padlock. Custom keying options available. Supplied with padlock labels in English, French and Spanish. Engraving on front, back, left side, right side and key. Consult the technical datasheet LOTO-100 on bradyeurope.com/tds

A DANGER

LOCKED


The compact safety padlock is perfect for small space applications and where lightweight and easy to carry locks are needed. For even more durable applications, please refer to Brady's range of padlocks with 6.50 mm diam shackles for more durability.

B

Order Shackle Shackle Shackle Depth Height Width Reference Colour Height (mm) Diameter (mm) Clearance (mm) Width (mm) (mm) (mm)	Quantity
Shackle Height 25 mm / KA - Keyed Alike / pack of 3	
150193 ● Black 25.00 4.30 18.00 26.00 19.00 67.00 33.00 3	3
150192 • Blue 25.00 4.30 18.00 26.00 19.00 67.00 33.00	3
150196 ● Brown 25.00 4.30 18.00 26.00 19.00 67.00 33.00 3	3
150191 • Green 25.00 4.30 18.00 26.00 19.00 67.00 33.00	3
150194 🕒 Orange 25.00 4.30 18.00 26.00 19.00 67.00 33.00	3
150195 ● Purple 25.00 4.30 18.00 26.00 19.00 67.00 33.00 3	3
150189 • Red 25.00 4.30 18.00 26.00 19.00 67.00 33.00	3
150197 O White 25.00 4.30 18.00 26.00 19.00 67.00 33.00	3
150190 - Yellow 25.00 4.30 18.00 26.00 19.00 67.00 33.00	3
Shackle Height 25 mm / KD - Keyed Differently / pack of 1	
150184 • Black 25.00 4.30 18.00 26.00 19.00 67.00 33.00	1
150183 • Blue 25.00 4.30 18.00 26.00 19.00 67.00 33.00	1
150187 • Brown 25.00 4.30 18.00 26.00 19.00 67.00 33.00	1
150182 • Green 25.00 4.30 18.00 26.00 19.00 67.00 33.00	1
150185 • Orange 25.00 4.30 18.00 26.00 19.00 67.00 33.00	1
150186 • Purple 25.00 4.30 18.00 26.00 19.00 67.00 33.00	1
150180 • Red 25.00 4.30 18.00 26.00 19.00 67.00 33.00	1
150188 O White 25.00 4.30 18.00 26.00 19.00 67.00 33.00	1
150181 • Yellow 25.00 4.30 18.00 26.00 19.00 67.00 33.00	1
Shackle Height 25 mm / KD - Keyed Differently / pack of 6	
150211 • Black 25.00 4.30 18.00 26.00 19.00 67.00 33.00 (6
150210 • Blue 25.00 4.30 18.00 26.00 19.00 67.00 33.00 (6
150214 Brown 25.00 4.30 18.00 26.00 19.00 67.00 33.00	6
150209 • Green 25.00 4.30 18.00 26.00 19.00 67.00 33.00 (6
150212 • Orange 25.00 4.30 18.00 26.00 19.00 67.00 33.00	6
150213 • Purple 25.00 4.30 18.00 26.00 19.00 67.00 33.00	6
150207 • Red 25.00 4.30 18.00 26.00 19.00 67.00 33.00	6
150215 O White 25.00 4.30 18.00 26.00 19.00 67.00 33.00 (6
150208 - Yellow 25.00 4.30 18.00 26.00 19.00 67.00 33.00 (6



Traditional Nylon Compact Padlocks



Traditional Nylon Compact Padlocks

Compact & Lightweight padlocks - easy to use for effective energy control!

- Non-conductive nylon body and aluminium shackle
- · Minimum weight for padlock is only 40 g
- · Key retaining system
- Maximum Operation Temperature 120 °C
- · Colour coding allows for easy identification of Lockout teams during maintenance programmes
- · Small shackle diameter ideal for lockout ready equipment with 5 mm holes
- Optional Laser Engraving on Front, Back & Sides

Locks are supplied keyed different. 1 key supplied with each padlock. Custom keying options available. Supplied with Padlock labels in English/French.

The compact safety padlock is perfect for small space applications and where lightweight and easy to carry locks are needed. For even more durable applications, please refer to Brady's range of padlocks with 6.50 mm diam shackles for more durability.

~

	Consult the technic datasheet LOTO-9 bradyeurope.com/	on								
	Order Reference	Colour	Shackle Height (mm)	Shackle Diameter (mm)	Shackle Clearance (mm)	Shackle Width (mm)	Depth (mm)	Height (mm)	Width (mm)	Quantity
	Shackle Heig		noight (inin)	Diameter (mm)		width (initi)	(1111)	()	()	quantity
	814115	Black	25.00	4.70	17.00	26.00	16.00	64.00	32.00	6
	814114	 Blue 	25.00	4.70	17.00	26.00	16.00	64.00	32.00	6
	814120	Brown	25.00	4.70	17.00	26.00	16.00	64.00	32.00	6
	814118	Green	25.00	4.70	17.00	26.00	16.00	64.00	32.00	6
LOCHED	814123	Grey	25.00	4.70	17.00	26.00	16.00	64.00	32.00	6
	814119	Orange	25.00	4.70	17.00	26.00	16.00	64.00	32.00	6
	814121	Purple	25.00	4.70	17.00	26.00	16.00	64.00	32.00	6
	814116*	Red	25.00	4.70	17.00	26.00	16.00	64.00	32.00	6
	814122	○ White	25.00	4.70	17.00	26.00	16.00	64.00	32.00	6
	814117	 Yellow 	25.00	4.70	17.00	26.00	16.00	64.00	32.00	6
	Shackle Heig	ht 38 mm								
	814125	 Black 	38.00	4.70	17.00	26.00	16.00	77.00	32.00	6
	814124	 Blue 	38.00	4.70	17.00	26.00	16.00	77.00	32.00	6
	814130	Brown	38.00	4.70	17.00	26.00	16.00	77.00	32.00	6
	814128	Green	38.00	4.70	17.00	26.00	16.00	77.00	32.00	6
	814133	Grey	38.00	4.70	17.00	26.00	16.00	77.00	32.00	6
	814129	🔴 Orange	38.00	4.70	17.00	26.00	16.00	77.00	32.00	6
LOCKED	814131	 Purple 	38.00	4.70	17.00	26.00	16.00	77.00	32.00	6
and and	814126*	Red	38.00	4.70	17.00	26.00	16.00	77.00	32.00	6
	814132	○ White	38.00	4.70	17.00	26.00	16.00	77.00	32.00	6
	814127	Yellow	38.00	4.70	17.00	26.00	16.00	77.00	32.00	6
12.250	Shackle Heig	ht 50 mm								
0	814135	Black	50.00	4.70	17.00	26.00	16.00	99.00	32.00	6
	814134	 Blue 	50.00	4.70	17.00	26.00	16.00	99.00	32.00	6
	814140	Brown	50.00	4.70	17.00	26.00	16.00	99.00	32.00	6
	814138	Green	50.00	4.70	17.00	26.00	16.00	99.00	32.00	6
	814143	Grey	50.00	4.70	17.00	26.00	16.00	99.00	32.00	6
	814139	le Orange	50.00	4.70	17.00	26.00	16.00	99.00	32.00	6
LOCKED	814141	 Purple 	50.00	4.70	17.00	26.00	16.00	99.00	32.00	6
OUT	814136*	Red	50.00	4.70	17.00	26.00	16.00	99.00	32.00	6
and the second	814142	 White 	50.00	4.70	17.00	26.00	16.00	99.00	32.00	6
	814137	 Yellow 	50.00	4.70	17.00	26.00	16.00	99.00	32.00	6
0	Shackle Heig									
	814145	Black	75.00	4.70	17.00	26.00	16.00	114.00	32.00	6
	814144	 Blue 	75.00	4.70	17.00	26.00	16.00	114.00	32.00	6
	814150	Brown	75.00	4.70	17.00	26.00	16.00	114.00	32.00	6
	814148	Green	75.00	4.70	17.00	26.00	16.00	114.00	32.00	6
	814153	Grey	75.00	4.70	17.00	26.00	16.00	114.00	32.00	6
	814149	 Orange 	75.00	4.70	17.00	26.00	16.00	114.00	32.00	6
	814151	Purple	75.00	4.70	17.00	26.00	16.00	114.00	32.00	6
-	814146*	Red	75.00	4.70	17.00	26.00	16.00	114.00	32.00	6
LOCKED	814152	O White	75.00	4.70	17.00	26.00	16.00	114.00	32.00	6
And and	814147	Yellow	75.00	4.70	17.00	26.00	16.00	114.00	32.00	6



Traditional Nylon Compact Cable Padlocks

Traditional Nylon Compact Cable Padlocks

Compact & Lightweight padlocks - easy to use for effective energy control!

- Non-conductive nylon body and PVC encased steel cable
- Minimum weight for padlock is only 40 g
- · Key retaining system

195991

White

203.20

4.70

- Maximum Operation Temperature 120 °C
- · Small cable diameter ideal for lockout ready equipment with 5 mm holes close to each other
- Optional Laser Engraving on Front, Back & Sides

 $\widehat{}$

Locks are supplied keyed different or keyed alike. 1 key supplied with each padlock. Custom keying options available. Supplied with Padlock labels in English/French.

C

Order Reference	Colour	Shackle Height (mm)	Shackle Diameter (mm)	Shackle Clearance (mm)	Shackle Width (mm)	Depth (mm)	Width (mm)	Quantity
Cable length 200								
KA - Keyed Alike		100.00	1.70	17.00		10.00		2
146128	Red	106.68	4.70	17.00	26.00	16.00	32.00	6
146129	 Yellow 	106.68	4.70	17.00	26.00	16.00	32.00	6
146130 146131	Blue	106.68	4.70	17.00 17.00	26.00	16.00	32.00 32.00	6 6
195946	 Green Black 	106.68 106.68	4.70 4.70	17.00	26.00 26.00	16.00 16.00	32.00	6
195940	 Black Brown 	106.68	4.70	17.00	26.00	16.00	32.00	6
195948	 Grey 	106.68	4.70	17.00	26.00	16.00	32.00	6
195949	 Orange 	106.68	4.70	17.00	26.00	16.00	32.00	6
195950	 Purple 	106.68	4.70	17.00	26.00	16.00	32.00	6
195951	 White 	106.68	4.70	17.00	26.00	16.00	32.00	6
KD - Keyed Diffe								
146120	Red	106.68	4.70	17.00	26.00	16.00	32.00	1
146121	 Yellow 	106.68	4.70	17.00	26.00	16.00	32.00	1
146122	 Blue 	106.68	4.70	17.00	26.00	16.00	32.00	1
146123	Green	106.68	4.70	17.00	26.00	16.00	32.00	1
195934	 Black 	106.68	4.70	17.00	26.00	16.00	32.00	1
195935	Brown	106.68	4.70	17.00	26.00	16.00	32.00	1
195936	Grey	106.68	4.70	17.00	26.00	16.00	32.00	1
195937	Orange	106.68	4.70	17.00	26.00	16.00	32.00	1
195938	Purple	106.68	4.70	17.00	26.00	16.00	32.00	1
195939	O White	106.68	4.70	17.00	26.00	16.00	32.00	1
195972	Red	106.68	4.70	17.00	26.00	16.00	32.00	6
195973	 Yellow 	106.68	4.70	17.00	26.00	16.00	32.00	6
195974	 Blue Groop 	106.68	4.70	17.00	26.00	16.00	32.00	6
195975 195980	 Green Black 	106.68 106.68	4.70	17.00 17.00	26.00	16.00	32.00 32.00	6 6
195980	 Black Brown 	106.68	4.70 4.70	17.00	26.00 26.00	16.00 16.00	32.00	6
195982	 Grey 	106.68	4.70	17.00	26.00	16.00	32.00	6
195983	 Orange 	106.68	4.70	17.00	26.00	16.00	32.00	6
195984	 Purple 	106.68	4.70	17.00	26.00	16.00	32.00	6
195985	 White 	106.68	4.70	17.00	26.00	16.00	32.00	6
Cable length 400		100100		11100	20100	10100	02.00	0
KA - Keyed Alike								
146132	Red	203.20	4.70	17.00	26.00	16.00	32.00	6
146133	Yellow	203.20	4.70	17.00	26.00	16.00	32.00	6
146134	 Blue 	203.20	4.70	17.00	26.00	16.00	32.00	6
146135	Green	203.20	4.70	17.00	26.00	16.00	32.00	6
195952	 Black 	203.20	4.70	17.00	26.00	16.00	32.00	6
195953	Brown	203.20	4.70	17.00	26.00	16.00	32.00	6
195954	Grey	203.20	4.70	17.00	26.00	16.00	32.00	6
195955	Orange	203.20	4.70	17.00	26.00	16.00	32.00	6
195956	Purple	203.20	4.70	17.00	26.00	16.00	32.00	6
195957	O White	203.20	4.70	17.00	26.00	16.00	32.00	6
KD - Keyed Diffe 146124		203.20	4.70	17.00	26.00	16.00	32.00	1
146125	Red	203.20	4.70	17.00	26.00	16.00	32.00	1
146126	 Pellow Blue 	203.20	4.70	17.00	26.00	16.00	32.00	1
146127	 Blue Green 	203.20	4.70	17.00	26.00	16.00	32.00	1
195940	 Black 	203.20	4.70	17.00	26.00	16.00	32.00	1
195941	 Brown 	203.20	4.70	17.00	26.00	16.00	32.00	1
195942	 Grey 	203.20	4.70	17.00	26.00	16.00	32.00	1
195943	Orange	203.20	4.70	17.00	26.00	16.00	32.00	1
195944	 Purple 	203.20	4.70	17.00	26.00	16.00	32.00	1
195945	 White 	203.20	4.70	17.00	26.00	16.00	32.00	1
195976	Red	203.20	4.70	17.00	26.00	16.00	32.00	6
195977	Yellow	203.20	4.70	17.00	26.00	16.00	32.00	6
195978	 Blue 	203.20	4.70	17.00	26.00	16.00	32.00	6
195979	Green	203.20	4.70	17.00	26.00	16.00	32.00	6
195986	Black	203.20	4.70	17.00	26.00	16.00	32.00	6
195987	Brown	203.20	4.70	17.00	26.00	16.00	32.00	6
195988	Grey	203.20	4.70	17.00	26.00	16.00	32.00	6
195989	🔴 Orange	203.20	4.70	17.00	26.00	16.00	32.00	6
195990	Purple	203.20	4.70	17.00	26.00	16.00	32.00	6



6

)

 \bigcap

26.00

16.00

32.00

6

17.00

Safety Security Padlocks & Brass Padlocks



Consult the technical datasheet LOTO-73 on bradyeurope.com/tds

Safety Security Padlocks

Nylon encased aluminium body with nylon encased steel shackle

- Solid aluminium core with steel shackle for best physical strength
- Body and shackle insulated against electric shock
- NANO PROTECT[™] shackle for superior corrosion resistance
- Intrinsically safe
- Automatic locking for user convenience
- Compact and lightweight
- High precision 6-pin cylinder for better tamper-resistance
- Long Body version available on request (bilingual labelling)
- Key retaining system (Key won't release until padlock shackle is correctly closed, non-key retaining available upon request)
- Optional Engraving on Front, Back & Sides

Locks are supplied keyed different. 1 key supplied with each padlock. Custom keying options available. Supplied with Padlock labels in English/French/Spanish.



							Ļ		
Order Reference	Colour	Shackle Height (mm)	Shackle Diameter (mm)	Shackle Clearance (mm)	Shackle Width (mm)	Depth (mm)	Height (mm)	Width (mm)	Quantity
Shackle He	ight 38 mm								
834469	Black	38.00	6.50	20.00	33.00	20.00	90.00	40.00	6
834468	 Blue 	38.00	6.50	20.00	33.00	20.00	90.00	40.00	6
834472	Green	38.00	6.50	20.00	33.00	20.00	90.00	40.00	6
834473	🔴 Orange	38.00	6.50	20.00	33.00	20.00	90.00	40.00	6
834470	Red	38.00	6.50	20.00	33.00	20.00	90.00	40.00	6
834471	Yellow	38.00	6.50	20.00	33.00	20.00	90.00	40.00	6
Shackle He	ight 75 mm								
834475	 Black 	75.00	6.50	20.00	33.00	20.00	127.00	40.00	6
834474	 Blue 	75.00	6.50	20.00	33.00	20.00	127.00	40.00	6
834478	Green	75.00	6.50	20.00	33.00	20.00	127.00	40.00	6
834479	🔴 Orange	75.00	6.50	20.00	33.00	20.00	127.00	40.00	6
834476	Red	75.00	6.50	20.00	33.00	20.00	127.00	40.00	6
834477	Yellow	75.00	6.50	20.00	33.00	20.00	127.00	40.00	6

Purple, Brown, Grey and White colours available upon request for large volumes.



Brass Padlocks

Locks that will never rust

- Solid brass body and shackle
- · Spark resistant ideal for use in flammable environments
- Corrosion resistant
- 6-pin cylinder offers more unique key cuts, better tamper-resistance
- · Locks protected by coloured vinyl sheaths
- Non-key retaining, key retaining upon request (Key won't release until padlock shackle is correctly closed)
- Optional Engraving on Bottom & Key

Locks are supplied keyed different. Two keys supplied with each padlock. Custom keying options available.



*This product meets the ATEX Equipment Directive.

SafeKey Aluminium Padlocks

 \bigcirc

 (\square)

SafeKey Aluminum Padlocks with steel shackle

- Aluminum padlock with steel shackle provides corrosion resistance
- Non-conductive locking mechanism
- Ideal for indoor and outdoor use, and heavy-duty applications

()

• Not key-retaining

1 key supplied for each padlock. Custom keying options available.


 (\square)



J)

(

))



Order Reference	Colour	Shackle Height (mm)	Shackle Diameter (mm)	Shackle Clearance (mm)	Shackle Width (mm)	Depth (mm)	Height (mm)	Width (mm)	Quantity
		KA - Keyed Alike							
150349	 Black 	38.00	6.40	20.00	33.00	19.00	84.00	38.00	3
150261	 Blue 	38.00	6.40	20.00	33.00	19.00	84.00	38.00	3
150260	Brown	38.00	6.40	20.00	33.00	19.00	84.00	38.00	3
150281	Green	38.00	6.40	20.00	33.00	19.00	84.00	38.00	3
150305	🛑 Orange	38.00	6.40	20.00	33.00	19.00	84.00	38.00	3
150348	Purple	38.00	6.40	20.00	33.00	19.00	84.00	38.00	3
150262	Red	38.00	6.40	20.00	33.00	19.00	84.00	38.00	3
150304	 Silver 	38.00	6.40	20.00	33.00	19.00	84.00	38.00	3
150282	 Yellow 	38.00	6.40	20.00	33.00	19.00	84.00	38.00	3
Shackle He	ight 38 mm /	KD - Keyed Diffe	rently / pack of 1						
150243	 Black 	38.00	6.40	20.00	33.00	19.00	84.00	38.00	1
150287	 Blue 	38.00	6.40	20.00	33.00	19.00	84.00	38.00	1
150286	Brown	38.00	6.40	20.00	33.00	19.00	84.00	38.00	1
150264	Green	38.00	6.40	20.00	33.00	19.00	84.00	38.00	1
150263	 Orange 	38.00	6.40	20.00	33.00	19.00	84.00	38.00	1
150333	 Purple 	38.00	6.40	20.00	33.00	19.00	84.00	38.00	1
150307	 Red 	38.00	6.40	20.00	33.00	19.00	84.00	38.00	1
150242	 Silver 	38.00	6.40	20.00	33.00	19.00	84.00	38.00	1
150242	 Yellow 	38.00	6.40	20.00	33.00	19.00	84.00	38.00	1
				20.00	33.00	19.00	04.00	30.00	
		38.00	rently / pack of 6	20.00	22.00	10.00	04.00	20.00	6
150240 150302	 Black Blue 	38.00	6.40 6.40	20.00 20.00	33.00 33.00	19.00 19.00	84.00 84.00	38.00 38.00	6 6
150301	Brown	38.00	6.40	20.00	33.00	19.00	84.00	38.00	6
50256	Green	38.00	6.40	20.00	33.00	19.00	84.00	38.00	6
150326	Orange	38.00	6.40	20.00	33.00	19.00	84.00	38.00	6
150347	 Purple 	38.00	6.40	20.00	33.00	19.00	84.00	38.00	6
150303	Red	38.00	6.40	20.00	33.00	19.00	84.00	38.00	6
150278	 Silver 	38.00	6.40	20.00	33.00	19.00	84.00	38.00	6
150219	Yellow	38.00	6.40	20.00	33.00	19.00	84.00	38.00	6
Shackle He	ight 76 mm /	KA - Keyed Alike	/ pack of 3						
150217	 Black 	76.00	6.40	20.00	33.00	19.00	122.00	38.00	3
150277	 Blue 	76.00	6.40	20.00	33.00	19.00	122.00	38.00	3
150299	Brown	76.00	6.40	20.00	33.00	19.00	122.00	38.00	3
150238	Green	76.00	6.40	20.00	33.00	19.00	122.00	38.00	3
150325	Orange	76.00	6.40	20.00	33.00	19.00	122.00	38.00	3
150300	 Purple 	76.00	6.40	20.00	33.00	19.00	122.00	38.00	3
150218	 Red 	76.00	6.40	20.00	33.00	19.00	122.00	38.00	3
150276	 Silver 	76.00	6.40	20.00	33.00	19.00	122.00	38.00	3
150239	 Yellow 	76.00	6.40	20.00	33.00	19.00	122.00	38.00	3
			rently / pack of 1	20.00	00.00	10.00	122.00	00.00	0
150331	Black	76.00	6.40	20.00	33.00	19.00	122.00	38.00	1
	 Blue 	76.00	6.40	20.00	33.00	19.00	122.00	38.00	1
50241									1
150284	Brown	76.00	6.40	20.00	33.00	19.00	122.00	38.00	
50360	Green	76.00	6.40	20.00	33.00	19.00	122.00	38.00	1
150306	Orange	76.00	6.40	20.00	33.00	19.00	122.00	38.00	1
50330	 Purple 	76.00	6.40	20.00	33.00	19.00	122.00	38.00	1
150332	Red	76.00	6.40	20.00	33.00	19.00	122.00	38.00	1
150283	 Silver 	76.00	6.40	20.00	33.00	19.00	122.00	38.00	1
150285	 Yellow 	76.00	6.40	20.00	33.00	19.00	122.00	38.00	1
Shackle He	ight 76 mm /	KD - Keyed Diffe	rently / pack of 6						
150216	 Black 	76.00	6.40	20.00	33.00	19.00	122.00	38.00	6
150322	 Blue 	76.00	6.40	20.00	33.00	19.00	122.00	38.00	6
150235	Brown	76.00	6.40	20.00	33.00	19.00	122.00	38.00	6
150252	 Green 	76.00	6.40	20.00	33.00	19.00	122.00	38.00	6
150344	 Orange 	76.00	6.40	20.00	33.00	19.00	122.00	38.00	6
150358	 Purple 	76.00	6.40	20.00	33.00	19.00	122.00	38.00	6
					33.00	19.00	122.00	38.00	
	Red	(h 00							
150323	 Red Silver 	76.00 76.00	6.40	20.00					6
150323 150297 150345	 Red Silver Yellow 	76.00 76.00 76.00	6.40 6.40 6.40	20.00 20.00 20.00	33.00 33.00 33.00	19.00 19.00 19.00	122.00 122.00 122.00	38.00 38.00	6 6





Traditional Aluminium Padlocks



Traditional Full Aluminium Padlocks

Manufactured with solid aluminum body and shackle, our padlocks are amazingly lightweight and easy to use

- Solid anodised aluminium body
- Supplied with aluminium shackle
- · Hardened steel or stainless steel shackle available on request
- · Corrosion resistance

- Optional Engraving on Front, Back, Side, Bottom & Key
- Lock labels sold separately. See page 34
- Non-key retaining, key retaining upon request (Key won't release until padlock shackle is correctly closed)

 \bigcirc

Padlocks are supplied keyed different. 2 keys supplied with each lock, NOT key retaining. Custom keying and charting is available.



Consult the technical datasheet LOTO-10 on bradyeurope.com/tds

							\square		
Order Reference	Colour	Shackle Height (mm)	Shackle Diameter (mm)	Shackle Clearance (mm)	Shackle Width (mm)	Depth (mm)	Height (mm)	Width (mm)	Quantity
Shackle Hei	ight 25 mm								
814067	 Black 	25.00	6.50	20.00	31.50	19.00	73.00	40.00	6
814065	 Blue 	25.00	6.50	20.00	31.50	19.00	73.00	40.00	6
830939	Brown	25.00	6.50	20.00	31.50	19.00	73.00	40.00	6
814069	 Green 	25.00	6.50	20.00	31.50	19.00	73.00	40.00	6
830936	Grey	25.00	6.50	20.00	31.50	19.00	73.00	40.00	6
814070	🛑 Orange	25.00	6.50	20.00	31.50	19.00	73.00	40.00	6
814071	Purple	25.00	6.50	20.00	31.50	19.00	73.00	40.00	6
814066	Red	25.00	6.50	20.00	31.50	19.00	73.00	40.00	6
814068	Yellow	25.00	6.50	20.00	31.50	19.00	73.00	40.00	6
Shackle Hei	ight 40 mm								
814074	 Black 	40.00	6.50	20.00	31.50	19.00	89.00	40.00	6
814072	 Blue 	40.00	6.50	20.00	31.50	19.00	89.00	40.00	6
830940	Brown	40.00	6.50	20.00	31.50	19.00	89.00	40.00	6
814076	Green	40.00	6.50	20.00	31.50	19.00	89.00	40.00	6
830937	Grey	40.00	6.50	20.00	31.50	19.00	89.00	40.00	6
814077	Orange	40.00	6.50	20.00	31.50	19.00	89.00	40.00	6
814078	Purple	40.00	6.50	20.00	31.50	19.00	89.00	40.00	6
814073	Red	40.00	6.50	20.00	31.50	19.00	89.00	40.00	6
814075	Yellow	40.00	6.50	20.00	31.50	19.00	89.00	40.00	6
Shackle Hei									
814081	Black	75.00	6.50	20.00	31.50	19.00	119.00	40.00	6
814079	 Blue 	75.00	6.50	20.00	31.50	19.00	119.00	40.00	6
830941	Brown	75.00	6.50	20.00	31.50	19.00	119.00	40.00	6
814083	Green	75.00	6.50	20.00	31.50	19.00	119.00	40.00	6
830938	Grey	75.00	6.50	20.00	31.50	19.00	119.00	40.00	6
814084	 Orange 	75.00	6.50	20.00	31.50	19.00	119.00	40.00	6
814085	 Purple 	75.00	6.50	20.00	31.50	19.00	119.00	40.00	6
814080	 Red 	75.00	6.50	20.00	31.50	19.00	119.00	40.00	6
814082	 Yellow 	75.00	6.50	20.00	31.50	19.00	119.00	40.00	6
011002	- 101014	10.00	0.00	20.00	01.00	10.00	110.00	40.00	0



Visit our YouTube™ channel for a range of available training videos.



Traditional Aluminium Compact Padlocks

Lightweight and easy to use, ideal for small spaces

- Solid anodised aluminium body
- Supplied with aluminium shackle
- Corrosion resistance
- Engraving on Front, Back & Sides

Padlocks are supplied keyed different. 1 key supplied with each lock. Custom keying and charting is available.

li

The compact aluminium padlock is perfect for small space applications and where lightweight and easy to carry locks are needed. For even more durable applications, please refer to Brady's range of padlocks with 6.50 mm diam shackles for more durability.



leference Colour Height (mm) Diameter (mm) Clearance (mm) Width (mm) (mm) (mm) Quantity htacke Height 25 m - <t< th=""><th></th><th></th><th></th><th></th><th></th><th></th><th></th><th>$\bigcap_{i=1}^{n}$</th><th></th><th></th></t<>								$\bigcap_{i=1}^{n}$		
Ackle Heijt 25 mu Since Si	Order Reference	Colour								Quantity
34856 Blue 25.00 4.70 17.00 26.00 19.00 64.00 32.00 6 34860 Green 25.00 4.70 17.00 26.00 19.00 64.00 32.00 6 34851 Orange 25.00 4.70 17.00 26.00 19.00 64.00 32.00 6 34859 Ped 25.00 4.70 17.00 26.00 19.00 64.00 32.00 6 34859 Yellow 25.00 4.70 17.00 26.00 19.00 64.00 32.00 6 34854 Black 40.00 4.70 17.00 26.00 19.00 89.00 32.00 6 34866 Green 40.00 4.70 17.00 26.00 19.00 89.00 32.00 6 34867 Orange 40.00 4.70 17.00 26.00 19.00 89.00 32.00 6 34864 Red 40.00 4.70 17.00 26.00 19.00 89.00 32.00 6 3	Shackle Heig	ght 25 mm								
34860 Green 25.00 4.70 17.00 26.00 19.00 64.00 32.00 6 34861 Orange 25.00 4.70 17.00 26.00 19.00 64.00 32.00 6 34858 Red 25.00 4.70 17.00 26.00 19.00 64.00 32.00 6 34859 Yellow 25.00 4.70 17.00 26.00 19.00 64.00 32.00 6 htackle Height 40 mm 50.00 4.70 17.00 26.00 19.00 89.00 32.00 6 34866 Green 40.00 4.70 17.00 26.00 19.00 89.00 32.00 6 34867 Orange 40.00 4.70 17.00 26.00 19.00 89.00 32.00 6 34867 Orange 40.00 4.70 17.00 26.00 19.00 89.00 32.00 6 34868 Blue 50.00 4.70 17.00 26.00 19.00 99.00 32.00 6 3487	834857	Black	25.00	4.70	17.00	26.00	19.00	64.00	32.00	6
34861 0 range 25.00 4.70 17.00 26.00 19.00 64.00 32.00 6 34858 Red 25.00 4.70 17.00 26.00 19.00 64.00 32.00 6 34859 Yellow 25.00 4.70 17.00 26.00 19.00 64.00 32.00 6 ihackle Height 40 mm 50.00 4.70 17.00 26.00 19.00 89.00 32.00 6 34863 Black 40.00 4.70 17.00 26.00 19.00 89.00 32.00 6 34864 Green 40.00 4.70 17.00 26.00 19.00 89.00 32.00 6 34866 Green 40.00 4.70 17.00 26.00 19.00 89.00 32.00 6 34865 Yellow 40.00 4.70 17.00 26.00 19.00 89.00 32.00 6 34865 Yellow 40.00 4.70 17.00 26.00 19.00 90.00 32.00 6 34	834856	 Blue 	25.00	4.70	17.00	26.00	19.00	64.00	32.00	6
34858 Red 25.00 4.70 17.00 26.00 19.00 64.00 32.00 6 34859 Yellow 25.00 4.70 17.00 26.00 19.00 64.00 32.00 6 ihackle Height 40 mm 34863 Black 40.00 4.70 17.00 26.00 19.00 89.00 32.00 6 34863 Black 40.00 4.70 17.00 26.00 19.00 89.00 32.00 6 34866 Green 40.00 4.70 17.00 26.00 19.00 89.00 32.00 6 34867 Orange 40.00 4.70 17.00 26.00 19.00 89.00 32.00 6 34867 Orange 40.00 4.70 17.00 26.00 19.00 89.00 32.00 6 34864 Red 40.00 4.70 17.00 26.00 19.00 89.00 32.00 6 34865 Yellow 40.00 4.70 17.00 26.00 19.00 99.00 32.00 <td< td=""><td>834860</td><td>Green</td><td>25.00</td><td>4.70</td><td>17.00</td><td>26.00</td><td>19.00</td><td>64.00</td><td>32.00</td><td>6</td></td<>	834860	Green	25.00	4.70	17.00	26.00	19.00	64.00	32.00	6
34859Yellow25.004.7017.0026.0019.0064.0032.006hackle Height 40 mm34863Black40.004.7017.0026.0019.0089.0032.00634862Blue40.004.7017.0026.0019.0089.0032.00634866Green40.004.7017.0026.0019.0089.0032.00634867Orange40.004.7017.0026.0019.0089.0032.00634864Red40.004.7017.0026.0019.0089.0032.00634865Yellow40.004.7017.0026.0019.0089.0032.00634864Red40.004.7017.0026.0019.0089.0032.00634865Yellow40.004.7017.0026.0019.0099.0032.00634869Black50.004.7017.0026.0019.0099.0032.00634872Green50.004.7017.0026.0019.0099.0032.00634874Neu50.004.7017.0026.0019.0099.0032.00634870Red50.004.7017.0026.0019.0099.0032.00634874Yellow50.004.7017.0026.0019.0019.0032	834861	🔴 Orange	25.00	4.70	17.00	26.00	19.00	64.00	32.00	6
Abacki Height 40 mm34863Black40.004.7017.0026.0019.0089.0032.00634862Blue40.004.7017.0026.0019.0089.0032.00634866Green40.004.7017.0026.0019.0089.0032.00634867Orange40.004.7017.0026.0019.0089.0032.00634864Red40.004.7017.0026.0019.0089.0032.00634865Yellow40.004.7017.0026.0019.0089.0032.00634865Yellow40.004.7017.0026.0019.0089.0032.00634869Black50.004.7017.0026.0019.0099.0032.00634869Blue50.004.7017.0026.0019.0099.0032.00634873Orange50.004.7017.0026.0019.0099.0032.00634874Red50.004.7017.0026.0019.0099.0032.00634875Black75.004.7017.0026.0019.0019.0032.00634874Blue75.004.7017.0026.0019.00119.0032.00634874Blue75.004.7017.0026.0019.00119.00	834858	Red	25.00	4.70	17.00	26.00	19.00	64.00	32.00	6
34863 Black 40.00 4.70 17.00 26.00 19.00 89.00 32.00 6 34862 Blue 40.00 4.70 17.00 26.00 19.00 89.00 32.00 6 34866 Green 40.00 4.70 17.00 26.00 19.00 89.00 32.00 6 34867 Orange 40.00 4.70 17.00 26.00 19.00 89.00 32.00 6 34867 Orange 40.00 4.70 17.00 26.00 19.00 89.00 32.00 6 34864 Red 40.00 4.70 17.00 26.00 19.00 89.00 32.00 6 34865 Yellow 40.00 4.70 17.00 26.00 19.00 99.00 32.00 6 34868 Blue 50.00 4.70 17.00 26.00 19.00 99.00 32.00 6 34872 Green 50.00 4.70 17.00 26.00 19.00 99.00 32.00 6	834859	 Yellow 	25.00	4.70	17.00	26.00	19.00	64.00	32.00	6
34862Blue40.004.7017.0026.0019.0089.0032.00634866Green40.004.7017.0026.0019.0089.0032.00634867Orange40.004.7017.0026.0019.0089.0032.00634864Red40.004.7017.0026.0019.0089.0032.00634865Yellow40.004.7017.0026.0019.0089.0032.00634865Yellow40.004.7017.0026.0019.0089.0032.00634864Bue50.004.7017.0026.0019.0089.0032.00634868Blue50.004.7017.0026.0019.0099.0032.00634868Blue50.004.7017.0026.0019.0099.0032.00634873Orange50.004.7017.0026.0019.0099.0032.00634874Blee50.004.7017.0026.0019.0099.0032.00634875Black75.004.7017.0026.0019.0019.0032.00634874Blue75.004.7017.0026.0019.00119.0032.00634878Green75.004.7017.0026.0019.00119.0032.00634878Gre	Shackle Hei	ght 40 mm								
34866Green40.004.7017.0026.0019.0089.0032.00634867Orange40.004.7017.0026.0019.0089.0032.00634864Red40.004.7017.0026.0019.0089.0032.00634865Yellow40.004.7017.0026.0019.0089.0032.00634865Yellow40.004.7017.0026.0019.0089.0032.00634869Black50.004.7017.0026.0019.0099.0032.00634868Blue50.004.7017.0026.0019.0099.0032.00634872Green50.004.7017.0026.0019.0099.0032.00634873Orange50.004.7017.0026.0019.0099.0032.00634874Yellow50.004.7017.0026.0019.0019.0032.00634875Black75.004.7017.0026.0019.00119.0032.00634874Blue75.004.7017.0026.0019.00119.0032.00634878Green75.004.7017.0026.0019.00119.0032.00634878Green75.004.7017.0026.0019.00119.0032.00634878 <td>834863</td> <td> Black </td> <td>40.00</td> <td>4.70</td> <td>17.00</td> <td>26.00</td> <td>19.00</td> <td>89.00</td> <td>32.00</td> <td>6</td>	834863	 Black 	40.00	4.70	17.00	26.00	19.00	89.00	32.00	6
34867Orange40.004.7017.0026.0019.0089.0032.00634864Red40.004.7017.0026.0019.0089.0032.00634865Yellow40.004.7017.0026.0019.0089.0032.00634865Yellow40.004.7017.0026.0019.0089.0032.00634869Black50.004.7017.0026.0019.0099.0032.00634868Blue50.004.7017.0026.0019.0099.0032.00634872Green50.004.7017.0026.0019.0099.0032.00634873Orange50.004.7017.0026.0019.0099.0032.00634874Red50.004.7017.0026.0019.0099.0032.00634874Yellow50.004.7017.0026.0019.00119.0032.00634874Blue75.004.7017.0026.0019.00119.0032.00634878Green75.004.7017.0026.0019.00119.0032.00634878Green75.004.7017.0026.0019.00119.0032.00634878Green75.004.7017.0026.0019.00119.0032.00634879	834862	 Blue 	40.00	4.70	17.00	26.00	19.00	89.00	32.00	6
34864Red40.004.7017.0026.0019.0089.0032.00634865Yellow40.004.7017.0026.0019.0089.0032.00634869Black50.004.7017.0026.0019.0099.0032.00634868Blue50.004.7017.0026.0019.0099.0032.00634868Blue50.004.7017.0026.0019.0099.0032.00634872Green50.004.7017.0026.0019.0099.0032.00634873Orange50.004.7017.0026.0019.0099.0032.00634874Red50.004.7017.0026.0019.0099.0032.00634874Slue75.004.7017.0026.0019.00119.0032.00634874Blue75.004.7017.0026.0019.00119.0032.00634878Green75.004.7017.0026.0019.00119.0032.00634878Green75.004.7017.0026.0019.00119.0032.00634878Green75.004.7017.0026.0019.00119.0032.00634879Orange75.004.7017.0026.0019.00119.0032.00634879 <td< td=""><td>834866</td><td> Green </td><td>40.00</td><td>4.70</td><td>17.00</td><td>26.00</td><td>19.00</td><td>89.00</td><td>32.00</td><td>6</td></td<>	834866	 Green 	40.00	4.70	17.00	26.00	19.00	89.00	32.00	6
34865Yellow40.004.7017.0026.0019.0089.0032.006ihackle Height 50 mm34869Black50.004.7017.0026.0019.0099.0032.00634868Blue50.004.7017.0026.0019.0099.0032.00634868Blue50.004.7017.0026.0019.0099.0032.00634872Green50.004.7017.0026.0019.0099.0032.00634873Orange50.004.7017.0026.0019.0099.0032.00634870Red50.004.7017.0026.0019.0099.0032.00634871Yellow50.004.7017.0026.0019.0099.0032.00634874Yellow50.004.7017.0026.0019.00119.0032.00634874Blue75.004.7017.0026.0019.00119.0032.00634878Green75.004.7017.0026.0019.00119.0032.00634879Orange75.004.7017.0026.0019.00119.0032.00634879Orange75.004.7017.0026.0019.00119.0032.00634879Orange75.004.7017.0026.0019.00119.	834867	🔴 Orange	40.00	4.70	17.00	26.00	19.00	89.00	32.00	6
hackle Height 50 mm34869● Black50.004.7017.0026.0019.0099.0032.00634868● Blue50.004.7017.0026.0019.0099.0032.00634872● Green50.004.7017.0026.0019.0099.0032.00634873● Orange50.004.7017.0026.0019.0099.0032.00634870● Red50.004.7017.0026.0019.0099.0032.00634871• Yellow50.004.7017.0026.0019.0099.0032.00634874• Yellow50.004.7017.0026.0019.00119.0032.006stakke Height 75 mm34875• Black75.004.7017.0026.0019.00119.0032.00634878• Green75.004.7017.0026.0019.00119.0032.00634878• Green75.004.7017.0026.0019.00119.0032.00634879• Orange75.004.7017.0026.0019.00119.0032.00634879• Orange75.004.7017.0026.0019.00119.0032.00634876• Red75.004.7017.0026.0019.00119.0032.00634876• Green<	834864	Red	40.00	4.70	17.00	26.00	19.00	89.00	32.00	6
34869● Black50.004.7017.0026.0019.0099.0032.00634868● Blue50.004.7017.0026.0019.0099.0032.00634872● Green50.004.7017.0026.0019.0099.0032.00634873● Orange50.004.7017.0026.0019.0099.0032.00634870● Red50.004.7017.0026.0019.0099.0032.00634871• Yellow50.004.7017.0026.0019.0099.0032.00634874• Yellow50.004.7017.0026.0019.0099.0032.00634875• Black75.004.7017.0026.0019.00119.0032.00634878• Green75.004.7017.0026.0019.00119.0032.00634878• Green75.004.7017.0026.0019.00119.0032.00634879• Orange75.004.7017.0026.0019.00119.0032.00634879• Orange75.004.7017.0026.0019.00119.0032.00634876• Red75.004.7017.0026.0019.00119.0032.00634876• Red75.004.7017.0026.0019.00119.0032.00	834865	Yellow	40.00	4.70	17.00	26.00	19.00	89.00	32.00	6
34868Blue50.004.7017.0026.0019.0099.0032.00634872Green50.004.7017.0026.0019.0099.0032.00634873Orange50.004.7017.0026.0019.0099.0032.00634870Red50.004.7017.0026.0019.0099.0032.00634871Yellow50.004.7017.0026.0019.0099.0032.00634874Yellow50.004.7017.0026.0019.00119.0032.00634875Black75.004.7017.0026.0019.00119.0032.00634874Blue75.004.7017.0026.0019.00119.0032.00634878Green75.004.7017.0026.0019.00119.0032.00634879Orange75.004.7017.0026.0019.00119.0032.00634879Orange75.004.7017.0026.0019.00119.0032.00634876Red75.004.7017.0026.0019.00119.0032.00634876Red75.004.7017.0026.0019.00119.0032.00634876Red75.004.7017.0026.0019.00119.0032.006	Shackle Hei	ght 50 mm								
34872Green50.004.7017.0026.0019.0099.0032.00634873Orange50.004.7017.0026.0019.0099.0032.00634870Red50.004.7017.0026.0019.0099.0032.00634871Yellow50.004.7017.0026.0019.0099.0032.00634871Yellow50.004.7017.0026.0019.0099.0032.006 ihackle Height 75 mm 34875Black75.004.7017.0026.0019.00119.0032.00634874Blue75.004.7017.0026.0019.00119.0032.00634878Green75.004.7017.0026.0019.00119.0032.00634879Orange75.004.7017.0026.0019.00119.0032.00634876Red75.004.7017.0026.0019.00119.0032.00634876Red75.004.7017.0026.0019.00119.0032.006	834869	Black	50.00	4.70	17.00	26.00	19.00	99.00	32.00	6
34873• Orange50.004.7017.0026.0019.0099.0032.00634870• Red50.004.7017.0026.0019.0099.0032.00634871• Yellow50.004.7017.0026.0019.0099.0032.00634874• Yellow50.004.7017.0026.0019.00119.0032.006stakke Height 75 mm34875• Black75.004.7017.0026.0019.00119.0032.00634874• Blue75.004.7017.0026.0019.00119.0032.00634878• Green75.004.7017.0026.0019.00119.0032.00634879• Orange75.004.7017.0026.0019.00119.0032.00634876• Red75.004.7017.0026.0019.00119.0032.006	834868	 Blue 	50.00	4.70	17.00	26.00	19.00	99.00	32.00	6
34870 • Red 50.00 4.70 17.00 26.00 19.00 99.00 32.00 6 34871 • Yellow 50.00 4.70 17.00 26.00 19.00 99.00 32.00 6 state of the second state of the	834872	Green	50.00	4.70	17.00	26.00	19.00	99.00	32.00	6
34871Yellow50.004.7017.0026.0019.0099.0032.006shackle Height 75 mm34875• Black75.004.7017.0026.0019.00119.0032.00634874• Blue75.004.7017.0026.0019.00119.0032.00634878• Green75.004.7017.0026.0019.00119.0032.00634879• Orange75.004.7017.0026.0019.00119.0032.00634876• Red75.004.7017.0026.0019.00119.0032.006	834873	🔴 Orange	50.00	4.70	17.00	26.00	19.00	99.00	32.00	6
ihackle Height 75 mm34875 Black75.00 4.70 17.00 26.00 19.00 119.00 32.00 6 34874 Blue75.00 4.70 17.00 26.00 19.00 119.00 32.00 6 34878 Green75.00 4.70 17.00 26.00 19.00 119.00 32.00 6 34879 Orange75.00 4.70 17.00 26.00 19.00 119.00 32.00 6 34876 Red75.00 4.70 17.00 26.00 19.00 119.00 32.00 6	834870	Red	50.00	4.70	17.00	26.00	19.00	99.00	32.00	6
34875 Black 75.00 4.70 17.00 26.00 19.00 119.00 32.00 6 34874 Blue 75.00 4.70 17.00 26.00 19.00 119.00 32.00 6 34878 Green 75.00 4.70 17.00 26.00 19.00 119.00 32.00 6 34879 Orange 75.00 4.70 17.00 26.00 19.00 119.00 32.00 6 34876 Red 75.00 4.70 17.00 26.00 19.00 19.00 32.00 6 34876 Red 75.00 4.70 17.00 26.00 19.00 19.00 32.00 6 	834871	Yellow	50.00	4.70	17.00	26.00	19.00	99.00	32.00	6
34874 • Blue 75.00 4.70 17.00 26.00 19.00 119.00 32.00 6 34878 • Green 75.00 4.70 17.00 26.00 19.00 119.00 32.00 6 34879 • Orange 75.00 4.70 17.00 26.00 19.00 119.00 32.00 6 34876 • Red 75.00 4.70 17.00 26.00 19.00 119.00 32.00 6 34876 • Red 75.00 4.70 17.00 26.00 19.00 119.00 32.00 6	Shackle Heig	ght 75 mm								
34878	834875	Black	75.00	4.70	17.00	26.00	19.00	119.00	32.00	6
34879 Orange 75.00 4.70 17.00 26.00 19.00 119.00 32.00 6 34876 Red 75.00 4.70 17.00 26.00 19.00 119.00 32.00 6	834874	 Blue 	75.00	4.70	17.00	26.00	19.00	119.00	32.00	6
34876 ● Red 75.00 4.70 17.00 26.00 19.00 119.00 32.00 6	834878	Green	75.00	4.70	17.00	26.00	19.00	119.00	32.00	6
	834879	🔴 Orange	75.00	4.70	17.00	26.00	19.00	119.00	32.00	6
34877 - Yellow 75.00 4.70 17.00 26.00 19.00 119.00 32.00 6	834876	Red	75.00	4.70	17.00	26.00	19.00	119.00	32.00	6
	834877	 Yellow 	75.00	4.70	17.00	26.00	19.00	119.00	32.00	6

Purple, brown and silver colours available upon request for large volumes.

Steel padlocks





Laminated Steel Padlocks

Reinforced laminated steel withstands severe physical abuse and hardened steel shackle is difficult to cut.

- · Body plates individually coated for superior rust protection
- 5-pin cylinder offers more unique key cuts, better tamper-resistance than conventional 4-pin locks
- Coloured bumpers supplied for identification and protection
- · Key retaining system (Key won't release until padlock shackle is closed)
- · Optional Engraving on Bottom & Key
- Lock labels sold separately. See page 34

Padlocks are supplied keyed different. 1 key supplied with each lock. Custom keying and charting is available.

\bigcap	
RE BRADY	









Ultimate Security Padlocks

- Shackle and body made of highest standard hardened alloy steel
- · Abus-Plus 7 pin disk cylinder for ultimate protection against manipulation and key interchanges
- Optional Engraving on Bottom & Key

Padlocks are supplied keyed different. 2 keys supplied with each lock. Custom keying and charting is available.

							\bigcap		
Order Reference	Colour	Shackle Height (mm)	Shackle Diameter (mm)	Shackle Clearance (mm)	Shackle Width (mm)	Depth (mm)	Height (mm)	Width (mm)	Quantity
805837	 Black 	26.00	11.00	27.50	49.50	31.00	85.00	63.00	2
805838	 Black 	50.00	11.00	27.50	49.50	31.00	109.00	63.00	2
805839	 Black 	75.00	11.00	27.50	49.50	31.00	134.00	63.00	1

Brass padlocks & Combination padlock

Fully Insulated Padlocks

Body and shackle fully insulated against electric shock

- Solid brass body
- Sealed lock body with cylinder cover to protect cylinder from dirt
- 5-pin cylinder
- · Inner components made from non-corrosive materials
- · Shock absorbing vinyl casing, also protects painted surfaces
- Hardened or stainless steel shackle

Locks are supplied keyed different. 2 keys supplied with each lock. Keyed alike upon request



Order Reference	Colour	Shackle Height (mm)	Shackle Diameter (mm)	Shackle Clearance (mm)	Shackle Width (mm)	Depth (mm)	Height (mm)	Width (mm)	Quantity
805835	 Black 	24.50	8.50	20.50	37.50	28.00	73.00	53.00	6
805836	 Blue 	24.50	8.50	20.50	37.50	28.00	73.00	53.00	6

Brass Padlocks with stainless steel shackle

- · Solid brass body (chrome plated) with stainless steel shackle
- · Corrosion resistant
- · Precision pin tumbler cylinder
- · Optional Engraving on Front, Back, Side, Bottom & Key

Locks are supplied keyed different, 2 keys supplied with each lock. Locks are not key retaining. Keyed alike upon request

Order Shackle Shackle Shackle Shackle Depth Height Width	Order Shackle Shackle Shackle Shackle Depth Height Width Reference Colour Height (mm) Diameter (mm) Clearance (mm) Width (mm) (mm) (mm) Quantity 805827 Chrome 14.50 5.00 14.50 24.50 12.00 47.00 30.00 6	Reference Colour Height (mm) Diameter (mm) Clearance (mm) Width (mm) (mm) (mm) (mm) Quantity	, not key h			\bigcap	
		805827 • Chrome 14.50 5.00 14.50 24.50 12.00 47.00 30.00 6	Colour			3	Quantity

Brass Padlocks with hardened steel shackle

- All inner components are non-corrosive
- · Brass body and hardened steel shackle
- Precision pin tumbler cylinder
- Optional Engraving on Front, Back, Side, Bottom & Key

Locks are supplied keyed different. 2 keys supplied with each lock.



Combination padlock

- Compact, lightweight lock
- Hardened steel shackle
- 4-digit resettable code

- + uign	1000111010								
Order Reference	Colour	Shackle Height (mm)	Shackle Diameter (mm)	Shackle Width (mm)	Depth (mm)	Height (mm)	Width (mm)	Quantity	
101963	Silver	26.00	6.50	19.50	18.50	80.00	44.50	1	



Safety lock & tag carrier - Labels and tags for padlocks



Safety lock & tag carrier

The Safety Lock & Tag Carrier is designed to hold up to 12 safety padlocks and keys, as well as lockout hasps and procedure tags.

- · holds up to 12 padlocks
- includes a key strap and carabiners
- can easily be clipped back to back to carry 24 padlocks
- can easily be attached on a belt
- can easily be mounted on a wall
- available in 4 colours

Order				
Reference	Description	Width (mm)	Height (mm)	Quantity
148866	Safety Lock & Tag Carrier System - Red	190.50	133.35	1 Kit
148865	Safety Lock & Tag Carrier System - Yellow	190.50	133.35	1 Kit
148861	Safety Lock & Tag Carrier System - Green	190.50	133.35	1 Kit
148862	Safety Lock & Tag Carrier System - Blue	190.50	133.35	1 Kit
148864	Safety Lock and Tag Carrier With 2 Sets of 6 Keyed Alike Safety Padlocks	190.50	133.35	1 Kit
148869	Safety Lock and Tag Carrier With 4 Sets of 3 Keyed Alike Safety Padlocks	190.50	133.35	1 Kit
148867	Safety Lock and Tag Carrier With 12 Keyed Different Safety Padlocks	190.50	133.35	1 Kit
148863	Write-On Lockout Procedure Tag	76.20	146.05	10 / Pack



Labels for Traditional Nylon padlocks

• Made of durable vinyl, writable using pencil, pen or marker

Order				Brady	
Reference	Text/Legend	Reverse Legend	Material	Material No.	Quantity
051379	DANGER LOCKED OUT, PELIGRO EQUIPO	PROPERTY OF, PROPIEDAD DE,	Vinyl	B-826	6
	BLOQUEADO, DANGER VERROUILLÉE	PROPRIETE DE			



Labels for SafeKey Nylon padlocks

• Made of durable vinyl, writable using pencil, pen or marker

Order				Brady	1
Reference	Text/Legend	Reverse Legend	Material	Material No.	Quantity
150555	LOCKED OUT DO NOT REMOVE; VERROUILLÉ NE	PROPERTY OF; PROPRIÉTÉ DE;	Vinyl	B-826	6
	PAS ENLEVER; EQUIPO BLOQUEADO NO REMUEVA	PROPIEDAD DE			
150556	LOCKED OUT DO NOT REMOVE; VERROUILLÉ NE	PROPERTY OF; PROPRIÉTÉ DE;	Vinyl	B-826	6
	PAS ENLEVER; EQUIPO BLOQUEADO NO REMUEVA	PROPIEDAD DE			





Labels for aluminium padlocks

• Made of durable vinyl, writable using pencil, pen or marker

Order Reference	Text/Legend	Reverse Legend	Material	Brady Material No.	Height (mm)	Width (mm)	Quantity
050289	DANGER LOCKED OUT	PROPERTY OF	Vinyl	B-826	20.32	27.94	6
050292	BLOQUEADO	PROPIEDAD DE	Vinyl	B-826	20.32	27.94	6
050293	VERROUILLÉE	PROPRIETE DE	Vinyl	B-826	20.32	27.94	6

Labels for steel padlocks

- Made of durable vinyl, writable using pencil, pen or marker
- · Supplied with B-674 overlaminate strips for enhanced durability

Order				Brady	Height	Width	
Reference	Text/Legend	Reverse Legend	Material	Material No.	(mm)	(mm)	Quantity
050280	DANGER LOCKED OUT	PROPERTY OF	Vinyl	B-826	19.05	114.30	6
050281	PELIGRO EQUIPO BLOQUEADO	PROPIEDAD DE	Vinyl	B-826	19.05	114.30	6
050283	DANGER VERROUILLÉE	PROPRIETE DE	Vinyl	B-826	19.05	114.30	6

Padlock tags

- · Made of calendered vinyl material that accepts pencil, pen, or marker
- 9.53 mm metal grommet that fits over most padlock shackles
- The grommet area adds another 25.40 mm to the height of the tag giving an overall size of 50.80 x 101.60 mm.

Order			Height	Width	
Reference	Text/Legend	Material	(mm)	(mm)	Quantity
105722	DANGER EQUIPMENT LOCKED OUT	Calendered Vinyl	50.80	76.20	1
105723	DANGER DO NOT OPERATE	Calendered Vinyl	50.80	76.20	1
105724	DANGER DO NOT OPERATE / PELIGRO NO ACTIVE	Calendered Vinyl	50.80	76.20	1



Padlock lubricant - Cable & chain

Padlock lubricant

• Non-greasing spray for lock cylinders, office machines, tools, car locks, etc.





"Cobra" cable

• Flexible steel wire with protective PVC coating

Order Reference	Description	Diameter (mm)	Length (m)	Quantity
805844	"Cobra Cable	8.00	2 m	1



Maximum chain security

- Chain made from hardened special chain steel
- Fabric sleeve protects paint work and chrome from damage

Order Reference	Description	Length (m)	Quantity
805846	Maximum Chain Security - 10 mm diam	1.1 m	2
805845	Maximum Chain Security - 8 mm diam	1.1 m	2



Double loop cable

Double looped cable lockout devices are perfect in any situation that requires a flexible lockout device and a visual deterrent.

- · Ideal for locking out large valves in many different industries
- Lightweight alternative to large, heavy chains
- Comes in four lengths to ensure a secure fit

Order Reference	Cable Length (m)	Diameter (mm)	Material	Colour	Quantity
131063	0.61	4.76	Plastic Coated Steel Cable	Red	1
131064	1.22	4.76	Plastic Coated Steel Cable	Red	1
131065	1.83	4.76	Plastic Coated Steel Cable	Red	1
131066	2.44	4.76	Plastic Coated Steel Cable	Red	1



Brady - your complete work safety solution provider

Find out more about safety products from our extensive portfolio. Visit our websites or contact your nearest Brady representative.



Visual Tagging Solutions

Provide essential records of the safe condition of all your site equipment and scaffolding.

- Simple to implement
- · Easy for workers to understand
- Specially designed for rough environments
- Highly visible



Safety Signs - Important information at the point of need


We offer more than 8,000 different signs for safety, maintenance and facility identification.

- · Designed to withstand even the harshest industrial environments
- · Bright colours, bold text and intuitive pictograms
- Compliant with the latest standards and regulations
- Highly visible and easy to understand communication



Pipe Markers - Easily identify pipe content and flow direction

The correct identification of pipes ensures a better insight into a building's structure. Accidents, injuries and damage can be prevented.





Sorbents - Smart spill control

Clean, fast and safe removal of oil, water and chemicals spills.

- Adsorbs 10-25 times its own weight within a few seconds
- Environmentally friendly
- · Spend less time cleaning



Brady offers a range of group lock boxes which are ideal when multiple authorised employees are involved with the equipment servicing. There are also several solutions available for efficient padlock storage.

- 38 SAFETY REDBOX[™] group lockout box
- 38 Group lock box
- 38 Combined lock storage/group lockout box
- 39 Ultra compact lock box
- 39 Wall-mounted group lockout box
- 39 Wall-mounted metal group lockout box
- 39 Portable/wall group lockout box
- 40 SlimView group lock box
- 40 Group lockout centre
- 40 Enclosed padlock storage modules
- 40 Padlock control centre
- 41 Combined lockout & lock box station
- 41 Portable padlock station
- 41 Padlock stations











SAFETY REDBOX[™] group lockout box

Wall-mountable group lock box with quick-release system for great portability.

- Comes complete with convenient wall mounting bracket:
 - For storage, display and lockout event readiness
 - Quick release feature lets you carry SAFETY REDBOX™ to the point of need
 - SAFETY REDBOX™ can also be locked in place during lockout events
 - Cover is hinged lengthwise on the box for convenient opening and access even when wall-mounted
- · Devices needed for specific equipment lockout needs can be stored directly in the box
- Convenient push button latching mechanism to keep the cover shut •
- Internal slide button to secure the SAFETY REDBOX to the wall bracket · Accepts up to 12 workers safety padlocks. Stays locked until all
- are removed
- · Can hold up to 40 padlocks if not attached to the wall
- Made of heavy duty steel, powder-coated for extra rust resistance
- Designed to withstand a wide range of environmental conditions



Order Reference	Material	Colour	Height (mm)	Width (mm)	Depth (mm)	Max number of padlocks applied	Max. Number of Padlocks Stored	Quantity
145579	Powder-coated Steel	Red	155.00	236.00	92.00	12	12	1
145580	Powder-coated Steel	Yellow	155.00	236.00	92.00	12	12	1



Group lock box

For group lockout situations involving a large number of workers and equipment.

- After machine or process is locked out, the key or keys of the machine are placed in a lock box.
- Each authorised work team member places a personal lock or tagout device in the group lock box. Ensures that no single employee has access to the box unless ALL employees have removed their locks or tags

Order Reference	Description	Colour	Height (mm)	Width (mm)	Depth (mm)	Max number of padlocks applied	Max. Number of Padlocks Stored	Quantity
830929	Extra Large Metal Lockbox	Red	152.40	187.32	235.00	13	75	1
045190	Portable Metal Group Lock Box	Blue	152.40	227.00	88.90	13	40	1
065672	Portable Metal Group Lock Box	Black on Yellow	149.86	227.00	231.14	1	40	1
065699	Portable Metal Group Lock Box	Red	152.40	227.00	88.90	13	40	1



SAFEKEY


Lock boxes SafeKey compatible

Combined lock storage/group lockout box

Handy box features a lockable storage compartment and a group lockout compartment.

- · Made of heavy duty steel, powder-coated for extra rust resistance
- · Group lockout compartment has clear Lexan window with keyhole slot
- Small size: Storage compartment holds approx. 50 padlocks. 17 padlocks holes in group lock box lid.
- Large size: Storage compartment holds approx. 125 padlocks. 34 padlocks holes in group lock box lid.

Order Reference	Description	Colour	Height (mm)	Width (mm)	Depth (mm)	Quantity
105716	Small metal lock box	Red	162.00	300.00	67.70	1
105717	Large metal lock box	Red	229.00	381.00	229.00	1
				ך		





DOILD

Ultra compact lock box

Description

Order

Reference

149173

149174

149175

149172

149176

- · Easy portability and toolbox/bag fit with durable, compact design
- Simple storage with wall-mount bracket and releasing push lock (reverse push lock for added security)

Height

(mm)

144.78

144.78

144 78

144.78

144.78

Colou

Red

Red

Red

Red

Red

Width

(mm)

101.60

101 60

101.60

101.60

101.60

Depth

(mm)

68 58

68 58

68 58

68 58

68.58

· Effective group lockout with 12 lock slots

Ultra-Compact Group Lock Box

- · Efficient energy isolation with space to carry 6 padlocks inside
- Box content visibility with hinged, transparent cover
- Convenient key storage with 3 hanging hooks

Ultra-Compact Lock Box + 6 Red KA Locks

Ultra-Compact Lock Box + 6 Bed KD Locks

Ultra-Compact Lock Box + 6 Yellow KA Locks

Ultra-Compact Lock Box + 6 Yellow KD Locks



Quantit





SAFEKEY

SAFEKEY

Wall-mounted group lockout box

- · Injection moulded using Isoplast polymers for rugged durability
- · Excellent chemical and heat resistance and impossible to corrode
- Slot in front allows keys to be inserted when box is locked
- Transparent polycarbonate windows let you view content
- · Pre-drilled holes in back allow for easy wall-mounting
- Lock rails hold up to 8 padlocks (locks not included)*
- · Box comes with 6 hooks for hanging keys, locks, etc, inside box

Order Reference	Description	Colour	Height (mm)	Width (mm)	Depth (mm)	Quantity
050938	Plastic Lock Box	Red	157.48	101.60	139.70	1
050939	Extra Hooks	Black	-	-	-	12

* If using cable padlocks, the cable will need to fit through two holes to secure. Therefore only 4 padlocks can be applied.

Wall-mounted metal group lockout box

- Made of durable, powder-coated steel with key slot on top
- · Includes clear Lexan window that slides out when locks are removed
- · Comes with key pegs and ID labels to simplify key management
- · Pre-drilled holes and hardware included for quick mounting

Order Reference	Description	Height (mm)	Width (mm)		Max number of padlocks applied	Quantity
105714	Small metal wall lock box	178.00	203.00	57.15	7	1
105715	Large metal wall lock box	178.00	406.00	57.15	12	1



Lock boxes SafeKey compatible

Portable/wall group lockout box

- Made of yellow powder-coated metal
- Can be used alone or in combination with Industrial Strength Lockout Station
- Accommodates 8-10 locks (depending on lock size)

Order Reference	Description	Material	Colour	Height (mm)	Width (mm)	Depth (mm)	Quantity
046134	PRINZING Portable / Wall Group Lockout Box	Mild Sheet Steel	Yellow	151.00	354.50	73.40	1
	Consult the technical						





SlimView group lock box

- Efficient and easy to use thanks to a slim design with pre-cut mounting holes and transparent door
- · Easily carry up to 12 padlocks with built-in padlock & key hangers
- · Safe key deposit that can be locked with up to 12 padlocks
- · Padlocks sold separately

Order Reference	Description	Material			Width (mm)		Quantity
150505	SlimView Group Lock Box	Heavy Duty Steel with	Red & Transparent	153.80	266.83	79.06	1
		Polycarbonate Cover					

Lock boxes SafeKey compatible



Group lockout centre

- Apply a padlock to the key box to lock out multiple sources of energy controlled by the padlock keys inside the box
- Not designed to prevent forced entry

Order Reference	Description	Material	Colour	Height (mm)	Width (mm)	Depth (mm)	Quantity
800117	Group Lockout Centre - 3 hooks	Acrylic	Red	150.00	150.00	80.00	1
800116	Group Lockout Centre - 8 hooks	Acrylic	Red	195.00	305.00	64.00	1
800127	Group Lockout Centre - 18 hooks	Acrylic	Red	195.00	406.00	64.00	1





Enclosed padlock storage modules

Provides safe storage and controls access to padlocks.

- · Constructed of plastic with lockable, transparent acrylic doors
- Each metal hook can hold 2 locks
- Two sizes available for holding 16 or 40 padlocks
- · Padlocks sold separately

Order Reference	Description	Colour	Height (mm)	Width (mm)	Depth (mm)	Quantity
065240	Enclosed Padlock Storage Modules	White	381.00	381.00	88.90	1
065241	Enclosed Padlock Storage Modules	White	762.00	381.00	88.90	1

Padlock control centre

- · Each nickel coated metal hook is large enough to hold two locks (not included)
- · Two keys provided for cabinet lock

Order Reference	Description	Material	Colour	Height (mm)	Width (mm)	Depth (mm)	Quantity
800118	Padlock Control Centre - 18 hooks	Powder-coated Steel	Red	394.00	457.00	50.00	1
800119	Padlock Control Centre - 8 hooks	Powder-coated Steel	Red	254.00	305.00	50.00	1

Combined lockout & lock box station • Powder-coated metal yellow cabinet · Lockout safety tips printed on inside of door · Lock box attaches to bottom of cabinet, accomodates 8-10 locks (depending on size) • Comes with one adjustable shelf (extra shelves available) · Lockout cabinet is capable of being locked closed and can easily be wall mounted using pre-drilled holes in back • Cabinet dimensions: (H) 406 x (W) 355 x (D) 152 mm Group • Lock box dimensions: (H) 152 x (W) 381 x (D) 76 mm Lockout Order Width Height Depth Reference Description Material Coloui (mm) Quantity (mm) (mm) Empty lockout station also 099708 355 60 Combined Lockout & Lock Box Powder-coated Metal Yellow 558 80 152.40 1 supplied separately See page 74 Station w/ Components

Components include: 1 - 120V Snap-on Breaker Lockout, 1 - 120/227 V Clamp-on Breaker Lockout, 1 - 480-600 V Clamp-on Breaker Lockout,

1 - Universal Multi-pole Breaker Lockout, 1 - Oversized Breaker Lockout, 1 - Cleat for 120/277 V Clamp-on Lockout, 1 - Cleat for 480/600 V Clamp-on Lockout,

1 - Wall Switch Lockout, 1 - 110 V Plug Lockout, 1 - 3-in-1 Plug Lockout, 1 - 25 - 64 Gate Valve Lockout and 1 - 25.40 - 165.10 Adjustable Gate Valve Lockout

Portable padlock station

- · Holds up to 10 padlocks, 6 lockout hasps and 10 tags
- · Made from polypropylene: light and rustproof
- Pre-drilled holes: easy to mount on wall
- · Station is supplied without contents

Order Reference	Description	Material	Colour	•	Width (mm)	Depth (mm)	Quantity
811218	Portable Padlock Station	Polypropylene	Yellow	432.00	337.00	64.00	1



Padlock stations

- · Steel padlock holder with red plastic coating
- · Small holder allows up to 4 padlocks while large holder allows up to 24 padlocks

Order Reference	Description	Material	Colour	Height (mm)	Width (mm)	Depth (mm)	Quantity
800121	Large Padlock Station	14 gauge steel with plastic coating	Red	76.00	406.00	31.00	1
800120	Small Padlock Station	14 gauge steel with plastic coating	Red	57.00	76.00	31.00	1
				CK S	STA Î	TIO	

Lockout kits

1

Brady offers a range of well-equipped lockout tagout kits. The kits are designed to help workers to establish and effective and safe lockout programme and to help them comply with company lockout procedures and health and safety regulations. The range consists of several different Lockout Tagout kits, where each kit has been designed with a different need in mind.

See our lockout tagout kits from page 67 onwards or contact us to create your customised kits.



Remember - an effective lockout procedure saves time, saves money and saves lives!









Lockout devices

Brady offers a comprehensive line of Lockout devices for both electrical and

mechanical risk lockout.

- **Cable lockout devices**
- 44 SAFELEX™ universal cable lockout device 44 All purpose cable lockout
- 45 Original cable lockout
- 45 Mini cable lockout
- 45 Universal valve lockout 46 PRO-LOCK II cable lockout device
- 46 Scissor-Lok lockout device
- 46 Brady cable lockout device
- 46 Double loop cable

47 Universal valve lockout

- **Ball valve lockouts**
- 48 Perma-mount[™] ball valve lockout
- 48 Ball valve lockout
- 48 Brady ball valve lockout
- 48 Non-conductive ball valve lockout
- Gate valve lockouts
 - 49 Standard gate valve lockout
 - 50 Collapsible gate valve lockouts
 - 50 Adjustable gate valve lockout

Butterfly valve lockouts

- 51 Brady butterfly valve lockout
- 51 Universal valve lockout
- 51 Butterfly valve lockout
- 51 Pull handle butterfly valve lockout
- **Pipe blind lockout**
- 52 Pipe blind lockout 52 Plug valve/drinking fountain lockout
- Gas and airline lockouts
 - 53 Plug valve lockout
 - 53 Cylinder tank lockout
 - Gas cylinder lockout 53
 - 53 SMC airline regulator
 - 53 Pneumatic quick-disconnect lockout

Electrical risk

- 54 Miniature circuit breaker lockout
 54 EZ Panel Loc™ system
- 55 TAGLOCK[™] circuit breaker securing devices
- 56 480-600V breaker lockout
- 56 Universal multi-pole breaker lockout
- 56 Economy multi-pole breaker lockout
- 56 Single pole circuit breaker lockout
- "No-hole" circuit breaker lockout 57
- 57 Oversized breaker lockout device
- 57 Fuse lockout
- 58 Fuse lockout insulation plugs
- 58 3-in-1 electrical plug lockout
- 58 Lockout devices for plug connections
- 58 Stopower™ plug lockouts
- 59 Hubbell plugout for industrial plug connections
- 59 Large electrical/pneumatic lockout
- 59 Lockout bag
- 60 Twist and Secure[™] push button & e-stop covers
- 60 Push button lockouts
- Wall switch lockouts 61
- 61 Fuse blockout devices
- AC sensors 61
- BatteryBlock power connector lockout 61
- 62 Confined space safety covers

Cable lockout devices





SAFELEX[™] universal cable lockout device

Secure multiple energy disconnects with versatile group lockout hasp.

- · Safety hasp-shaped body clearly identifies the equipment lockout application
- · Lightweight for easy handling, carrying, operation and storage
- · Versatile to lock out multiple electrical or valve energy isolation points
- · Effectively lock out diverse shutoff configurations
- · Complete the lockout by securing 1 to 6 safety padlocks to the locking body
- Cable can be tightened to remove slack even when locked
- Designed to withstand a wide range of environmental conditions

Order Reference	Description	Cable Length (m)	Cable Diameter (mm)	Cable Material	Colour	Max. Shackle Diameter (mm)	Quantity
145554	SafeLex Universal Cable Lockout Device - 1 m Sheathed Steel Cable	1.00	4.10	Sheathed steel cable	Red & Black	9.53	1
145550	SafeLex Universal Cable Lockout Device - 2 m Nylon Cable	2.00	4.10	Nylon	Red & Black	9.53	1
145553	SafeLex Universal Cable Lockout Device - 2 m Sheathed Steel Cable	2.00	4.10	Sheathed steel cable	Red & Black	9.53	1
145549	SafeLex Universal Cable Lockout Device - 3 m Nylon Cable	3.00	4.10	Nylon	Red & Black	9.53	1
145552	SafeLex Universal Cable Lockout Device - 3 m Sheathed Steel Cable	3.00	4.10	Sheathed steel cable	Red & Black	9.53	1
145551	SafeLex Universal Cable Lockout Device - 5 m Sheathed Steel Cable	5.00	4.10	Sheathed steel cable	Red & Black	9.53	1





All purpose cable lockout

The ergonomic, hand-fitted body makes it easy to tighten the cable. Can be used to lock out valves, disconnect switches, circuit breakers and more.

- Locks out multiple control points with a single device = reduced equipment costs
- · Interchangeable cables, select the best type suited for the job
- High portability, a built-in eyelet helps keep the cable neatly coiled, prevents loose ends from dangling and causing a hazard when in use
- Body withstands chemicals and corrosion
- 4 Padlocks can be applied





Order Reference	Description	Material	Cable Length (m)	Cable Diameter (mm)	Colour	Max. Shackle Diameter (mm)	Min. Shackle Clearance (mm)	Quantity
050941*	All Purpose Cable Lockout with Non-Conductive Nylon Cable	Glass-filled Polyurethane Polymer & Glass- filled Nylon & Non-Conductive Nylon	2.44	4.33	Red	7.00	20.00	1
050943	All Purpose Cable Lockout with Vinyl Coated Metal Cable	Glass-filled Polyurethane Polymer & Glass- filled Nylon & Vinyl Coated Metal	2.44	4.76	Red	7.00	20.00	1
050944	All Purpose Cable Lockout without cable	Glass-filled Polyurethane Polymer & Glass- filled Nylon	-	-	Red	7.00	20.00	1

*This product meets the ATEX Equipment Directive.

Additional Cables

Order Reference	Description	Cable Length (m)	Colour	Diameter (mm)	Quantity
050945	Non-Conductive Nylon Cable - 2.44 m	2.44	Red	4.33	1
050947	Vinyl Coated Metal Cable - 2.44 m	2.44	Red	4.76	1
813642	Vinyl Coated Metal Cable - 3.00 m	3.00	Red	4.00	1
050948	Non-Conductive Nylon Cable - 3.65 m	3.65	Red	3.18	1
050950	Vinyl Coated Metal Cable - 3.65 m	3.65	Red	4.76	1
050951	Non-Conductive Nylon Cable - 4.10 m	4.10	Red	4.33	1
050954	Non-Conductive Nylon Cable - 5.10 m	5.10	Red	4.33	1




Cable lockout devices

Original cable lockout

Brady's original, patented cable lockout device is perfect for your difficult lockout situations such as large gate valves or oversized devices.

- Simply squeeze device to tighten cable, insert your padlock to secure the handle and you're done!
- Body is made of impact modified nylon
- Available in several colours
- Comes with galvanised steel cable (non-coated)

Order Reference	Description	l.	Colour	Height (mm)	Width (mm)	Cable Length (m)	Cable Diameter (mm)	Quantity
045191	Original Cable Lockout		Blue	182.70	72.00	1.80	3.20	1
045192	Original Cable Lockout		Yellow	182.70	72.00	1.80	3.20	1
065318	Original Cable Lockout	۲	Red	182.70	72.00	1.80	3.20	1
065319	Additional Cable		Silver	-	-	1.80	3.20	1
065320	Additional Cable		Silver	-	-	3.00	3.20	1



Mini cable lockout

Fits in the palm of your hand and is easily stowed away in your toolbox! One device for both electrical and mechanical lockout applications saves time and money.

- Locks out valves as well as disconnected switches and circuit breakers
- · Cable stored internally: works just like a tape measure, prevents cable from getting tang
- Push-button self-winding mechanism automatically holds cable tight
- Comes with vinyl-coated steel cable or non-conductive nylon cable
- . The sheathed metal cable provides extra strength for getting a tight fit on valves and levers
- Superior chemical, corrosion and temperature resistance
- 6 Padlocks can be applied



LOCKER LO			
1			T
getting tangled	(internet	3	
lves and levers	<u>.</u>	2 1	t,
			Ralk

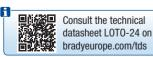
Order		Cable	Diameter	Depth	Max. Shackle	Min. Shackle	Cable Diameter	
Reference	Description	Length (m)	(mm)	(mm)	Diameter (mm)	Clearance (mm)	(mm)	Quantity
050940	Mini Cable Lockout with steel cable	2.44	100.00	45.00	7.00	20.00	1.60	1
051442*	Mini Cable Lockout with nylon cable	2.44	100.00	45.00	7.00	20.00	1.60	1

*This product meets the ATEX Equipment Directive.

Universal valve lockout

Lockout gate valves using the cable attachment with the universal valve lockout.

- Locks out valves in open and closed positions
- Flexible modular system
- Made from industrial-grade steel and nylon for rugged durability, chemical and corrosion resistance
- · Open-ended clamp fits over closed rings, wide handles







Order			Max. Handle	Max. Valve Handle	Max. Shackle	Min. Shackle	
Reference	Description	Colour	Thickness (mm)	Width (mm)	Diameter (mm)	Clearance (mm)	Quantity
050899	Large Universal Valve Lockout Base Clamping Unit	Red	27.94	40.64	9.00	20.00	1
050924	Small Universal Valve Lockout Base Clamping Unit	Red	15.24	25.40	9.00	20.00	1
051395	Cable attachment with 2.44 metre sheathed cable.	Red	-	-	-	-	1

Cable lockout devices







PRO-LOCK II cable lockout device

This is a complete isolation safety system, ideal for securing valves or industrial machinery and can only be opened and locked by using a special operating tool (to be ordered separately).

- Polypropylene Moulding & Stainless Steel
- UV Stabilised
- Temperature resistance range: -50 °C to 55 °C
- Vinvl coated cable
- Other cable lengths are available upon request.



Order Reference	Description	Colour	Cable Length (m)	Cable Diameter (mm)	Max. Shackle Diameter (mm)	Min. Shackle Clearance (mm)	Diameter (mm)	Quantity
225203	Pro-Lock device with cable	Red	1.50	3.50	6.50	20.00	50.00	1
225204	Pro-Lock device with cable	Green	1.50	3.50	6.50	20.00	50.00	1
225205	Pro-Lock device with cable	 Yellow 	1.50	3.50	6.50	20.00	50.00	1
225206	Operating tool	Red	-	-	-	-	-	1
225207	Operating tool	 Green 	-	-	-	-	-	1
225208	Operating tool	 Yellow 	-	-	-	-	-	1

Scissor-Lok lockout device

Locks out multiple gate valves simultaneously. Secures power cords, freestanding equipment, tanks, cylinders or safety guards.

- Made of heavy-duty chemical resistant nylon
- Available with vinyl coated cable
- 3 padlocks can be applied. When using own cable, the outside diameter must be 4.76 mm or less

The cable and device can be combined in several ways (see examples).



Order Reference	Description	Cable Length (m)	Colour	Max. Shackle Diameter (mm)	Min. Shackle Clearance (mm)	Quantity
236921	Scissor Lok Device with Cable	0.91	Yellow	7.00	19.05	1
236922	Scissor Lok Device with Cable	3.04	Yellow	7.00	19.05	1



datasheet LOTO-41 on bradyeurope.com/tds



Locks out gate valves, gas cylinders, electrical devices and more!

- Comes with steel cable and a unique hasp lockout device
- 6 padlocks can be applied.
- Service temperature from -20 °C to 80 °C



Order Reference	Description	Cable Length (m)	Cable Diameter (mm)	Colour	Max. Shackle Diameter (mm)	Min. Shackle Clearance (mm)	Quantity
800112	Cable Lockout Device with Cable	1.80	4.76	Red	8.00	15.00	1
800113	Additional Cable	1.80	4.76	Red	-	15.00	1
800114	Cable Lockout Device with Cable	3.00	4.76	Red	8.00	15.00	1
800115	Additional Cable	3.00	4.76	Red	-	15.00	1



Double loop cable

Double looped cable lockout devices are perfect in any situation that requires a flexible lockout device and a visual deterrent.

- Ideal for locking out large valves in many different industries
- Lightweight alternative to large, heavy chains
- Comes in four lengths to ensure a secure fit •

Order Reference	Cable Length (m)	Diameter (mm)	Material	Colour	Quantity
131063	0.61	4.76	Plastic Coated Steel Cable	Red	1
131064	1.22	4.76	Plastic Coated Steel Cable	Red	1
131065	1.83	4.76	Plastic Coated Steel Cable	Red	1
131066	2.44	4.76	Plastic Coated Steel Cable	Red	1



Universal valve lockout

Universal valve lockout

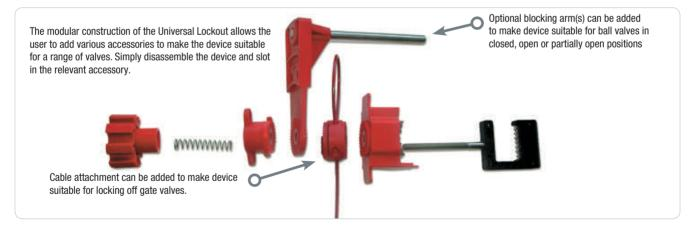
The universal lockout device is a modular system which enables you to lock out valves of different types and sizes. No other device offers such flexibility and security. There are two sizes available - large and small.

- · Modular system makes your investment economical and flexible
- · Can be used to lock out large levers, T-handles and other hard-to-secure mechanical devices
- · Open-ended clamp fits over closed rings and wide handles
- · Locks out valves in open and closed positions
- Made from glass filled nylon for rugged durability, chemical and corrosion resistant



• 2 padlocks can be applied

Order Reference	Description	Max. Handle Thickness (mm)	Max. Valve Handle Width (mm)	Max. Shackle Diameter (mm)	Min. Shackle Clearance (mm)	Cable Length (m)	Cable Diameter (mm)	Quantity
050899	Large Universal Valve Lockout Base Clamping Unit	27.94	40.64	9.00	20.00	_	_	1
050924	Small Universal Valve Lockout Base Clamping Unit	15.24	25.40	9.00	20.00	-	_	1
051388	Large Universal Valve Lockout w/ Nylon Cable & Blocking Arm	27.94	40.64	9.00	20.00	2.44	3.25 mm	1
051390	Small Universal Valve Lockout w/ Nylon Cable & Blocking Arm	15.24	25.40	9.00	20.00	2.44	3.25 mm	1
051392	Large Universal Valve Lockout w/ Sheathed Cable & Blocking Arm	27.94	40.64	9.00	20.00	2.44	3.25 mm	1
051394	Small Universal Valve Lockout w/ Sheathed Cable & Blocking Arm	15.24	25.40	9.00	20.00	2.44	3.25 mm	1
051395	Cable attachment with 2.44 metre sheathed cable. Cable diameter 3.25 mm	-	-	-	-	2.44	3.25 mm	1
065402	Small Blocking Arm	-	-	-	-	-	-	1
065403	Large Blocking Arm	-	-	-	-	_	-	1
065400	Small Universal Valve Lockout Base + Arm	15.24	25.40	9.00	20.00	-	-	1
065401	Large Universal Valve Lockout Base + Arm	27.94	40.64	9.00	20.00	_	_	1





Clamp attaches to butterfly valve lever, preventing trigger handle from being squeezed. Valve cannot be repositioned



Use blocking arm to lock out quarter-turn ball valves



Use cable attachment to lock out gate valves



Use two blocking arms to lockout 3-, 4- or 5-way valves, or to lock valves in the throttled position for operational control

Ball valve lockouts





Perma-mount[™] ball valve lockout

These Lockout Devices keep your critical valves ready for correct lockout. Retrofit lockout devices stay permanently in place at the point of need.

- · Eliminate the need to choose and carry the correct devices for each lockout event
- · Securely retain the operating handle in the 90° fully-closed position
- Two sizes fit the full range of 1 to 10 cm diameter ball valves
- Designed to withstand a wide range of environmental conditions

Order Reference	Description	Material	Width (mm)	Height (mm)	Quantity	7
121541	Perma-mount™ Ball Valve Lockout, Large size	Metal	92.20	162.80	1	1_
121540	Perma-mount [™] Ball Valve Lockout, Small size	Metal	55.90	108.20	1	





Ball valve lockout

Versatile and easy-to-use device. The two halves of the device encompass the ball valve lever to secure it from inadvertent activation of the valve.

- Small device locks out valves in open and closed position for pipes from 14.50 52.50 mm diameter
- · Large device locks out valves in closed position for pipes from 50 200 mm diameter
- · Versatile and easy-to-use
- Made from Ultra-tough Polypropylene
- Service temperature from -20 °C to 80 °C

	Consult the technical
	datasheet LOTO-22 on
- Dark	bradyeurope.com/tds

Order Reference	1	Colour	Pipe Diameter (mm)	Max. S Diamet	hackle :er (mm)	Min. Shackle Clearance (mm) Quar	ntity
Small								
800110*		Red	14,50 - 52,50	7.24		38.00	1	
805847		Blue	14,50 - 52,50	7.24		38.00	1	
805848		Green	14,50 - 52,50	7.24		38.00	1	
805849	•	Yellow	14,50 - 52,50	7.24		38.00	1	
Large								
800111		Red	50.00 - 200.00	7.24		38.00	1	
805850		Blue	50.00 - 200.00	7.24		38.00	1	
805851		Green	50.00 - 200.00	7.24		38.00	1	
805852		Yellow	50.00 - 200.00	7.24		38.00	1	

*This product meets the ATEX Equipment Directive.

Brady ball valve lockout

Brady ball balve lockouts are the ideal tool for securing your quarter-turn angled ball valves in the OFF position.

- · Fits virtually any valve lever up to 76 mm
- · Available in 2 sizes
- Service Temperature from -30 °C to 120 °C

	da	tasheet L	technical .0T0-23 on e.com/tds	
Min. Shackle Clearance (m		# of Holes	Quantity	
25.00		0	1	

Order			Max. Handle	Max. Valve Handle	Size valve	Max. Shackle	Min. Shackle	# of	
Reference	Description	Material	Thickness (mm)	Width (mm)	lever (mm)	Diameter (mm)	Clearance (mm)	Holes	Quantity
065666*	Small Brady Ball Valve Lockout	Nylon	7.62	30.48	6 - 25	7.00	25.00	8	1
065692	Small Brady Ball Valve Lockout	Steel	6.92	30.48	6 - 25	9.53	19.00	6	1
065669	Large Brady Ball Valve Lockout	Steel	12.70	53.34	32 - 76	7.00	19.00	15	1
065693	Large Brady Ball Valve Lockout	Steel	12.70	48.26	32 - 76	9.53	19.00	7	1

*This product meets the ATEX Equipment Directive.



Non-conductive ball valve lockout

Intuitive and easy to place safety device.

- Locks quarter-turn ball valves in OFF position
- Made from strong polypropylene plastic, resistant to cracking, abrasion and chemical products
- Resistant to extreme temperature -46 °C to 183 °C

Order Reference	Description	Colour	Height (mm)				Min. Shackle Clearance (mm)	Quantity
225340	Non-Conductive Ball	Red	125.00	95.00	190 - 250	7.00	20.00	1

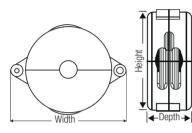
Gate valve lockouts

Standard gate valve lockout

The easiest device that fits your gate valve.

- Locks out gate valves with different hand wheel diameters
- Made of durable polypropylene superior impact & chemical resistance
- Withstands temperatures from -20 °C to 150 °C
- Available in several sizes and colours
- Colours allow a coding. Transparency allows instant visibility on the valve colour and status.
- · Padlock can be applied

Comes with danger labels in English, Spanish and French



Order Reference	Hand Wheel Diameter (mm)	Height (mm)	Width (mm)	Depth (mm)	Max. Shackle Diameter (mm)	Min. Shackle Clearance (mm)	Quantity
Blue							
065585	25 - 64	80.00	120.10	35.90	9.53	19.00	1
065586	64 - 127	141.70	184.80	50.60	9.53	19.00	1
065587	127 - 165	181.00	224.10	60.40	9.53	19.00	1
065588	165 - 254	276.20	318.30	76.20	9.53	19.00	1
065589	254 - 330	363.50	405.10	76.20	9.53	19.00	1
Green							
065595	25 - 64	80.00	120.10	35.90	9.53	19.00	1
065596	64 - 127	141.70	184.80	50.60	9.53	19.00	1
065597	127 - 165	181.00	224.10	60.40	9.53	19.00	1
065598	165 - 254	276.20	318.30	76.20	9.53	19.00	1
065599	254 - 330	363.50	405.10	76.20	9.53	19.00	1
Red							
065560*	25 - 64	80.00	120.10	35.90	9.53	19.00	1
065561*	64 - 127	141.70	184.80	50.60	9.53	19.00	1
065562*	127 - 165	181.00	224.10	60.40	9.53	19.00	1
065563*	165 - 254	276.20	318.30	76.20	9.53	19.00	1
065564*	254 - 330	363.50	405.10	76.20	9.53	19.00	1
Transparent	t						
145581	25 - 64	80.00	120.10	35.90	9.70	19.00	1
145582	64 - 127	141.70	184.80	50.60	9.70	19.00	1
145583	127 - 165	181.00	224.10	60.40	9.70	19.00	1
145584	165 - 254	276.20	318.30	76.20	9.70	19.00	1
145585	254 - 330	363.50	405.10	76.20	9.70	19.00	1
Yellow							
065590	25 - 64	80.00	120.10	35.90	9.53	19.00	1
065591	64 - 127	141.70	184.80	50.60	9.53	19.00	1
065592	127 - 165	181.00	224.10	60.40	9.53	19.00	1
065593	165 - 254	276.20	318.30	76.20	9.53	19.00	1
065594	254 - 330	363.50	405.10	76.20	9.53	19.00	1





For the transparent device, consult the technical datasheet LOTO-78 on bradyeurope.com/tds





For the coloured device, consult the technical datasheet LOTO-7 on bradyeurope.com/tds

*This product meets the ATEX Equipment Directive.



Why use different colours

- Valves in open or closed position:
- Indicate risk levels:
- Indicate substances flowing through a valve:
- Indicate different maintenance teams:

Red = open / Green = closed Red = high risk / Blue = low risk Yellow = gas / Green = water Red = electricians / Blue = mechanics

Collapsible gate valve lockouts

Safely lock out gate valves from 76 up to 457 mm with the collapsible gate valve lockout.



Brady's collapsible gate valve design provides secure lockout for a wider range of valves, with the use of fewer devices. These covers easily rotate around valve handles to the fully engaged position, while also folding into smaller sizes for easy storage on maintenance carts and in lockout kits.

- Rugged, injection moulded styrene construction that can withstand harsh outdoor conditions
- Up to two padlocks can be attached directly on the collapsible gate valve lockout, and even more padlocks can be added to safeguard larger maintenance teams by using Brady's Lockout/Tagout safety hasp
- Easy to apply: rotates around valves and fully covers them to make them inoperable
- Easy to store and carry: folds to 1/3 of its full size
- Flexible: 3 size variations can lock valves ranging from 76 mm up to 457 mm
- Withstands temperatures from -40 °C to +100 °C
- Unique knockout centre accommodates OS & Y or "rising stem" valves

Comes with danger labels in English, Spanish and French

Order Reference	Hand Wheel Diameter (mm)	Height (mm)	Depth (mm)	Diameter (mm)	Max. Shackle Diameter (mm)	Min. Shackle Clearance (mm)	Quantity
148648	76 - 178	189.00	78.70	229.40	9.53	12.70	1
148647	178 - 330	346.20	101.10	374.00	9.53	12.70	1
148646	330 - 457	472.70	101.10	500.40	9.53	12.70	1



Consult the technical datasheet LOTO-81 on bradyeurope.com/tds

> Brady Collapsible Gate Valve Lockouts for 178 - 330 mm diam.

Brady Collapsible Gate Valve Lockouts for 76 - 178 mm diam.







Adjustable gate valve lockout

One device for most gate valves!

It replaces 3 conventional gate valve lockouts to reduce your costs.

- Adjusts to fit gate valves from 2.5 to 16.5 cm
- Durable polypropylene
- Resistant to extreme temperature changes from -20 °C to 80 °C
- 3 padlocks can be applied

Order Reference	Description	Height (mm)	Width (mm)	Max. Shackle Diameter (mm)	Min. Shackle Clearance (mm)	Quantity
064057	Adjustable Gate Valve Lockout Consult the techr datasheet LOTO-	70 on	209.00	9.40	20.00	1
	bradyeurope.com	/tds	J			

Butterfly valve lockouts

Brady butterfly valve lockout

Ideal to lock a butterfly valve in the OFF position

- Can be used to lock a butterfly valve in the OFF position by clamping down on the handle so that it may not be engaged or moved
- Available in two sizes

Order Reference	Description	Specification	Colour	Quantity
121504	Butterfly Valve Lockout - Small	For valve handle thicknesses of 3.2 mm to 63.5 mm	Red	1
121505	Butterfly Valve Lockout - Large	For valve handle thicknesses of 50.8 mm to 102 mm	Red	1

Universal valve lockout

Use the universal valve lockout for locking out butterfly valves!

- The clamp attaches to the butterfly valve lever, preventing the trigger handle from being squeezed
- The valve cannot be repositioned
- Rugged durability, chemical and corrosion resistance
- 2 padlocks can be applied







Consult the technical datasheet LOTO-71 on bradyeurope.com/tds



Order			Max. Shackle	Min. Shackle	Max. Valve Handle	Max. Handle	
Reference	Description	Colour	Diameter (mm)	Clearance (mm)	Width (mm)	Thickness (mm)	Quantity
050899	Large Universal Valve Lockout Base Clamping Unit	Red	9.00	20.00	40.64	27.94	1
050924	Small Universal Valve Lockout Base Clamping Unit	Red	9.00	20.00	25.40	15.24	1

Butterfly valve lockout

Created to secure your butterfly valve efficiently!

- Made of strong polypropylene plastic
- Fully dielectric (non-conductive)
- · Highly resistant to cracking and abrasion
- Highly resistant to solvents and other chemical products
- Resistant to extreme temperature changes from -46 °C to 183 °C
- 2 padlocks can be applied
- Available in several colours

Order Reference	Description	Colour	Max. Shackle Diameter (mm)	Min. Shackle Clearance (mm)	Height (mm)	Length (mm)	Width (mm)	Quantity
256960	Butterfly Valve Lockout	Red	8.00	25.00	70.00	305.00	102.00	1

Pull handle butterfly valve lockout

Stop using ill-fitting, incorrect or unwieldy two-piece devices to lock out your pull handle valves. Get a safer solution that fits better and stays in place – the Pull-handle Butterfly Valve Lockout.

- Exclusive, anti-pivot lockout device fits the full range of pull handle valve sizes, from 12.70 mm to 203.80 mm diameter
- · A convenient, one-piece design that stays together whether in use or in storage
- · Holds up to four worker padlocks
- Secures the valve handle in any desired position, from fully closed, to partially or fully open
- 4 padlocks can be applied.

Order Reference	Description	Colour	Max. Shackle Diameter (mm)	Height (mm)	Width (mm)	Depth (mm)	Quantity
170220	Pull Handle Butterfly Valve Lockout	Red	8.00	53.80	217.50	97.10	1





Pipe blind lockout

Safe blind lockout for the widest range of pipes





The pipe blind lockout device can be applied to the widest range of pipes to easily and temporarily lock pipe blinds in place. With the pipe blind lockout, users can avoid the release of gas, steam and hazardous liquids while pipe maintenance is still ongoing.

Increased safety and compliance

The pipe blind lockout can provide a very visual, physical barrier that acts as a deterrent for touching pipe blinds while maintenance is ongoing. When used with a properly installed pipe blind, the lockout device and a padlock reduces the risk of accidental release of pipe contents. This enables companies to increase workplace safety and also improve compliance with EU Guidelines 89/655 and the European Norm 1037.

Non-sparking material

- The pipe blind lockout has been UL tested for ISO 80079-36:2016 Explosive Atmospheres and falls within the parameters of the norm.
- . The device is built out of heavy duty 304 stainless steel with rugged, cast aluminium locking bars with a powder coated polyester finish.

Widest range of pipes

- With 3 sizes to choose from, Brady's pipe blind lockout is applicable on the widest range of pipes, including all pipe diameters from 13.20 mm to 1219.20 mm.
- The device's extendable locking arm enables users to optionally lock not 1, but 2 pipe bolt sets for additional security.
- Up to 4 workers can apply a padlock directly on the device.
- · The device can be used for standard and recessed bolts.



datasheet

Order Reference	149228	149229	149230		
Description	Pipe Blind Lockout Device - Small	Pipe Blind Lockout - Medium	Pipe Blind Lockout - Large	1	
Recommended Nut Diameter	13.00 - 19.00 mm	23.00 - 32.00 mm	35.00 - 48.00 mm		Concult the
Max. Nut Diameter	35.00 mm	57.00 mm	84.00 mm		Consult the
Hand Wheel Diameter (mm)	13 - 76	76 - 355	355 - 1219		technical datashe
Pipe Flange Thickness Range	41.00 - 206.00 mm	95.00 - 286.00 mm	205.00 - 464.00 mm		
Max. Shackle Diameter (mm)	7.00	7.00	7.00		LOTO-90 on
Min. Shackle Clearance (mm)	19.05	19.05	19.05		
Height (mm)	106.00 mm	127.00 mm	154.00 mm	www.bra	dyeurope.com/tds
Length (mm)	371.00 mm	447.00 mm	625.00 mm		
Width (mm)	70.00 mm	114.00 mm	168.00 mm		
Min Maks. Çalışma Sıcaklığı °C	C -40 °C - 90 °C	-40 °C - 90 °C	-40 °C - 90 °C		

Increase safety and compliance with the pipe blind lockout applicable on the widest range of pipes. Get started today at: www.bradyeurope.com/PipeBlindLockout

Plug valve/drinking fountain lockout

With this innovative device you can cover the spout of most drinking fountains to prevent use, and keep hands off a high-touch area

- Keep the water flowing on bottle-filling stations connected to the fountain so people can stay hydrated
- Lock out standard plug valves with a stem diameter ranging from 9.53 mm to 63.50 mm when pandemic concerns are over.

Order Reference	Specification	Material	Max. Shackle Diameter (mm)		Diameter (mm)	Quantity
113233	Base Cover Plug Valve Lockout 53.98 mm	Polypropylene	9.40	101.60	119.63	1





ĭ

Gas and airline lockouts

Plug valve lockout

Effective fit for difficult-to-secure plug valves

- Durable and tamper-resistant
- Compact in size and easy to use
- Several sizes to fit most 25 to 203 mm diameter manually-actuated plug valves.
- Service temperatures -20 °C to 80 °C
- 1 padlock can be applied





Order		u	Max. Shackle	Heiaht	Diameter		A		
Reference	Specification	Material	Diameter (mm)	(mm)	(mm)	Quantity			Consult the technical
113231	Base Cover Plug Valve Lockout 22.23 mm	Polypropylene	9.30	76.20	81.40	1			datasheet LOTO-52 on
113232	Base Cover Plug Valve Lockout 34.93 mm	Polypropylene	9.30	76.20	81.40	1		内和4 4	
113233	Base Cover Plug Valve Lockout 53.98 mm	Polypropylene	9.30	101.60	119.60	1		目的方法感	bradyeurope.com/tds
113234	Base Cover Plug Valve Lockout 63.50 mm	Polypropylene	9.30	101.60	119.60	1			

Cylinder tank lockout

Rugged polystyrene plastic device used to lockout cylinder tanks, including propane tanks on fork lift trucks and stand-alone propane tanks.

- · Designed to fit in tight spaces
- Valve stem hole is 31.5 mm in diameter
- 2 padlocks can be applied.

Order		1	Max. Shackle	Min. Shackle	
Reference	Description	Colour	Diameter (mm)	Clearance (mm)	Quantity
046139	Cylinder Tank Lockout	Red	6.50	20.00	1

Gas cylinder lockout

No need to match your lockout device to varying diameters and threads of cylinder caps.

- · Prevents access to the main cylinder valve
- · Accommodates neck rings up to 88 mm diameter
- · Install in seconds to save time
- 1 padlock can be applied

Order Reference	Description	Height (mm)	Diameter (mm)	Max. Shackle Diameter (mm)	Min. Shackle Clearance (mm)	Quantity
045629	Gas Cylinder Lockout	158.80	88.10	7.00	20.00	1

SMC airline regulator

Disables air supply to the equipment being serviced while allowing other equipment, sharing the same air supply, to stay active.

- The device regulator can be locked in ON, OFF or THROTTLED positions
- Easy Installation: remove snap cap, install lockout on regulator rod, snap replacement cap on regulator
- 1 padlock can be applied
- · Comes with lockout, cap and allen key

er equ	ipment,	sharing the	
			2



Consult the technical datasheet LOTO-51 on bradyeurope.com/tds

Order			Diameter	Max. Shackle		8		O
Reference	Description	Colour	(mm)	Diameter (mm)	Quantity			Consult the technical
064540	Intermediate Air Line Regulator for SMC Models AR3000 / NAR3000	Red	39.30	3.80	1		CALL PROP	datasheet LOTO-48 on
064539	Miniature Air Line Regulator for SMC models AR2000 / NAR2000	Red	39.30	3.80	1		回到这份条	bradyeurope.com/tds
						_		

Pneumatic quick-disconnect lockout

Isolates pneumatic energy without the expense and inconvenience of installing in-line lockout valves.

- · Device is applied to the male fitting, isolating equipment from all compressed air sources
- · Accommodates the majority of 6 mm, 9 mm and 12 mm male fittings
- Hole in centre of device allows for permanent storage on air hose and a loop on the side can be used to hang the hose and lockout device
- 1 padlock can be applied

Order		l.	Max. Shackle	Min. Shackle	
Reference	Description	Colour	Diameter (mm)	Clearance (mm)	Quantity
064221	Pneumatic Quick-Disconnect Lockout	Red	7.84	20.00	1
065645	Pneumatic Quick-Disconnect Lockout	Red	7.84	20.00	6



Electrical risk - Circuit breaker lockouts

Miniature circuit breaker lockout

A safe and effective method for locking out European Circuit Breakers as it fits most of their existing types.

- Miniature breaker lockout unique in its kind = requires NO TOOLS to install
- · The lockout easily installs with the aid of a Push Button
- . The tie-bar style lockout has a convenient thumb wheel for quick application
- Suitable for single, multi-pole and rotary breakers
- · Made from glass-filled nylon
- Available in single or six pack
- 1 padlock can be applied

Recommended to use in combination with a padlock with a minimum shackle diameter of 6 mm for added safety.

Order Reference	Description	Max. Shackle Diameter (mm)	Quantity
1 Kit / Piece			
805853	Miniature Breaker Lockout Demo Kit*	7.00	1
1 Piece / Pag	ck		
090847	Miniature Circuit Breaker Lockouts - Pin-In Standard	7.00	1
090844	Miniature Circuit Breaker Lockouts - Pin-Out Standard	7.00	1
090850	Miniature Circuit Breaker Lockouts - Pin-Out Wide	7.00	1
090853	Miniature Circuit Breaker Lockouts - Tie-Bar	7.00	1
149433	Miniature Circuit Breaker - Pin-out Wide (ABB-MS325)	8.13	1
6 Pieces / Pa	ack		
090848	Miniature Circuit Breaker Lockouts - Pin-In Standard	7.00	6
090845	Miniature Circuit Breaker Lockouts - Pin-Out Standard	7.00	6
090851	Miniature Circuit Breaker Lockouts - Pin-Out Wide	7.00	6
090854	Miniature Circuit Breaker Lockouts - Tie-Bar	7.00	6
149434	Miniature Circuit Breaker - Pin-out Wide (ABB-MS325)	8.13	6

* Kit contains 1 part of each (090874, 090844, 090850, 090853, 149433, 149514)



Consult the technical datasheet LOTO-1 on bradyeurope.com/tds



Consult the technical datasheet LOTO-26 on bradyeurope.com/tds



Consult the technical datasheet LOTO-95 on bradyeurope.com/tds



Consult the technical datasheet LOTO-25 on bradyeurope.com/tds



Consult the technical datasheet LOTO-27 on bradyeurope.com/tds

EZ Panel Loc™ system

Covers most 120V-277V breakers!

- · Works on wide range of breakers, including single- and multi-pole configurations
- · Makes use of unique lock rail system
- · Allows panel door to be closed even when lockouts are in place
- Accomodates multiple locks, facilitating group lockout activity without hasps
- · Keeps weight off the breakers, protecting delicate electrical components from damage
- · Positions locks and tags outside the panel, making sure lockout activity is clearly visible to anyone in the area

CLAM H W	AP-ON EZ	-45 on m/tds Consu datasl	neet LO	echnical TO-46 c com/tds	on 🖌	AP-ON EZ
Order Reference	Description	Depth (mm)	Width (mm)	Height (mm)	Cable Length (m)	Quantity
	Description EZ Panel Loc™ Snap-On Breaker Lockout			•		Quantity
Reference		(mm)	(mm)	(mm)	Length (m)	Quantity 1 6

065810 EZ Panel Loc™ Clamp-On Breaker Lockout 24.50 18.80 60.50 0.61 6 051256 EZ Panel Loc Lock Rails - 101.60 mm 17.78 20.32 101.60 1 065814 EZ Panel Loc Lock Rails - 101.60 mm 17.78 20.32 101.60 6 051258 EZ Panel Loc Lock Rails - 203.20 mm 17.78 20.32 203.20 1 051260 EZ Panel Loc Lock Rails - 203.20 mm 17.78 20.32 203 20 6

🚹 See page 88 for a circuit breaker compatibility chart.

Lockout device is unlocked by inserting and turning the black plastic key


1. Expose the super-bond adhesive on back of rail. Permanently affix to any location on the panel.

2. Attach the lockout device to the breaker and snap into locked position

3. Pass plastic key through lock rail and attach lock, preventing key from sliding down cable and opening lockout device

4. For group lockouts, run key through multiple loops in lock rail and apply locks. No hasps required! (Not recommended for use with multilock hasps)

5. Low-profile lockouts allow panel doors to be closed on most breaker panels.



Electrical risk - circuit breaker lockouts

TAGLOCK[™] circuit breaker securing devices

Step up safety and compliance with physically secure tagout for up to four workers.

- Quick and easy to apply with a nylon cable tie and the worker's ID tag
- Up to 4 workers can apply a nylon cable tie and their ID tag
- Compatible with GE, ITE, Sylvania, Challenger, Bryan, General Switch Co., Westinghouse, etc., breakers
- Alternatively, every model can be locked with 1 padlock
- Every TAGLOCK device is supplied with 2 nylon cable ties

TAGLOCK

Order Reference	Description	Quantity	TDS Number
148685	TagLock Circuit Breaker: Oversized Clamp-on - 25/pk	25	L0T0-84
148686	TagLock Circuit Breaker: 480/600V Clamp-on - 25/pk	25	L0T0-83
148687	TagLock Circuit Breaker: 480/600V Clamp-on - 6/pk	6	L0T0-83
148688	TagLock Circuit Breaker: Switch - 6/pk	6	L0T0-86
148689	TagLock Circuit Breaker: Snap-on	1	L0T0-87
148690	TagLock Circuit Breaker: 120/277V Clamp-on	1	L0T0-82
148691	TagLock Circuit Breaker: Oversized Clamp-on- 6/pk	6	L0T0-84
148692	TagLock Circuit Breaker: Oversized Clamp-on	1	L0T0-84
148693	TagLock Circuit Breaker: Snap-on - 6/pk	6	L0T0-87
148694	TagLock Circuit Breaker: Snap-on - 50/pk	50	L0T0-87
148695	TagLock Circuit Breaker: Multi-pole - 50/pk	50	L0T0-85
148696	TagLock Circuit Breaker: Switch	1	L0T0-86
148697	TagLock Circuit Breaker: Multi-pole - 6/pk	6	L0T0-85
148698	TagLock Circuit Breaker: 120/277V Clamp-on - 6/pk	6	L0T0-82
148699	TagLock Circuit Breaker: 120/277V Clamp-on - 50/pk	50	L0T082
148700	TagLock Circuit Breaker: Switch - 50/pk	50	L0T0-86
148701	TagLock Circuit Breaker: 480/600V Clamp-on	1	L0T0-83
148702	TagLock Circuit Breaker: Multi-pole	1	L0T0-85

Nylon Ties

Order Reference	Colour	Width (mm)	Length (mm)	Quantity
196351	Red	3.60	200.00	100
229960	Green	3.60	205.00	100
622652	Natural	4.80	190.00	100

Can be secured with cable ties and/or a safety lock

Please visit our website www.bradyeurope.com or see page 76 for a selection of tags

Consult the technical datasheets on www.bradyeurope.com/tds

Mini Tag




Models and usages :

- Clamp-on: works on wide range of single-pole and internal-trip multi-pole breakers, use thumbscrews to clamp lockout securely onto switch tongue, then pull cover over thumbscrew and lock with a nylon tie/padlock in place to prevent clamp from being loosened. Oversized, 480/600V and 120/277V models are available
- Multi-pole: works with most two or three pole breakers utilising a tie-bar, use thumbscrews to clamp lockout securely over tie-bar, then insert nylon tie/padlock to prevent clamp from being loosened
- Switch: works on wide range of breakers, including single- and multi-pole configurations and allows panel door to be closed even when lockouts are in place
- Snap-on: designed for breakers that have holes in the switch tongue, dual cavities accommodate different size switch tongues



Get started today at www.bradyeurope.com/TAGLOCK Watch the TAGLOCK video on Brady's YouTube™ channel.

Clamp-on models





480-600V breaker lockout

Perfect for locking out oversized and irregularly shaped switches.


 Self adhesive backed rails are permanently installed onto an electrical panel – simply clean panel surface and adhere – no drilling required!

Max

Min.

Max.

- Red blocking bar indicates locked "off
- · Green blocking bar indicates locked "on
- 1 padlock can be applied



Blocking Bar Holder

Switch Shackle Shackle Order Clearance Width Lenath Heiaht Diameter Reference Description Colou Quantity (mm) (mm) (mm) (mm) (mm)480-600V Breaker Lockout Kit* 090891** 20.32 6.50 20.00 150.00 1 Breaker Blocker Components - 101 mm Yellow Mounting Rails – Yellow 051264 101.60 20.32 090893 Breaker Blocker Components - 190 mm Green Blocking Bar Green 190.00 5 090892 Breaker Blocker Components - 190 mm Red Blocking Bar Red 190.00 5 051265 Breaker Blocker Components - Blocking Bar Holder 150.00 20.32 Yellow 5

*Kit includes: 2 Yellow mounting rails, 1 red blocking bar, 1 green blocking bar and 3 alcohol wipes. **This product meets the ATEX Equipment Directive.



Universal multi-pole breaker lockout

Universal multi-pole lockout works with most two or three pole breakers utilising a tie-bar.

- Compatible with GE, ITE, Sylvania, Challenger, Bryan, Westinghouse, General Switch Co. ...
- Use thumbscrews to clamp lockout securely over tie-bar, then insert lock to prevent clamp from being loosened
- Made of durable Polypropylene & Moulded Glass-filled Nylon
- 1 padlock can be applied

Order		Max. Shackle	Min. Shackle	
Reference	Description	Diameter (mm)	Clearance (mm)	Packaging
066320	Universal Multi-Pole Breaker Lockout	7.00	20.00	6
066321*	Universal Multi-Pole Breaker Lockout	7.00	20.00	1

*This product meets the ATEX Equipment Directive.

Economy multi-pole breaker lockout

Economical solution designed to fit multi-pole breakers!

- Quick and easy to apply
- 1 padlock can be applied.



Order		Max. Shackle	Min. Shackle	
Reference	Description	Diameter (mm)	Clearance (mm)	Quantity
836597	Compact Circuit Breaker Lockout	-	-	1
805814	Economy Multi-Pole Breaker Lockout	7.00	20.00	1

Single pole circuit breaker lockout

Quick and easy - just snap in place and apply a lock!

- Designed for breakers that have holes in the switch tongue
- Dual cavities accommodate different size switch tongues
- 1 padlock can be applied

Order		Max. Shackle	Min. Shackle	Width	Depth	o
Reference	Description	Diameter (mm)	Clearance (mm)	(mm)	(mm)	Quantity
836597	Compact Circuit Breaker Lockout	-	-	-	-	1
065387*	Single Pole Circuit Breaker Lockout	7.16	12.70	30.23	8.38	1
065688	Single Pole Circuit Breaker Lockout	7.16	12.70	30.23	8.38	6

*This product meets the ATEX Equipment Directive.





bradyeurope.com/tds

Electrical risk - Circuit breaker lockouts

Max

Universal mini circuit breaker lockout

Easy to apply to a wide range of circuit breakers from various manufacturers (Schneider IC60 series, Siemens 5SX21, Hager MFN716, ABB 2CDS25, ABB S202U-K50).

- · Fastened using an attached screw that is easy to handle
- · Fastening the screw pushes out a hole for a Lockout/Tagout padlock shackle
- 1 padlock can be applied

Order Reference	Description	Max. Shackle Diameter (mm)	Width (mm)	Depth (mm)	Quantity
149514	Universal Mini Circuit Breaker Lockout	7.87	12.70	63.50	1
149515	Universal Mini Circuit Breaker Lockout	7.87	12.70	63.50	6





Schneider

"No-hole" circuit breaker lockout

Works on wide range or single-pole and internal-trip multi-pole breakers.

- Use thumbscrews to clamp lockout securely onto switch tongue, then pull cover over thumbscrew and lock in place to prevent clamp from being loosened
- · Made of rugged Polypropylene & Moulded Glass-filled Nylon
- Detachable cleats (included) expand the range of applicable breakers
- 1 padlock can be applied

	7	
Max. Switch		NE PAS ENLIVER
Width (mm)	Quantity	Lockout: consult the

					Shackle	Switch	
Order Reference	Description	Height (mm)	Width (mm)	Depth (mm)	Diameter (mm)	Width (mm)	Quantity
065396	No Hole Circuit Breaker Lockout - 277 Volt Device	24.10	56.00	25.40	7.00	16.00	1
065965	No Hole Circuit Breaker Lockout - 277 Volt Device	24.10	56.00	25.40	7.00	16.00	6
065397*	No Hole Circuit Breaker Lockout - 480-600 Volts Device	40.30	82.60	55.20	7.00	38.00	1
065966	No Hole Circuit Breaker Lockout - 480-600 Volts Device	40.30	82.60	55.20	7.00	38.00	6
065404	Extra Cleats for 120/277V Lockout	50.74	28.70	7.37	-	-	6
065406	Extra Cleats for 480/600V Lockout	50.74	28.70	7.37	-	-	6

technical datasheet LOTO-14 on bradyeurope.com/tds

*This product meets the ATEX Equipment Directive.

Oversized breaker lockout device

- Oversized 480-600 Volt frame lockout, fits breakers up to 57.15 mm wide by 22.20 mm thick
- 1 padlock can be applied

Order Reference	Specification	Additional Information	Max. Shackle Diameter (mm)	Min. Shackle Clearance (mm)	Max. Switch Width (mm)	Quantity
065321	Oversized Breaker Lockout Device	480-600 Volt, fits breakers up to 57.15 mm wide by 22.2 mm thick	7.00	20.00	57.15	6
065329	Oversized Breaker Lockout Device	480-600 Volt, fits breakers up to 57.15 mm wide by 22.2 mm thick	7.00	20.00	57.15	1



Consult the technical datasheet LOTO-39 on bradyeurope.com/tds

Fuse lockout

Designed to prevent the unintended re-energisation of a fuse. Fits most fuse holders between 20 Amps and 400 Amps and creates a universal approach to locking out your fuses.

- · Material: Nylon with ZP metal slotted set screw
- Instructions: clamp onto the fuse holder and use a small flathead screwdriver to tighten the set screw in the device. Place a padlock through the hole to prevent access to the set screw.
- Label applied stating: DANGER DO NOT REMOVE LOCKED OUT
- 1 padlock can be applied

Order Reference	Description	Height (mm)	Width (mm)	Depth (mm)	Packaging
873367	Fuse Lockout Device 20-400A	35.00	15.00	60.00	1

See page 88 for a circuit breaker compatibility chart.



Electrical risk - Plug lockouts



Fuse lockout - insulation plugs

- Patented insulation plugs protect people working on current circuits against unauthorised use and inadvertent switching on of power
- Insulation plug is placed into a fuse base by means of a special screwdriver (sold separately 812713) instead of fuse link and screw cap.

Order Reference	Description	Packaging
812711	Industry - Insulation Plugs DII	1
812712	Industry - Insulation Plugs DIII	1
812713	Industry Insulation Plug Screwdriver	1
812714	Low Voltage NV Fuse Rails Size NH00	1
812715	Low Voltage NV Fuse Rails Size NH1 - NH3	1
850957	Low Voltage NV Fuse Rails Set Sizes NH00 & NH1 - NH3 with glove	1
850958	Industry Insulation Plug Set DII & DIII	1

3-in-1 electrical plug lockout

- Accomodates high and low-voltage plugs up to 76.0 mm in diameter and 139.0 mm in length.
- Two sliding top lids can be used individually or together to accomodate small, medium and large diameter cords up to 31mm
 - Made in bright yellow thermoplastic ٠
 - With English instruction labels •
 - 1 padlock can be applied

Ord Ref		Description	Colour	Height (mm)	Diameter (mm)	Cable Diameter (mm)	Quantity
045	5842	3-in-1 Electrical Plug Lockout	Yellow	158.75	88.14	31.00	1

Lockout devices for plug connections

Highly effective against unauthorised or incorrect use of electrical equipment.

- · Simple to use
- Especially developed to secure all types of plugs

Order Reference	Description	Colour	Max. Shackle Diameter (mm)	Min. Shackle Clearance (mm)	Width (mm)	Cable Diameter (mm)	Max number of padlocks applied	Quantity
065675	Lockout Devices for Plug Connections - Large	Red	7.00	20.00	178.00	22.00	4	1
065674*	Lockout Devices for Plug Connections - Small	Red	7.00	20.00	88.90	10.00	2	1

*This product meets the ATEX Equipment Directive.

Consult the technical

datasheet LOTO-29 on bradyeurope.com/tds





Ideal tool for preventing tampering with office equipment, computers, peripheral equipment and power supplies.

- The device works as a block to prevent power going to the socket by simply plugging into the socket and twisting.
- Compact size and lightweight, nylon construction make this device easily portable.
- 1 padlock can be applied

Order Reference	Description	Colour	Quantity
148081	Detachable Power Cord Plug Lockout	Black & Orange	1

Stopower[™] plug lockouts

Device is simple to use - just slide over cord prongs and lock with key.

- · Ideal for office equipment and other frequently locked out cords
- Cord cannot be plugged in with Stopower in place
- For use on 2 or 3 pronged polarised plugs
- Device cannot be removed without a key
- · Standard devices are individually keyed

Order Reference	Description	Colour	Quantity
065673	Stopower Plug Lockout	Red	1



DANGER

LOCKED OUT

DO NOT

REMOVE

Electrical risk - Plug lockouts

Hubbell plugout for industrial plug connections

Effectively secures all industrial plug connections.

- Fits the majority of your heavier industrial plug applications
- Small version accepts plugs with maximum 69.85 mm diameter and 120.65 mm length with 25.40 mm cord.





Order Reference	Specification	Colour	Height (mm)	Width (mm)	Plug Length (mm)	Plug Diameter (mm)	Max. Shackle Diameter (mm)	Cable Diameter (mm)	Min. Shackle Clearance (mm)	Max number of padlocks applied	Quantity
065695	Hubbell Plugout - Small	Yellow	80.00	106.00	120.00	70.00	7.00	25.00	20.00	4	1
065968	Hubbell Plugout - Large	Yellow	120.00	120.00	250.00	100.00	7.00	35.00	20.00	4	1

Large electrical/pneumatic lockout

Accommodates a large variety of electrical plugs up to 89 mm diameter and 127 mm in length as well as male air hose connectors.

- Works on 110V, 220V and 550V plugs
- Made of Polystyrene material
- 4 padlocks can be applied



Order Reference	Description	Colour	Max. Shackle Diameter (mm)	Min. Shackle Clearance (mm)	Plug Diameter (mm)	Plug Length (mm)	Quantity
800126	Large Electrical/Pneumatic	Red	7.00	20.00	89.00	127.00	1

Pendant Lockout Safety Cover

No undesired crane control

- Completely cover crane or hoist pendant controls to prevent anyone from pressing any pendant buttons before removing up to 4 padlocks.
- Can be applied just like a bag, extended to cover all pendant controls from 10 to 45 cm long and can be folded flat for easy transport.

Order Reference	Description	Depth (mm)	Length (mm)		Max. Shackle Diameter (mm)	Quantity
150587	Pendant Control Safety Cover	50.80	508.00	133.35	9.53	1
151252	Pendant Control Safety Cover - Large	50.80	1016.00	228.60	9.53	1



Lockout bag

For securing plugs on portable appliances, cables on pneumatic connectors, crane pendants, etc.

- · Made of rugged canvas with drawstring
- · Can be locked closed
- Legend: LOCK OUT FOR SAFETY

Order Reference	Description	Height (mm)	Length (mm)	Quantity
065780	Lockout bag made of rugged canvas with drawstrings	-	457.20	1



bradyeurope.com/tds







Twist and Secure[™] push button & e-stop covers

Made to temporarily prevent access to the on/off and emergency stop controls for production and facility utility operating equipment.

- Fast and convenient lockout at the point of need.
- One time installation of the low profile, unobtrusive lockout base.
- Provides an obvious, visual indication that the equipment control button is locked out, as well as a view through the translucent cover of the ON/OFF status of E-Stop buttons.
- Standardised bases allow authorised workers to apply a single provided cover to any of numerous equipment control buttons.

Total Package

Order Reference	Description	Height (mm)	Quantity
139793	Push Button Lockout Device (16 mm), Clear, with Standard Cover	50.00	1
139794	Push Button Lockout Device (16 mm), Clear, with Tall Cover	80.00	1
134018	Push Button Lockout Device (16 mm), Red, with Standard Cover	50.00	1
130819	Push Button Lockout Device (16 mm), Red, with Tall Cover	80.00	1
139795	Push Button Lockout Device (22 mm), Clear, with Standard Cover	50.00	1
130820	Push Button Lockout Device (22 mm), Red, with Standard Cover	50.00	1
139796	Push Button Lockout Device (30 mm), Clear, with Standard Cover	55.00	1
130821	Push Button Lockout Device (30 mm), Red, with Standard Cover	55.00	1

Package without cover

Order Reference	Description	Quantity
130822	16 mm Push Button/E-Stop Lockout Bases, 5 Pk	5
130823	22 mm Push Button/E-Stop Lockout Bases 5 Pk	5
130824	30 mm Push Button/E-Stop Lockout Bases 5 Pk	5

Supplied with 5 clear labels, 5 red labels and 5 yellow labels

Push button lockouts

Guard against unauthorised operation or accidental activation.

- Two sizes to accommodate standard NEMA 30.5 mm and IEC 22.5 mm buttons
- Emergency stop safety covers for permanent installation over push/pull or twist-release emergency stops made from durable metal bar locks button in the depressed (off) position when lock shackle is inserted
- · Push button safety covers to completely cover buttons and prevent access.



Emergency Stop Safety Cover for 22.50 mm button - IEC

Emergency Stop Safety Cover for 30.50 mm button - NEMA



Push Button Safety Cover - IEC



Push Button Safety Cover - NEMA

Order Reference	Description	Height (mm)	Depth (mm)	Button Type	Button Size	Quantity
104601	Emergency Stop Safety Cover for 22.50 mm button - IEC	20.19	41.90	IEC	22.50	1
104600	Emergency Stop Safety Cover for 30.50 mm button - NEMA	33.80	41.90	NEMA	30.50	1
104603	Push Button Safety Cover - IEC	58.40	34.10	IEC	-	1
104602	Push Button Safety Cover - NEMA	49.02	-	NEMA	-	1

Consult the technical datasheet LOTO-59 (104600) on state bradyeurope.com/tds

> Consult the technical datasheet LOTO-60 (104601) on bradyeurope.com/tds

Push button covers are warnings and tools to support lockout procedures but need to be part of a full lockout procedure to make sure no energy can be accidently released during operations.

1

Electrical risk - Switch and fuse lockouts

Wall switch lockouts

Wall switch lockouts may be used with most wall-mounted switches.

- Easy to install using existing screws
- · Locks switch in "on" or "off" position
- High visibility colour
- Service temperature from -20 °C to 80 °C
- 1 padlock can be applied

Order Reference	Description	Material	Text/Legend	Colour	Max. Switch Width (mm)	Quantity
065392	Wall Switch Lockout	Polypropylene	LOCKED ON / LOCKED OFF	Red	14.50	1

Fuse blockout devices

Comply with OSHA's Lockout/Tagout Standard by using High visibility red devices in conjunction with Brady Lockout Tags.

• Block out 6.0 mm to 17.5 mm and blade type fuses





AC sensors

AC sensor was selected by OSHA Electrical Technical Equipment Committee as the only instrument of its type for use by OSHA compliance officers to identify and cite electrical hazards of 50-1000 Volts.

- Simple to use and light-weight
- 2 AAA 1.5 V batteries are included

bradyeurope.com/tds

- CAT IV rated and UL Listed
- · Not compliant in EU

Order Reference	Description	Colour	Quantity
065269	AC Sensor	White on Red	1

BatteryBlock power connector lockout

Easy to use and applicable on a wide range of industrial vehicles, the BatteryBlock Power Connector Lockout is a great addition to your maintenance safety tool kit.

- The BatteryBlock Power Connector Lockout can be used to neutralise the energy flow of all vehicles powered by a battery with 175A to 350A connectors
- The device can effectively neutralise most forklifts, stackers, scissor lifts, pallet jacks and powered carts
- The lockout device has been designed as one piece to limit the loss of parts and further increase its usability.





		Depth	Height	Width	Max. Shackle	Max number of		
Order Reference	Description	(mm)	(mm)	(mm)	Diameter (mm)	padlocks applied	Additional Information	Quantity
150841	BatteryBlock Power Connector Lockout	63.50	66.62	79.00	7.87	2	For use with 175A to 350A Plug Voltage	1

Confined space safety covers



Confined space safety covers

Go beyond the basics with visual and lockable Confined Space Safety Covers to keep yourself covered and your crew safe. With this complete line of safety covers, you get coverage for most common confined space entrances.

- Provide a physical barrier and identification of confined spaces instead of signs and tapes that can be missed or ignored
- Restrict personnel access and prevent litter, debris and animals from getting in areas they shouldn't
- Get a complete offering that includes lockable options for added safety and vented options for areas with noxious gasses

	Order	Tout/Logond	Diameter	Attachment Turc		Order	Tout/l accord	Diameter	Attachment Tune
Solid Lockable Covers	Reference	Text/Legend	(mm)	Attachment Type	Magnetic Non-Lockab	Reference le Covers	Text/Legend	(mm)	Attachment Type
	151045	Confined space. Enter by permit only.	1066.80	Adjustable Strap	magnotio non Econad	151069	Confined space. Enter by permit only.	635.00	Magnetic
	151046	Permit required. No unauthorized entry.	1066.80	Adjustable Strap		151070	Permit required. No unauthorized entry.	635.00	Magnetic
	151047	Confined space. Enter by permit only.	1168.40	Adjustable Strap		151071	Confined space. Enter by permit only.	838.20	Magnetic
	151048	Permit required. No unauthorized entry.	1168.40	Adjustable Strap		151072	Permit required. No unauthorized entry.	838.20	Magnetic
	151049	Confined space. Enter by permit only.	1320.80	Adjustable Strap		151073	Confined space. Enter by permit only.	990.60	Magnetic
	151050	Permit required. No unauthorized entry.	1320.80	Adjustable Strap		151074	Permit required. No unauthorized entry.	990.60	Magnetic
	151051	Confined space. Enter by permit only.	1447.80	Adjustable Strap		151075	Confined space. Enter by permit only.		Magnetic
	151052	Permit required. No unauthorized entry.	1447.80	Adjustable Strap		151076	Permit required. No unauthorized entry.	1143.00	Magnetic
Ventilated Lockable Co	151053	Confined space. Enter	1066.80	Adjustable Strap		151077	Confined space. Enter by permit only.	1397.00	Magnetic
	151054	by permit only. Permit required. No	1066.80	Adjustable Strap		151078	Permit required. No unauthorized entry.	1397.00	Magnetic
		unauthorized entry.							
	151055	Confined space. Enter by permit only.	1168.40	Adjustable Strap		Order	I.	I.	Attachmen
	151056	Permit required. No unauthorized entry.	1168.40	Adjustable Strap	Tower Skirt Covers	Reference	Text/Legend	Dimensions	Туре
	151057	Confined space. Enter by permit only.	1320.80	Adjustable Strap		151095	Confined space. Enter by permit only.	609.60 mm 609.60 mm	
	151058	Permit required. No unauthorized entry.	1320.80	Adjustable Strap		151096	Permit required. No unauthorized entry.	609.60 mm 609.60 mm	
	151059	Confined space. Enter by permit only.	1447.80	Adjustable Strap		151097	Confined space. Enter by permit only.	1016.00 mn 1016.00 mn	
	151060	Permit required. No unauthorized entry.	1447.80	Adjustable Strap	(manual i	151098	Permit required. No unauthorized entry.	1016.00 mn 1016.00 mn	
Red Mesh Lockable Co		0 1 1 5 1			11.252	151099	Confined space. Enter by permit only.	1219.20 mn 1219.20 mn	
	151079 151080	Confined space. Enter by permit only. Permit required. No	889.00 889.00	Adjustable Strap	Colona and	151100	Permit required. No unauthorized entry.	1219.20 mn 1219.20 mn	n W x Adjustable
	151081	unauthorized entry. Confined space. Enter	1041.40	Adjustable Strap		151101	Confined space. Enter by permit only.	1270.00 mn 1270.00 mn	n W x Adjustable
	151082	by permit only. Permit required. No	1041.40	Adjustable Strap		151102	Permit required. No unauthorized entry.	1270.00 mn 1270.00 mn	
		unauthorized entry.			Tower Skirt Lockable				
	151083	Confined space. Enter by permit only.	1244.60	Adjustable Strap		151087	Confined space. Enter by permit only.	609.60 mm	Strap
	151084	Permit required. No unauthorized entry.	1244.60	Adjustable Strap		151088	Permit required. No unauthorized entry.	609.60 mm	Strap
	151085	Confined space. Enter by permit only.		Adjustable Strap		151089	Confined space. Enter by permit only.	1016.00 mn	Strap
	151086	Permit required. No unauthorized entry.	1473.20	Adjustable Strap		151090	Permit required. No unauthorized entry.	1016.00 mn	Strap
Elastic Non-Lockable (Covers 151061	Confined space. Enter	965.20	Elastic		151091	Confined space. Enter by permit only.	1219.20 mn	Strap
	151062	by permit only. Permit required. No	965.20	Elastic		151092	Permit required. No unauthorized entry.	1219.20 mn	Strap
	151063	unauthorized entry. Confined space. Enter	1092.20	Elastic		151093 151094	Confined space. Enter by permit only. Permit required. No	1270.00 mn	Strap
Contraction of the local division of the loc	151064	by permit only. Permit required. No unauthorized entry.	1092.20	Elastic	Ratchet Strap Lockabl		unauthorized entry.	1270.001111	Strap
	151065	Confined space. Enter by permit only.	1346.20	Elastic	Hatcher Strap Lockabl	151103	-	50.80 mm V 7.92 m L	/ x Adjustable Strap
	151066	Permit required. No unauthorized entry.	1346.20	Elastic	de de	151104	-	50.80 mm V 15.24 m L	
	151067	Confined space. Enter by permit only.	1498.60	Elastic	~~	151105	-	50.80 mm V 19.81 m L	
	151068	Permit required. No unauthorized entry.	1498.60	Elastic	-	151106	-	50.80 mm V 24.38 m L	



Hasps, kits, bags, stations, tags, labels and printers

Hasps

- 64 Stately lockout
 64 Statiless steel scissor action hasp
 64 Stubby lockout
- 64 Economy lockout
- 65 Nylon lockout hasp
- 65 Dual safety hasps
- 65 Non-conductive lockout hasp
- Labelled safety lockout hasp 66
- 66 Labelled group lockout hasps
- 66 Blank safety lockout hasp
- 66 Heavy duty steel lockout

Lockout kits

- 67 Ultimate lockout kit
- 68 Electrical lockout kit
- 68 Electrician lockout kit
- 78 Valve and electrical lockout kit
- 69 Valve lockout kit
- 70 Small adjustable lockout kit
- 70 Lockout intro kit
- 70 Gate valve lockout kit
- Mini lockout starter kit
- Personal padlock kit
- 72 Lockout visit bag

Lockout pouches & bags

- 72 Lockout satchel
- Personal belt pouch 73
- Lockout belt pouch
- 73 Large lockout pouch
- 73 Lockout duffel bag
- 73 Lockout tool boxes

Lockout stations & boards

- 74 Industrial strength lockout station
- 74 Lock boards
- 74 Adjustable lockout stations
- 75 Lockout tagout shadow boards

Tagout

- 76 Warning tags
- Brady safety tags Mini tags

- 77 Brady custom tags 78 Process tags
- 79 Photo tags
- Machine related risk warning tags 79
- 79 RipTag[™] safety tag roll
- Re-writable lockout tags
- 80 Two-part perforated tags
- 80
- Mini tags Laminat[™] tags 80
- Blank utility tags Tag holder
- Safety tag station
- Magnetic signs
- Brady inspection timer
- 81 Coloured nylon ties
- 82 Energy source labels & tags
- 83 Sign and label printers

Hasps



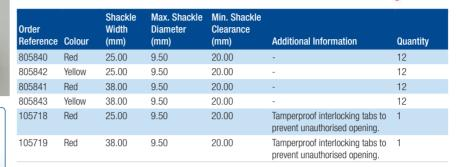




Safety lockout

Allow six workers to lock out a single energy source!

- Vinyl Coated High Tensile Steel
- 6 padlocks can be applied
- Padlock holes diameter: 11 mm
- Hook edge dimensions: 2 mm x 6 mm



Stainless steel scissor action hasp

- Designed to provide a maximum tamperproof locking facility
- · Made from marine grade (316) stainless steel scissor hasps with a 28 mm diam jaw
- Small shackle size for 4 mm hasp holes
- 6 padlocks can be applied

Order Reference	Colour	Max. Shackle Diameter (mm)	Additional Information	Quantity
852440	Silver	10.00	28.00 mm jaw diameter	1



Stubby lockout

Lock out small switch boxes to large control units and levers with one device - no need for separate hasps of different sizes!

- Two-in-one hasp sizes: 31.75 x 44.45 and 19 mm diameter
- To be used when lockout conditions vary in size
- 6 padlocks can be applied

Order Reference	Colour	Max. Shackle Diameter (mm)	Min. Shackle Clearance (mm)	Quantity
236919	Red	10.00	20.00	1



Economy lockout

- Use on fuse or switch boxes
- · Made from sturdy steel
- Hasp shackle diameter: 25.4 mm
- · 6 padlocks can be applied

Order Reference	Colour	Max. Shackle Diameter (mm)	Min. Shackle Clearance (mm)	Quantity
236920	Red	10.00	20.00	1

Hasps

Nylon lockout hasp

Locks out any piece of equipment safely and effectively.

- Non-conductive nylon hasps accommodates up to 6 locks
- Withstands up to 450 kg, yet weighs only 30 g
- Lockout Shackle fits in holes with a minimum diameter of 7 mm

Order Reference	Colour	Max. Shackle Diameter (mm)	Min. Shackle Clearance (mm)	Quantity
236916*	Orange	9.00	20.00	1

*This product meets the ATEX Equipment Directive.

Consult the technical datasheet LOTO-35 on bradyeurope.com/tds	
--	--





Dual safety hasps

This lockout device enables a supervisory padlock (6 holes) or two supervisory padlocks (12 holes) to remain safely locked in place, ensuring that the machine remains isolated.

- Foolproof access to the hasp entry and a tamperproof locking facility add another degree of safety
- Made from marine grade stainless steel (316)
- The lockout device has a 5.00 mm shackle that will fit most electrical & switch gear cabinets and distribution boards
- Available in 6 holes x 1 supervisory, or 12 holes x 2 supervisory configurations

Order Reference	Description	Colour	Shackle Width (mm)	Quantity
873384	Dual Level 12 Hole Safety Lockout	Red	35.00	1
852439	Dual Level 6 Hole Safety Lockout	Red	35.00	1



Non-conductive lockout hasp

Offers high flexibility, resistance to cracking and most chemicals and has excellent electrical insulating characteristics!

- Made of strong, rigid red plastic resin
- Performs at low temperatures, excellent heat resistance
- · Lockout Shackle fits in holes with a minimum diameter of 10 mm

Order Reference	Description	Colour	Shackle Diameter (mm)	Max. Shackle Diameter (mm)	Min. Shackle Clearance (mm)	Quantity
045582	Non-Conductive Lockout Hasp	Red	6.10	9.00	20.00	1



Hasps

Labelled safety lockout hasp

Combination of lockout and tagout - one device for multi-task performance!

- A single employee can lock out and service equipment, and up to 5 additional employees can apply their locks and tags
- Tough 5052 anodised aluminium alloy
- Use pens, pencils and permanent markers
- Text from pens and pencils can be erased

Order Reference	Text/Legend	Colour	Max. Shackle Diameter (mm)	Min. Shackle Clearance (mm)	Height (mm)	Width (mm)	Depth (mm)	Quantity
265390	DO NOT OPERATE	Red	8.00	20.00	184.10	76.20	4.70	5
265391	NICHT SCHALTEN	Red	8.00	20.00	184.10	76.20	4.70	5
265392	NIET BEDIENEN	Red	8.00	20.00	184.10	76.20	4.70	5
265393	NE PAS FAIRE FONCTIONNER	Red	8.00	20.00	184.10	76.20	4.70	5
811106	NO PONER EN FUNCIONAMIENTO	Red	8.00	20.00	184.10	76.20	4.70	5

Labelled group lockout hasps

Make sure your workers are safe by supplying labelled lockout hasps for all of their group lockout procedures.

- Constructed from tough 5052 anodised aluminium alloy
- Includes tamperproof locking tabs
- Write-on label surface accepts pencils, pen or marker
- · Pen and pencil markings can be easily erased, allowing repeated use
- Combination pack contains 1 of each colour
- Legend on the front side: DANGER DO NOT OPERATE
- Lock holes 8 mm
- 6 padlocks can be applied

Order Reference	Colour	Height (mm)	Width (mm)	Depth (mm)	Quantity
DANGER Th	is energy source has be	en LOCKE	d out.		
065960	Red	180.00	76.00	5.00	5
065961	Silver	180.00	76.00	5.00	5
065962	Blue	180.00	76.00	5.00	5
065963	Green	180.00	76.00	5.00	5
065964	Gold	180.00	76.00	5.00	5
065967	1 each Red, Silver, Blue, Green & Gold	180.00	76.00	5.00	5

Order Reference	Colour	Height (mm)	Width (mm)	Depth (mm)	Quantity
DANGER ON	y the individual(s) who	nave signe	a pelow m	ay remove 1	this lock/tag.
065970	Red	180.00	76.00	5.00	5
065971	Silver	180.00	76.00	5.00	5
065972	Blue	180.00	76.00	5.00	5
065973	Green	180.00	76.00	5.00	5
065974	Gold	180.00	76.00	5.00	5
065975	1 each Red, Silver, Blue, Green & Gold	180.00	76.00	5.00	5







Blank safety lockout hasp

- Made from aluminium
- Available in several colours
- 6 padlocks can be applied

Remember you can easily customise blank hasps with Brady labels.

Order Reference	Colour	Max. Shackle Diameter (mm)	Min. Shackle Clearance (mm)	Height (mm)	Width (mm)	Depth (mm)	Quantity
225196	Silver	8.00	20.00	184.10	76.20	4.70	5
225198	Green	8.00	20.00	184.10	76.20	4.70	5
265399	Red	8.00	20.00	184.10	76.20	4.70	5

Heavy duty steel lockout

Tamper-proof design which prevents vandalism

- · Solid U-shape steel bolt cannot be pried apart once locks are in place
- · Holds up to 3 locks
- · Inside diameter of U-shape bolt is 25.4 mm

Order Reference	Description	Max. Shackle Diameter (mm)	Min. Shackle Clearance (mm)	Quantity
230000	Heavy Duty Steel Hasp + 150 mm chain	9.00	20.00	1
236918	Heavy Duty Steel Hasp	9.00	20.00	1



Brady offers a range of well-equipped lockout tagout kits. The kits are designed to help workers to establish an effective and safe lockout programme and to help them comply with company lockout procedures and health and safety regulations. The range consists of several different lockout tagout kits, where each kit has been designed with a different need in mind.

Remember - an effective lockout procedure saves time, saves money and saves lives!

Ultimate lockout kit

This is our most extensive lockout/tagout kit and includes everything a larger company might need for their lockout/tagout programme as well as training material.



Content

Content		
Order Reference	Description	Quantity/ Kit
833918	Lockout / Tagout – Global Best Practice Training Movie. Reduce work accidents!	1
050899	Large Universal Valve Lockout Base Clamping Unit	1
065403	Large Blocking Arm	1
051395	Cable attachment with 2.44 metre sheathed cable. Cable diameter 3.25 mm	1
064057	Adjustable Gate Valve Lockout	1
050943	All Purpose Cable Lockout with Vinyl Coated Metal Cable - 2.44 m	1
065675	Lockout Devices for Plug Connections - Large	1
256960	Butterfly Valve Lockout	1
046139	Cylinder Tank Lockout	1
045629	Gas Cylinder Lockout	1
050940	Mini Cable Lockout with steel cable	1
065396	No Hole Circuit Breaker Lockout - 277 Volt Device	1
065397	No Hole Circuit Breaker Lockout - 480-600 Volts Device	1
090891	480-600V Breaker Lockout Kit*	1
149433	Miniature Circuit Breaker - Pin-out Wide (ABB-MS325)	1
149514	Universal Mini Circuit Breaker Lockout	1
805853	Miniature Breaker Lockout Demo Kit	1
805814	Economy Multi-Pole Breaker Lockout	1

Order Reference	Description	Quantity/ Kit
236916	Nylon Lockout Hasp	1
051339	Safety Padlocks - Standard	6
805840	Safety Lockout	12
099162	Lockout Duffel Bag	1
256565	Tag: "DO NOT OPERATE - Maintenance Department This Lock/Tag may only be removed by:" 75 x 160 mm	10
050979	Large Lockout Pouch	1
051172	Lockout Belt Pouch	1
087052	Permanent Marker - Fine	1

BRADY Customise-it

Interested in custom kits tailored to your needs? Contact your Brady distributor or our customer service.

Electrical lockout kit

Our electrical lockout kit gives you all the basics to lock out breakers, electrical plugs, wall switches and fuses.



Order Refer	ence Description	Quantity
805909	Electrical Lockout Kit	1
Content		
Order Reference	Description	Quantity/ Kit
066321	Universal Multi-Pole Breaker Lockout	1
065396	No Hole Circuit Breaker Lockout - 277 Volt Device	1
065404	Extra Cleats for 120/277V Lockout	6
065397	No Hole Circuit Breaker Lockout - 480-600 Volts Device	1
065406	Extra Cleats for 480/600V Lockout	6
149433	Miniature Circuit Breaker - Pin-out Wide (ABB- MS325)	1
149514	Universal Mini Circuit Breaker Lockout	1
805853	Miniature Breaker Lockout Demo Kit	1
051339	Safety Padlocks - Standard	2
236916	Nylon Lockout Hasp	1
045582	Non-Conductive Lockout Hasp	1
050979	Large Lockout Pouch	1
256566	Tag: "DO NOT OPERATE Electrician At Work - This Lock/Tag may only be removed by:" 75 x 160 mm	10
087052	Permanent Marker - Fine	1

Electrician lockout kit

Most popular circuit breaker lockout devices allowing to lock a wide range of circuit breakers



Electrician Lockout Kit (196217) includes:

1 x 090847 - Miniature Circuit Breaker Lockout Pin-In-Standard (PIS), 1 x 090844 - Miniature Circuit Breaker Lockout Pin-Out-Standard (POS), 1 x 090850 - Miniature Circuit Breaker Lockout Pin-Out-Wide (POW), 1 x 090853 - Miniature Circuit Breaker Lockout Tie Bar (TBLO), 1 x 149433 - Miniature Circuit Breaker - Pin-out Wide (ABB-MS325), 1 x 149514 - Universal Mini Circuit Breaker Lockout, 1 x 065396 - No Hole Circuit Breaker 277V, 1 x 065397 - No Hole Circuit Breaker 480-600V, 1 x 800112 -Cable Lockout Device, 1 x 236916 - Nylon Lockout Hasp, 1 x 050979 Large Lockout Pouch, 1 x 087052 - Pen

- The basic kit can be combined with any padlock sets, already available or to be ordered (allowing any key chart)
- The kit also exists with 2 red full nylon padlocks, ideal for electrical applications and to be used with these lockout devices
- As best practice, it's always advised to place a tag when a lockout device is placed to inform other workers. New Mini tags have been developed for this application. (dimensions: 100 x 25 mm, 50 tags / pack)
- Mini tags available in 9 languages

A 1 B (
Order Reference	Description
Base kit	
196217	Electrician Lockout Kit
Kit with padlocks	
196227	Electrician Lockout Kit + Padlocks
Kit with tags	
196221	Electrician Lockout Kit + Tag DE
196218	Electrician Lockout Kit + Tag EN
196224	Electrician Lockout Kit + Tag ES
196219	Electrician Lockout Kit + Tag FR
196223	Electrician Lockout Kit + Tag HU
196222	Electrician Lockout Kit + Tag IT
196220	Electrician Lockout Kit + Tag NL
196225	Electrician Lockout Kit + Tag RO
196226	Electrician Lockout Kit + Tag TK
Kit with locks and tags	
196231	Electrician Lockout Kit + Padlocks & Tag DE
196228	Electrician Lockout Kit + Padlocks & Tag EN
196234	Electrician Lockout Kit + Padlocks & Tag ES
196229	Electrician Lockout Kit + Padlocks & Tag FR
196233	Electrician Lockout Kit + Padlocks & Tag HU
196232	Electrician Lockout Kit + Padlocks & Tag IT
196230	Electrician Lockout Kit + Padlocks & Tag NL
196235	Electrician Lockout Kit + Padlocks & Tag RO
196236	Electrician Lockout Kit + Padlocks & Tag TK

Valve and electrical lockout kit

Our combination lockout kit gives you everything you need to lock out the most common mechanical and electrical control points.

Order Refer	rence Description	Quantity
806174	Valve and Electrical Lockout Kit	1
Content		
Order Reference	Description	Quantity/ Kit
050899	Large Universal Valve Lockout Base Clamping Unit	1
065403	Large Blocking Arm	1
051395	Cable attachment with 2.44 metre sheathed cable. Cable diameter 3.25 mm	1
064057	Adjustable Gate Valve Lockout	1
050943	All Purpose Cable Lockout with Vinyl Coated Metal Cable - 2.44 m	1
065675	Lockout Devices for Plug Connections - Large	1
065396	No Hole Circuit Breaker Lockout - 277 Volt Device	1
065397	No Hole Circuit Breaker Lockout - 480-600 Volts Device	1
090891	480-600V Breaker Lockout Kit	1
805853	Miniature Breaker Lockout Demo Kit	1
236916	Nylon Lockout Hasp	1
051339	Safety Padlocks - Standard	6
805840	Safety Lockout	12
099162	Lockout Duffel Bag	1
256565	Tag: "DO NOT OPERATE - Maintenance Department This Lock/Tag may only be removed by:" 75 x 160 mm	10
087052	Permanent Marker - Fine	1



Valve lockout kit

Order Refer	ence Description	Quantity
806175	Valve Lockout Kit	1
Content		
Order Reference	Description	Quantity/ Kit
050899	Large Universal Valve Lockout Base Clamping Unit	1
065403	Large Blocking Arm	1
051395	Cable attachment with 2.44 metre sheathed cable. Cable diameter 3.25 mm	1
064057	Adjustable Gate Valve Lockout	1
050943	All Purpose Cable Lockout with Vinyl Coated Metal Cable - 2.44 m	1
051339	Safety Padlocks - Standard	6
805840	Safety Lockout	12
256565	Tag: "DO NOT OPERATE - Maintenance Department This Lock/Tag may only be removed by:" 75 x 160 mm	10
806200	Lockout Satchel	1
087052	Permanent Marker - Fine	1



Lockout kits



Small adjustable lockout kit

Our valve lockout kit gives you everything you need to lock out gate, ball, butterfly and other valves

Order Refere	ence Description	Quantity
806176	Small Adjustable Lockout Kit	1
Content		
Order Reference	Description	Quantity/ Kit
064057	Adjustable Gate Valve Lockout	1
050943	All Purpose Cable Lockout with Vinyl Coated Metal Cable - 2.44 m	1
051339	Safety Padlocks - Standard	2
805840	Safety Lockout	2
050924	Small Universal Valve Lockout Base Clamping Unit	1
065402	Small Blocking Arm	1
256565	Tag: "DO NOT OPERATE - Maintenance Department This Lock/Tag may only be removed by:" 75 x 160 mm	10
050979	Large Lockout Pouch	1
087052	Permanent Marker - Fine	1



Lockout intro kit

Our Lockout Intro kit gives you everything you need to get started in locking out most common mechanical risks.

Order Refer	ence Description	Quantity
805877	Lockout Intro Kit	1
Content		
Order Reference	Description	Quantity/ Kit
050924	Small Universal Valve Lockout Base Clamping Unit	1
065402	Small Blocking Arm	1
051395	Cable attachment with 2.44 metre sheathed cable. Cable diameter 3.25 mm	1
050943	All Purpose Cable Lockout with Vinyl Coated Metal Cable - 2.44 m	1
051339	Safety Padlocks - Standard	2
050979	Large Lockout Pouch	1
262950	Tag: "This Lock/Tag may only be removed by:" 75 x 160 mm	10
087052	Permanent Marker - Fine	1



Gate valve lockout kit

Our gate valve lockout satchel kit includes five sizes of gate valve lockouts in a handy red satchel with a shoulder strap

Order Refere	ence Description	Quantity
806177	Gate Valve Lockout Kit	1
Content		
Order Reference	Description	Quantity/ Kit
065560	25-64 mm red Gate Valve Lockout	1
065561	64-127 mm red Gate Valve Lockout	1
065562	127-165 mm red Gate Valve Lockout	1
065563	165-254 mm red Gate Valve Lockout	1
065564	254-330 mm red Gate Valve Lockout	1
051339	Safety Padlocks - Standard	6
256565	Tag: "DO NOT OPERATE - Maintenance Department This Lock/Tag may only be removed by:" 75 x 160 mm	10
806200	Lockout Satchel	1
087052	Permanent Marker - Fine	1

Lockout kits

Safety lock & tag carrier kits

The Safety Lock & Tag Carrier is designed to hold up to 12 safety padlocks and keys, as well as lockout hasps and procedure tags.

Kits include:

- Red carrier (with two small and one large carabineer, coiled key strap for holding, product labels (English, Spanish and French) and three lockout procedure tags (English only))
- · Two safety hasps
- Twelve padlocks with different keyed options available:
 - Six red keyed alike and six yellow keyed alike locks
 - Three keyed alike locks of each colour: red, yellow, blue, green
 - Twelve red keyed different locks



Order Reference	Description	Width (mm)	Height (mm)	Quantity
148867	Safety Lock and Tag Carrier With 12 Keyed Different Safety Padlocks	190.50	133.35	1 Kit
148864	Safety Lock and Tag Carrier With 2 Sets of 6 Keyed Alike Safety Padlocks	190.50	133.35	1 Kit
148869	Safety Lock and Tag Carrier With 4 Sets of 3 Keyed Alike Safety Padlocks	190.50	133.35	1 Kit

Gate valve lockout set

All sizes in one set to have a device for gate valves from 25 mm to 330 mm

Order Reference	Description	Colour	Quantity
196213	Gate Valve Lockout Set - Blue	Blue	5
196215	Gate Valve Lockout Set - Green	Green	5
196212	Gate Valve Lockout Set - Red	Red	5
196216	Gate Valve Lockout Set - Transparent	Transparent	5
196214	Gate Valve Lockout Set - Yellow	Yellow	5



Mini lockout starter kit

An economical kit which will allow you to lockout a variety of equipment.

Order Reference	e Description	Quantity
805856	Mini Lockout Starter Kit	1
Content		
Order		Quantity/
Reference	Description	Kit
805840	Safety Lockout - 25 mm - red	1
805842	Safety Lockout - 25 mm - yellow	1
805841	Safety Lockout - 38 mm - red	1
805843	Safety Lockout - 38 mm - yellow	1
051339	Safety Padlocks - 38 mm - one of each colour	6
236916	Nylon Lockout Hasp	1

Personal padlock kit

Convenient way to carry padlocks (2 in kit), hasps and keys.

- The pouch has a clear plastic face to display identification
- The heavy duty retractable key holder features a Kevlar cord with split ring attachment, and is extendable to 1200 mm
- Key holder can be attached to the pouch or can be used on its own!

Ulder heler	ence Description	Quantity	
873872	Personal Padlock Kit	1	
Content			
Order		Quantity/	
Reference	Description	Kit	
873871	Personal belt pouch (pouch only)	1	
873871 874074	Personal belt pouch (pouch only) Heavy duty retractable Key holder	1	
	1 0 37	1 1 1	
874074	Heavy duty retractable Key holder	1 1 1 2	



Lockout pouches & bags



Lockout visit bag

The lockout/tagout visit bag has several pockets to store and smoothly retrieve any lockout/tagout product.

- Some of the bigger pockets are excellent storage compartments for the larger gate valve lockout device, the universal lockout device and similar size products.
- A small, complimentary bag to store accessories and small devices accompanies the lockout/tagout Visit Bag. All padlocks & keys, hasps or circuit breakers go into the small bag. Once you open it, you'll immediately have a clear overview of its contents.
- The small bag fits perfectly in one of the big bag's pockets and can be used as a standalone or in combination with the lockout/tagout Visit Bag.

Order Reference	Description	Height (mm)	Width (mm)	Depth (mm)	Quantity
830931	LOTO Visit Bag - Large Bag Empty	330.00	450.00	200.00	1
830932	LOTO Visit Bag - Large Bag Filled	330.00	450.00	200.00	1
830933	LOTO Visit Bag - Small Bag Empty	320.00	420.00	45.00	1
830934	LOTO Visit Bag - Small Bag Filled	320.00	420.00	45.00	1
830935	LOTO Visit Bag - Complete Filled Bag	330.00	450.00	200.00	1

*Complete Filled Bag = Large Bag Filled + Small Bag Filled

Note that the filled bags contain 1 unit of each reference mentioned below. Replacements can only be acquired by ordering standard product packages. The references indicated in this document are the standard references from the pricelist.



Description

Brady Gate Valve Lockouts

Cable diameter 3.25 mm

Pro-Lock + Cable - 1.5 m

Mini Cable Lockout with steel cable Non-Conductive Ball Valve Lockout

Large Blocking Arm

Operating Tool Prinzing Ball Valve Lockout

All Purpose Cable Lockout with Vinyl Coated Metal Cable - 2.44 m

Cable attachment with 2.44 metre sheathed cable.

Large Universal Valve Lockout Base Clamping Unit

Content Big Bag

Order Reference

050943

065562

051395

065403

050899

050940

225340 225206

800110 225203

Collin

Content Small Bag

Order Reference	Description
090891	480-600V Breaker Lockout Kit*
814073	Aluminium padlocks - Aluminium Shackle
241719	Brady Safety Tags
051354	Brass Padlocks
065404	Extra Cleats for 120/277V Lockout
814097	Laminated Steel Padlocks - Key retaining
090847	Miniature Circuit Breaker Lockouts - Pin-In Standard
090844	Miniature Circuit Breaker Lockouts - Pin-Out Standard
090850	Miniature Circuit Breaker Lockouts - Pin-Out Wide
090853	Miniature Circuit Breaker Lockouts - Tie-Bar
149433	Miniature Circuit Breaker - Pin-out Wide (ABB-MS325)
065396	No Hole Circuit Breaker Lockout - 277 Volt Device
236916	Nylon Lockout Hasp
065329	Oversized 480-600 Breaker Lockout Device
805840	Safety Lockout
814116	Safety Padlocks - Compact
814126	Safety Padlocks - Compact
814136	Safety Padlocks - Compact
814146	Safety Padlocks - Compact
813594	Safety Padlocks - Nylon Shackle
051339	Safety Padlocks - Standard
236919	Stubby Lockout Hasp
265549	Tagout: Warning Tags
149514	Universal Mini Circuit Breaker Lockout
066321	Universal Multi-Pole Breaker Lockout



Lockout satchel

- Made of 1000 denier red cordura nylon with a 95 cm shoulder strap (supplied empty)
- · Includes latchable front pocket and two side mesh holders

Order Reference	Description	Height (mm)	Width (mm)	Depth (mm)	Quantity
806200	Lockout Satchel	355.00	380.00	100.00	1

Lockout pouches, bags & tool boxes

Personal belt pouch

A convenient way to carry padlocks, hasps and keys in a handy pouch. This is an empty pouch, allowing you to fill with content of your choice.

• The pouch has a clear plastic face to display identification

Order Reference	Description	Quantity
873871	Personal belt pouch (pouch only)	1



Lockout belt pouch

Simply fill the pouch with the lockout devices you need and have them handy when they are required.

· Made of heavy duty nylon with loops for hanging on a belt

Order Reference	Description	Height (mm)	Width (mm)	Depth (mm)	Quantity
051172	Lockout Belt Pouch	120.00	190.00	50.00	1



Large lockout pouch

Create your own custom lockout kit and use the pouch to store it neatly.

• Made of nylon with attachment loop on back

Order Reference	Description	Height (mm)	Width (mm)	Depth (mm)	Quantity
050979	Large Lockout Pouch	203.00	178.00	76.00	1



Lockout duffel bag

 Made of 600 denier polyester with a 95 cm removable shoulder strap and 8 inside pockets (supplied empty)

Order Reference	Description	Height (mm)	Width (mm)	Depth (mm)	Quantity
099162	Lockout Duffel Bag	215.00	420.00	125.00	1



Lockout tool boxes

- Made of rugged polypropylene with nickel-plated steel clasps (supplied empty)
- · Supplied with removeable tray and two handy storage pockets built into the lid

Order Reference	Description	Height (mm)	Width (mm)	Depth (mm)	Quantity
105906	Medium Lockout Toolbox	198.12	411.48	185.42	1
105905	Small Lockout Toolbox	180.34	355.60	139.70	1



Lockout stations & boards



Industrial strength lockout station

- · Lockable all metal, yellow powder-coated cabinet (supplied empty)
- · Lockout safety tips on inside of door
- · Can hold a wide variety of lockout devices
- · Can be wall mounted or easily transported

Order Reference	Description	Height (mm)	Width (mm)	Depth (mm)	Quantity
800123	Industrial Strength Lockout Station	406.00	355.00	152.00	1
800129	Industrial Strength Lockout Station - Additional Shelf	-	-	-	1

Lock boards

Brady's high visibility lock boards make your locks, tags and lockouts easy to find and use. Built for the toughest conditions, these lock boards are made of durable plastic material.

The lock boards are available as boards only. No components are included.

Order Reference	Description	Material	Height (mm)	Width (mm)	Quantity
050989	5-Lock Board	Acrylic	292.00	393.00	1
050990	10-Lock Board	Acrylic	342.00	342.00	1
050991	20-Lock Board	Acrylic	597.00	292.00	1
050992	36-Lock Board	Acrylic	546.00	597.00	1



10-Lock Board





36-Lock Board

Adjustable lockout stations

- · Constructed of sturdy polystyrene with pre-drilled holes for easy wall mounting
- Pre-drilled pegboard-style holes for hooks
- · Hooks can be arranged in a multitude of ways
- Available from portable to extra large sizes

The lockout stations are available as boards only. No components are included.

Order Reference	Description	Material	Height (mm)	Width (mm)	Depth (mm)	Quantity
050993	Adjustable Lockout Stations - Extra-large Lockout Station	Polystyrene	762.00	635.00	133.00	1
050994	Adjustable Lockout Stations - Large Lockout Station	Polystyrene	660.00	495.00	127.00	1
050997	Adjustable Lockout Stations - Small Lockout Station	Polystyrene	591.00	311.00	97.00	1
811217	Portable Lockout Station	Polypropylene	432.00	432.00	171.00	1



Adjustable Lockout Stations -Extra-large Lockout Station



Adjustable Lockout Stations -Large Lockout Station



Adjustable Lockout Stations -Small Lockout Station



Portable Lockout Station

BRADY, WHEN PERFORMANCE MATTERS MOST

Improve productivity with durable, visually

organised shadow boards

Strengthen your lockout tagout programme thanks to a dedicated shadow board. Display your devices, padlocks and documents to make them clearly visible and easy to chose for the users.

Effective visual management and real time communication is vital for safe control of work (CoW) and achieving objectives set by 5S and LEAN)

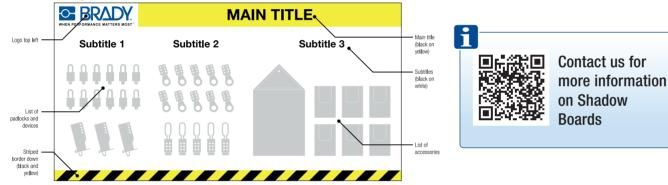
Features & benefits

- Durable clear plexiglass (Sub-surface graphics) or laminated white foam PVC
- · Clean, crisp protected graphics that will not scratch off from frequent tool use
- Peforated to place each necessary fixing
- · Customised hole positions
- · Fixings optional for mounting flexibility
- Assist control of permit to work

How to order your LOTO shadow boards

You can create your own shadow board. Draw what you have in mind. Add padlocks, locking devices and accessories. Choose the material, layout, border and corners for your shadow board. Finally, add your own text and logo. As each board is unique, pricing will be on request, based on information provided to give a size estimation of the the board. Please contact your Brady representative to get futher details.

Draft example



Accessories

The following accessories are available as standard products.

Order Reference	Description	Quantity	Colour
110594	Dry Erasable Marker Set	4	Black, Blue, Green, Red
122000	Magnetic Marker Holder	1	White
196088	Wall Display Rail - 1180mm	1	Grey
196089	Wall Display Rail - 880mm	1	Grey
196191	Wall Display Rail - 580mm	1	Grey
196192	Wall Display Rail - 310mm	1	Grey
196193	Wall Document Holder 1/3 A4	1	Transparent
196194	Wall Document holder A5	1	Transparent
196195	Wall Document Holder A4 Portrait	1	Transparent
196196	Wall Document Dolder A4 Landscape	1	Transparent
196197	Magnetic Frame A4 Black/Yellow	2	Black on Yellow
196198	Magnetic Frame A4 Red/White	2	Red/White
196199	Magnetic Frame A4 Green/White	2	Green/White
196200	Magnetic Frame A4 Black	2	Black
196201	Magnetic Frame A4 Grey	2	Grey
196202	Magnetic Frame A4 Red	2	Red
196203	Magnetic Frame A4 Blue	2	Blue
196204	Magnetic Frame A4 Green	2	Green
196205	Magnetic Frame A4 Gold	2	Gold
196206	Magnetic Metallic Adhesive Tape 30mm x 10m	1	Black
833760	A4 Permit Wallets	1	Transparent
833761	A5 Permit Wallets	1	Transparent






Magnetic Marker Holder (Magnetic Metallic Adhesive Tape is necessary to place the parker holder)



Magnetic Metallic Adhesive Tape



Wall Display Rail







Permit Wallet



Tagout



Tagout is the placement of a tag, which indicates that the energy-isolating device and the equipment being controlled MUST NOT be operated until the tag has been removed.



Warning tags

Indicate who is responsible for placing a Lockout device and who is authorised to remove it or make changes to it.

- Flexible polyester, resistant to water, oil and extreme temperatures
- Matt surface, can be written on with a ball point or felt-tip pen
- · Hole diameter 7 mm, allows for placement on a padlock shackle
- Packaging: 10 tags with 10 cable ties



(mm)	(mm)	Order Referer	ice						
110.00	50.00	225400	225401	225402	225403	225404	225405	225406	225408
160.00	75.00	262950	262951	262952	262953	262954	262957	265549	265550



(mm)	(mm)	Uluer helele	110 0						
110.00	50.00	225409	225410	225411	225412	225407	225413	225414	225415
160.00	75.00	262962	262964	262965	256564	265548	256565	256566	256567



(mm)	(mm)						
110.00	50.00	225416	225418	225420	225421	225422	225423
160.00	75.00	256571	225417	225419	256572	256573	256575

		DANGER DANGER THIS TAG & LOCK TO BE REMOVED ONLY BY PERSON SHOWN ON BACK	CALIFIE IS ON THE LINE HE IS ON THE LINE	EOUIPMENT LOCKED OUT TO POTECT WORKERS WORKERS WACHINE	DANGER DO NOT OPERATE	Control of the contro	Do not forget to order a Permanent Marker Pen (087052)
Height (mm)	Width (mm)	Order Reference				Reverse	
110.00	50.00	225424	225425	225426	225427		
160.00	75.00	256576	256577	256578	256579		

Height Width

Tagout

Brady safety tags

Provide on-the-spot identification of safety measures!

- · Easy application: can be attached in just seconds
- Tags have ties attached and can be applied to just about any part of any machine. No need for extra ties!
- The tag is printed on both sides, making sure the vital information is always visible
- Material: Heavy Duty Polyester 0.25 mm thickness
- Size of attachment tie: 15 x 140 mm. Label size: 85 x 145 mm
- Packaging: 10 tags



Order Reference DANGER 241700	Order Reference DANGER Electric shock risk 241708	Order Reference CAUTION Biohazard 241713	Order Reference Do not switch on 241717	Order Reference FAILED ELECTRICAL SAFETY TEST 241720
DANGER	DANGER Electric shock risk	CAUTION Biohszard		
CAUTION Out of Order 241701	DANGER Live wire 241710	DANGER Radioactive material 241714	Do not switch on under main- tenance 241718	TESTED FOR ELECTRICAL SAFETY 241721
	DANGER	DANGER	241/10	TESTED
CAUTION Gut of order	Live wire	Application methods and application methods and application		FOR ELECTRICAL SAFETY
CAUTION Men working on this equipment	DANGER Contains asbestos 241712	Do not use out of order 241716	Do not touch	
	DANGER Contains asbestos		241719	THE LARE HAR THE LARE HAR WORKSTONE NOT THE REVENSE PLANE TUNK PROJECTION

Mini tags

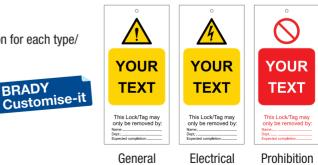
Order Reference	Legend	Height (mm)	Width (mm)	Quantity		0	Die net operate	0	0	Organization -	0	A	Dange
196086	Do not operate	25.00	100.00	50		-			-				
196087	Warning Electricity	25.00	100.00	50	10	5	Défense	1	5	No operar	1		Waarschurel Gevoerlike eine
196237	Défense d'enclencher	25.00	100.00	50		S	destimation		S	and the second second		17	sparsed.
196238	Niet bedienen	25.00	100.00	50		0	-	-	-				-
196239	Nicht schalten	25.00	100.00	50	10	\sim	ALC: NOTE: N	20	\sim	New Texture of	10	14	Warnung vo gefährlicher elektrischer Spa
196240	Non utilizzare	25.00	100.00	50	88	0	and the second se		9	Contractory of the		1	anders de stat jehn
196241	Üzemen kívül	25.00	100.00	50	ă -	0	NUM	8	0	CONTRACTOR OF			
196242	No operar	25.00	100.00	50		\odot	automas.		\odot	Certificant			
196243	Nu folosiți	25.00	100.00	50	-		_		~				
196244	Çalıştırmayın	25.00	100.00	50	10	0	Res	20	A	Warning			
196245	Danger Electricité	25.00	100.00	50		S	URNOVER		17	Electricity			
196246	Waarschuwing: Gevaarlijke elektrische spanning	25.00	100.00	50									
196247	Warnung vor gefährlicher, elektrischer Spannung	25.00	100.00	50									

Brady custom tags

To produce your custom tag(s), Brady requires the following information for each type/ design of the tag you need:

- 1. Select from the 3 basic types of tags: General Warning, Electrical Warning, Prohibition (see sample previews below)
- 2. Select the size (110 x 50 mm or 160 x 75 mm)
- 3. Indicate quantity of packs (1 pack consists of 10 pcs of tags and 10 pcs of cable ties)
- 4. Define your text for the box in the central area of the tag

Send your request for quotation containing all information listed above to your Brady representative or distributor



Warning



BRADY

Process tags

Easily communicate work equipment process management and control using highly practical and eye-catching colour-coded tags.

- · Visualise management and control of work equipment processes
- · Applications include cylinders and tanks, equipment, leaks and contamination, hoses and valves

H


П

Customised

on request

versions available

- · Share important safety information where it matters
- · Reliable, chemical resistant, and easy to apply with cable ties
- Material: 0.5mm polypropylene.



Tagout

Photo tags

Photo tags can be personalised by writing on special instructions, hazards or warnings and also has an area where a relevant employee photograph can be included which will give a more personal message.

- Constructed of durable B-851 polyester
- Available with or without 1 mil (25,4 $\mu\text{m})$ polyester laminate on front
- · Includes nylon fasteners

Order Reference	Description	Height (mm)	Width (mm)	Quantity
065500	Photo Tags (without laminate)	146.05	76.20	25
065501	Self-laminating Photo Tags	146.05	76.20	10
096222	Self-laminating Photo Tags	177.80	76.20	10

Machine related risk warning tags

- Pre-printed warning layout and blank reverse
- B-851 Heavy Duty Polyester
- Packaging: 10 tags

Height (mm)

160.00





RipTag[™] safety tag roll

With RipTag Safety Tag Roll you get a complete system for tagging hazardous areas in your facility so you can keep employees safe.

- Compliance with OSHA's 50 lb. pull force regulation for lockout tagout
- · Easy storage options
- System includes a bulk roll of tags and cable ties for quick attachment.

Order Reference	Leaend	Quantity
neierence		Quantity
150501	DO NOT OPERATE This lock/tag may only be removed by: Name Date	100
150502	DO NOT OPERATE This lock/tag may only be removed by: Name Date	250
150503	DO NOT OPERATE This lock/tag may only be removed by: Name Date	100
150504	DO NOT OPERATE This lock/tag may only be removed by: Name Date	250



Order		
Reference	Legend	Quantity
307665	DO NOT OPERATE This Lock/Tag may only be removed by	5
307666	Nicht schalten	5
307667	Ne pas utiliser	5
307668	Niet bedienen	5
307669	No operar	5
307670	Non utilizzare	5
307671	Nie załączać	5
307672	ÇALIŞTIRMAYIN	5
307673	Не исполЬЗОВатЬ	5
307674	Använd inte	5
307675	Ne működtesse	5
307676	Nezapínať	5
307677	Nezapínat	5
307678	Nu utilizați	5

Re-writable lockout tags

- Height: 160 mm, Width: 75 mm
- Material: Rigid PVC tag with polyester overlaminate



Reverse

Front



Two-part perforated tags

Two-part tags provide enhanced operational control and record keeping.

The stub is removed when the tag is attached to a lockout point. Only the employee in possession of the stub has the authority to remove the tag. After the job is done, the stub is returned to management for verification and monitoring of Lockout/Tagout activity in the plant. Matching identification numbers are printed on each part.

Heavy cardstock tags

- Economical cardstock tags are easy to write on using pen, pencil or permanent marker (B-853)
- · Tear resistant 9.5 mm rolled brass eyelet
- · Tie strings included for quick, easy attachment

Polvester tags

- 10 mil (1 mil = 25,4 µm) thick polyester enhances durability and makes it easy to remove chemicals, grease and grime (B-851)
- · Write-on surface accepts marker, pen or pencil
- Weatherproof for outdoor use
- 9.5 mm rolled brass eyelet that fits over most padlock shackles
- Nylon cable ties included for easy, secure attachment

Mini tags

Reference Text/Legend

Orde

148824

Suitable for use with TagLock, see page 55

DANGER, DO NOT OPERATE



Reverse

Order			Brady	Height	Width	
Reference	Text/Legend	Material	Material No.	(mm)	(mm)	Quantity
105371	DO NOT OPERATE	Heavy Duty Polyester	B-851	177.80	101.60	25
105373	DO NOT OPERATE	Paper Cardstock	B-853	177.80	101.60	25
105370	Equipment Locked out	Heavy Duty Polyester	B-851	177.80	101.60	25
105372	Equipment	Paper Cardstock	B-853	177.80	101.60	25





Laminat[™] tags

Self-sealing manila tags for identification of material in tough environments, including valves, instruments, motors and other industrial components.

Quantity

25

- Laminat[™] manila tags are recommended to be used together with Brady's assortment of labels
- Material: B-7645 Polypropylene Tag with Polyester Overlaminate

Widt

(mm)

50.80

Height

(mm)

63.50

Colour: Yellow •

Material

Plastic

There are two versions of the tag, either supplied with or without stainless steel reinforcement ring •



Order Reference	Height (mm)	Width (mm)	Seal-up Area Height (mm)	Seal-up Area Width (mm)	Additional Information	Quantity
620321	25.00	59.00	25.00	43.00	_	50
620322	25.00	59.00	25.00	43.00	Reinforced with Rivet	50
620323	25.00	150.00	25.00	135.00	_	50
620324	25.00	150.00	25.00	135.00	Reinforced with Rivet	50
622493	60.00	116.00	60.00	100.00	Reinforced with Rivet	50

Blank utility tags

- Durable tags have a label area that allow your own custom printed label to be attached
- These tag are lightweight, non-corrosive, non conductive and impact resistant, have rounded corners and are hole punched
- · Material: Laminated Polyester on a Plastic Tag
- Label area large tags: 106.60 x 63.50 mm
- Label area small tags: 76.20 x 38.10 mm
- Tags are sold individually

Print your labels using any of the printers in Brady's wide range of sign and label printers. See page 83 for details.

+	• +
	FCV-18
	8A-118 P/
	DILUTION ST
	IN INCOME AND ADDRESS OF THE OWNER OF THE OWNE
	and the manual of the second s
-	*

Order			Width	Height
Reference	Description	Colour	(mm)	(mm)
041921	Blank VIP Tags - Large	 Black 	119.38	81.28
041923	Blank VIP Tags - Large	 Yellow 	119.38	81.28
041925	Blank VIP Tags - Large	 Red 	119.38	81.28
041927	Blank VIP Tags - Large	 Blue 	119.38	81.28
041929	Blank VIP Tags - Large	 Green 	119.38	81.28
087695	Blank VIP Tags - Large	 Orange 	119.38	81.28
087697	Blank VIP Tags - Large	 White 	119.38	81.28
087699	Blank VIP Tags - Large	 Grey 	119.38	81.28
041920	Blank VIP Tags - Small	 Black 	93.98	55.88
041922	Blank VIP Tags - Small	 Yellow 	93.98	55.88
041924	Blank VIP Tags - Small	 Red 	93.98	55.88
041926	Blank VIP Tags - Small	 Blue 	93.98	55.88
041928	Blank VIP Tags - Small	 Green 	93.98	55.88
087694	Blank VIP Tags - Small	 Orange 	93.98	55.88
087696	Blank VIP Tags - Small	 White 	93.98	55.88
087698	Blank VIP Tags - Small	 Grey 	93.98	55.88

fi

Tagout Accessories

Tag holder

- · Compact holds 50 tags, ties and marking pen (not included)
- · Comes with adhesive strips and screws for mounting in a variety of ways
- Dimensions (H x W x D): 190 mm x 114 mm x 38 mm

No tags included.

Order Reference	Description	Material	Quantity
800125	Tag Holder	Clear Plastic	1

Safety tag station

- Organise your tags in a central position!
- Material: Rugged Polycarbonate Plastic construction
- Accommodates 146 x 76 mm tags

No tags included.

Order Reference	Description	Material	Quantity
081773	10-Pocket Tag Safety Station	Rugged Polycarbonate	1

Magnetic signs

- Easy to apply and remove
- Packaging: 5 pieces

Width (mm)

105.00









Brady inspection timer

The innovative Brady Inspection Timer can help save lives by clearly showing on machines, equipment and tools when maintenance is needed. Its LED lights grab the attention of users and maintenance professionals alike from a distance and help avoid the use of uninspected or worn out equipment.

- Dark green, light green, yellow and flashing red LED's indicate when maintenance is due
- Applicable to almost any machine, equipment or tool and has 1 year+ battery power

Order				Expiration	
Reference	Description	Colour	Shape	Time	Includes
150748	Brady Inspection Timer - 180 days	Blue	Circle	180 Days	3 - AAA Alkaline Batteries
150746	Brady Inspection Timer - 30 days	Blue	Circle	30 Days	3 - AAA Alkaline Batteries
150749	Brady Inspection Timer - 365 days	Blue	Circle	365 Days	3 - AAA Alkaline Batteries
150745	Brady Inspection Timer - 7 days	Blue	Circle	7 Days	3 - AAA Alkaline Batteries
150747	Brady Inspection Timer - 90 days	Blue	Circle	90 Days	3 - AAA Alkaline Batteries



F



Coloured nylon ties

Coloured nylon ties provide you with an option of colour coded application.

Order Reference	Colour	Width (mm)	Length (mm)	Quantity
196310	Natural	3.50	140.00	100
196337	Blue	3.60	140.00	100
196340	Green	3.60	140.00	100
196343	Red	3.60	140.00	100
196311	Natural	3.50	200.00	100
196349	Blue	3.60	200.00	100
196351	Red	3.60	200.00	100



Energy source labels & tags



Control panel

Rigid Polypropylene, 75.00 x 38.00 mm, pack of 25 tags

Order	
Reference	Text/Legend
138396	CP-1
138397	CP-2
138398	CP-3
138732	CP-4
138733	CP-5
138734	CP-6
138735	CP-7
138736	CP-8
138737	CP-9
138738	CP-10

Valve



Polypropylene, 75.00 x 38.00 mm, pack of 25 tags

Order	
Reference	Text/Legend
138439	V-1
138440	V-2
138441	V-3
138442	V-4
138443	V-5
138787	V-6
138788	V-7
138789	V-8
138790	V-9
138791	V-10
138792	V-11
138793	V-12
138794	V-13
138795	V-14
138796	V-15
138797	V-16
138798	V-17
138799	V-18
138800	V-19
138801	V-20



Polypropylene, 75.00 x 38.00 mm, pack

of 25 tags		
Order Reference	Toyt// ogond	
138434	Text/Legend	
138437	T-2	
138438	T-3	
138780	T-4	
138781	T-5	
138782	T-6	

T-6 T-7

T-8

T-9

T-10

Energy source tags can be used to mark your facility's points of control for energy sources. These tags help make the lockout process quicker, safer and easier.

Pneumatic



Polypropylene, 75.00 x 38.00 mm, pack

of 25 tags		
Order		
Reference	Text/Legend	
138405	P-1	
138406	P-2	
138407	P-3	
138408	P-4	
138409	P-5	
138739	P-6	
138740	P-7	
138741	P-8	
138742	P-9	
138743	P-10	

Hydraulic



Polypropylene, 75.00 x 38.00 mm, pack of 25 tags

Urder	
Reference	Text/Legend
138410	H-1
138411	H-2
138412	H-3
138744	H-4
138745	H-5
138746	H-6
138747	H-7
138748	H-8
138749	H-9
138750	H-10

Kineti K .

Polypropylene, 75.00 x 38.00 mm, pack of 25 tags

Order	
Reference	Text/Legend
138431	K-1
138432	K-2
138433	K-3
138773	K-4
138774	K-5
138775	K-6
138776	K-7
138777	K-8
138778	K-9
138779	K-10



Polypropylene, 75.00 x 38.00 mm, pack of 25 tags

Order	
Reference	Text/Legend
138444	GL-1
138445	GL-2
138446	GL-3
138802	GL-4
138803	GL-5
138804	GL-6
138805	GL-7
138806	GL-8
138807	GL-9
138808	GL-10

Wate M_1

Polypropylene, 75.00 x 38.00 mm, pack of 25 tags

Order		
Reference	Text/Legend	
138413	W-1	
138414	W-2	
138415	W-3	
138416	W-4	
138417	W-5	
138751	W-6	
138752	W-7	
138753	W-8	
138754	W-9	
138755	W-10	



Polypropylene, 75.00 x 38.00 mm, pack of 25 tags

Order	
Reference	Text/Legend
138423	S-1
138424	S-2
138425	S-3
138426	S-4
138427	S-5
138761	S-6
138762	S-7
138763	S-8
138764	S-9
138765	S-10

Ø, \odot G GAS

Polypropylene, 75.00 x 38.00 mm, pack of 25 tags

Order	1
Reference	Text/Legend
138418	G-1
138419	G-2
138420	G-3
138421	G-4
138422	G-5
138756	G-6
138757	G-7
138758	G-8
138759	G-9
138760	G-10



Polypropylene, 75.00 x 38.00 mm, pack of 25 tags

Text/Legend
C-1
C-2
C-3
C-4
C-5
C-6
C-7
C-8
C-9
C-10

Electrical



Rigid Polypropylene, 75.00 x 38.00 mm, pack of 25 tags

Order			
Reference	Text/Legend		
138399	E-1		
138401	E-2		
138402	E-3		
138403	E-4		
138404	E-5		
138447	E-6		
138448	E-7		
138449	E-8		
138450	E-9		
138451	E-10		
138829	E-11		
138830	E-12		
138831	E-13		
138832	E-14		
138833	E-15		
138834	E-16		
138835	E-17		
138836	E-18		
138837	E-19		
138838	E-20		

Laminated Polyester, 19.00 x 13.00 mm, sheet of 100 labels

Order	
Reference	Text/Legend
138452	E-1
138453	E-2
138454	E-3
138455	E-4
138456	E-5
138457	E-6
138458	E-7
138459	E-8
138460	E-9
138461	E-10
138809	E-11
138810	E-12
138811	E-13
138812	E-14
138813	E-15
138814	E-16
138815	E-17
138816	E-18
138817	E-19
138818	E-20

Laminated Polyester, 75.00 x 38.00 mm, sheet of 5 labels

Order	
Reference	Text/Legend
138462	E-1
138463	E-2
138464	E-3
138465	E-4
138466	E-5
138467	E-6
138468	E-7
138469	E-8
138470	E-9
138471	E-10
138819	E-11
138820	E-12
138821	E-13
138822	E-14
138823	E-15
138824	E-16
138825	E-17
138826	E-18
138827	E-19
138828	E-20

138783 138784

138785

138786

Brady sign and label printers with their industrial design and excellent printing outcomes are highly recommended for identification of LO/TO devices, lockout points, padlocks and keys,

BMP41 Label Printer

The BMP41 Label printer is a rugged, portable solution that gives you the versatility to create die-cut or continuous labels, anywhere, anytime!

· Prints on labels and tapes up to 25 mm wide

Order Reference	Description	
711213	BMP41 Label Printer - UK	
133254	BMP41 Label Printer - EU	

This printer ships in a hard case with a Nickel Battery Pack, MC1-1000-595-WT-BK cartridge, USB cable, AC adapter, power cord, Brady Workstation Suite, Product CD, Brady printer Drivers CD and Quick Start Guide







BMP51 Label Maker

The Brady BMP51 Label Maker offers crisp printing, easy formatting, convenient label sizes and portability to solve a number of identification tasks. Besides stand-alone and PC connected operation, it offers great option of wireless printing via BlueTooth® and WiFi.

· Prints on labels and tapes up to 38 mm wide

Order Reference	Description
710894	BMP51 Label Printer - EU
710898	BMP51 Label Printer - UK

This printer ships in a hard case with a Rechargeable Lithium Ion Battery, USB Cable, AC adaptor + EU power cord, Brady Workstation Basic Suite, Product CD, Brady Printer Drivers CD, Quick Start Guide, a Bluetooth network card and an MC1-1000-422 cartridge.



BMP71 Label Printer

Brady's high-end portable label printer. Beside cable and wire printing solution for the telecom/datacom and electrical markets, the BMP71 is also perfect for printing health and safety signs and labels for the process industries.

The BMP71 is a user friendly printer with a large full colour LCD display, an easy-to-use menu driven user interface, and a full keyboard layout making it quick and easy to create labels using text, symbols and coding. It can be used as stand-alone unit, as well as PC connected.

· Prints on labels and tapes up to 50.8 mm wide

Order Reference	Description
710599	BMP71 Label Printer - QWERTY EU
710600	BMP71 Label Printer - QWERTY UK
710601	BMP71 Label Printer - AZERTY
710603	BMP71 Label Printer - QWERTZ
710604	BMP71 Label Printer - CYRILLIC



This printer kit ships in a hard case with Rechargeable NiMH Battery, AC Adaptor, USB Communications Cable, TLS2200® / HandiMarkTM Material Roll Adaptor, Quick Start Guide, Product CD (w/ Printer Driver, Tutorials, Full User's Guide), Cleaning Kit, a Brady Workstation Basic Suite, M71C-2000-595-WT, M71-31-423 and M71-R6000

S3100 Sign & Label Printer



Designed for ease of use and versatility, this monochrome printer features an intuitive touch screen display, simple label design and a wide variety of materials and applications.

• Prints on labels and tapes from 12.70 wide to 101 mm wide

Article No.	Description	Article No.	Description
149118	S3100 Sign and Label Printer with Wifi - QWERTZ	149120	S3100 Sign and Label Printer - QWERTY US
149119	S3100 Sign and Label Printer with Wifi - QWERTY UK	149126	S3100 Sign and Label Printer - QWERTY EU
149121	S3100 Sign and Label Printer with Wifi - QWERTY US	149517	S3100 Sign and Label Printer - AZERTY
149122	S3100 Sign and Label Printer with Wifi - AZERTY	149519	S3100 Sign and Label Printer - QWERTZ
149123	S3100 Sign and Label Printer with Wifi - CYRILLIC		
149127	S3100 Sign and Label Printer with Wifi - QWERTY EU		

BBP35 Multicolour Sign & Label Printer BBP37 Multicolour & Cut Sign & Label Printer



Brady's BBP35 and BBP37 sign and label printers give you the power to make signs and labels in the colours and shapes you need to make an impact – right at your own facility and right when you need them. With remarkable multi-colour printing, versatile shape-cutting capabilities and impressively fast print speeds, you won't remember how you lived without one of these printers.

Prints on labels and tapes from 12.70 wide to 101 mm wide

Order Reference	Description	Order Reference	Description
143635	BBP35 Multicolour Sign and Label Printer AZERTY	143640	BBP37 Multicolour and Cut Sign and Label Printer AZERTY
143637	BBP35 Multicolour Sign and Label Printer CYRILLIC	143642	BBP37 Multicolour and Cut Sign and Label Printer CYRILLIC
143634	BBP35 Multicolour Sign and Label Printer QWERTY - EU	143639	BBP37 Multicolour and Cut Sign and Label Printer QWERTY - EU
145996	BBP35 Multicolour Sign and Label Printer QWERTY - UK	145995	BBP37 Multicolour and Cut Sign and Label Printer QWERTY - UK
143633	BBP35 Multicolour Sign and Label Printer QWERTY - US	143638	BBP37 Multicolour and Cut Sign and Label Printer QWERTY - US
143636	BBP35 Multicolour Sign and Label Printer QWERTZ	143641	BBP37 Multicolour and Cut Sign and Label Printer QWERTZ



B-551 Non-adhesive continuous tag stock

- For safety, lockout and general purpose hanging tags
- Non-adhesive, polyester stock
- Hole punch available separately. Order reference: 020591
- Optional snap-in grommets available. Order Reference: 020596
- Meets OSHA 50lb pullout spec for lockout tags

Fits Printer Model(s)	Order Reference	Colour	Width A (mm)	Length B (m)	↑
S3100, BBP31, BBP33, BBP35, BBP37	B30C-2500-551-WT	White	64.00	15.24	
S3100, BBP31, BBP33, BBP35, BBP37	B30C-3250-551-WT	White	83.00	15.24	B
S3100, BBP31, BBP33, BBP35, BBP37	B30C-4250-551-WT	White	108.00	15.24	



Sign and label printers

BBP85 Sign and Label Printer

The BBP85 Sign and Label Printer allows you to create up to 254.00 mm labels & signs in multiple colours. Its touch-screen interface interface makes it easy to use for anyone.

- Highly durable multi-colour thermal transfer printing
- Prints stand-alone or from your PC
- Timesaving label design apps to create pipe markers, safety signs, right-to-know labels and more
- The ideal printer for multi-user Lean, 5S and Kaizen Labelling events



Order Reference Description

198566	BBP85 Sign & Label Printer - AZERTY with Brady Workstation SFID Suite
198567	BBP85 Sign & Label Printer - CYRILLIC with Brady Workstation SFID Suite
198568	BBP85 Sign & Label Printer - QWERTY EU with Brady Workstation SFID Suite
198570	BBP85 Sign & Label Printer - QWERTY UK with Brady Workstation SFID Suite
198571	BBP85 Sign & Label Printer - QWERTZ with Brady Workstation SFID Suite





Brady Workstation software suites

Brady Workstation Safety and Facility Identification Software Suite Keep your facility safe and compliant by creating custom signs, label and pipemarkers, adding visual safety guidance. Workstation.BradyID.com/SafetyAndFacility









B-595 pre-printed pre-cut blank sign headers

For creating Arc Flash and safety warning labels in seconds.

- Allows the printer to create multi-colour signs fast in a single print pass
- Headers meet OSHA 1910.145 and ASME/ANSI Z535 standards
- Indoor/Outdoor grade material conforms to rough, irregular and



induoti/outdoor grade material comornis to r
"difficult to adhere to" surfaces

Printer Compatibility	Art. No.		Width (mm)	Height (mm)	Quantity	Recommended Ribbon
BBP85	B85-102x152-595-0SHACA	CAUTION	102.00	152.00	95	B85-R-158x60-BK
BBP85	B85-178x254-595-0SHACA	CAUTION	178.00	254.00	60	B85-R-220x60-BK
BBP85	B85-254x356-7569-0SHACA	CAUTION	254.00	356.00	40	B85-R-220x60-BK
BBP85	B85-102x152-595-ANSICA	A CAUTION	102.00	152.00	95	B85-R-158x60-BK
BBP85	B85-178x254-595-ANSICA	A CAUTION	178.00	254.00	60	B85-R-220x60-BK
BBP85	B85-254x356-7569-ANSICA	A CAUTION	254.00	356.00	40	B85-R-220x60-BK
BBP85	B85-102x152-595-0SHADA	DANGER	102.00	152.00	95	B85-R-158x60-BK
BBP85	B85-178x254-595-0SHADA	DANGER	178.00	254.00	60	B85-R-220x60-BK
BBP85	B85-254x356-7569-0SHADA	DANGER	254.00	356.00	40	B85-R-220x60-BK
BBP85	B85-102x152-595-ANSIDA	A DANGER	102.00	152.00	95	B85-R-158x60-BK
BBP85	B85-178x254-595-ANSIDA	A DANGER	178.00	254.00	60	B85-R-220x60-BK
BBP85	B85-254x356-7569-ANSIDA	A DANGER	254.00	356.00	40	B85-R-220x60-BK
BBP85	B85-102x152-595-ANSIN0	NOTICE	102.00	152.00	95	B85-R-158x60-BK
BBP85	B85-178x254-595-ANSINO	NOTICE	178.00	254.00	60	B85-R-220x60-BK
BBP85	B85-254x356-7569-ANSINO	NOTICE	254.00	356.00	40	B85-R-220x60-BK
BBP85	B85-102x152-595-ANSIWA	AWARNING	102.00	152.00	95	B85-R-158x60-BK
BBP85	B85-178x254-595-ANSIWA	AWARNING	178.00	254.00	60	B85-R-220x60-BK
BBP85	B85-254x356-7569-ANSIWA	AWARNING	254.00	356.00	40	B85-R-220x60-BK
BBP85	B85-178x254-595-YL		178.00	254.00	60	B85-R-220x60-BK
BBP85	B85-254x356-7569-YL		254.00	356.00	40	B85-R-220x60-BK
BBP85	B85-178x254-595-WT		178.00	254.00	60	B85-R-220x60-BK
BBP85	B85-254x356-7569-WT		254.00	356.00	40	B85-R-220x60-BK

Sign and label printers

BradyJet J5000 Colour Label Printer



The BradyJet J5000 Colour Label Printer. Full colour safety signs & labels in a few seconds. Brady's inkjet printer quickly prints safety signs, lean labels and pipe markers at location and on demand. The BradyJet J5000 combines high print speed and full colour printing with a durable material range for indoor safety signs.

Quickly create lockout/ tagout procedures, tags and labels with the Brady Workstation Lockout Writer app. It includes procedure printing templates, simple translations and easy-to-use image editing for callouts. Having accurate lockout procedures in place saves lives, and this app streamlines the process to creating those critical aspects to employee safety.

Order Reference	Description
197201	BradyJet J5000 Colour Label Printer - EU with Workstation Lockout Writer CD
197202	BradyJet J5000 Colour Label Printer - UK with Workstation Lockout Writer CD
197203	BradyJet J5000 Colour Label Printer - US with Workstation Lockout Writer CD

Labels

	Diagram	Order Reference	Art. No.	Colour	Label Width A (mm)	Label Height B (mm)	Label Length B (m)	Total Qty/ Pack
	Inkjet Rec	eptive Polyester						
-		J50-260-2569	148662	White	55.00	85.00	-	340
		J50-261-2569	148661	White	75.00	110.00	-	270
		J50-262-2569	148654	White	105.00	155.00	-	200
		J50-267-2569	148668	White	155.00	210.00	-	120
		J50-265-2569	148667	White	178.00	254.00	-	100
	∞	J50C-2250-2569	148665	White	57.00	-	30 m	1
	∞	J50C-4000-2569	148658	White	101.00	-	30 m	1
	∞	J50C-6000-2569	148652	White	152.00	-	30 m	1
	∞	J50C-8000-2569	148655	White	203.20	-	30 m	1
	Inkjet Rec	eptive Vinyl						
		J50-260-2595	148657	White	55.00	85.00	-	340
		J50-261-2595	148660	White	75.00	110.00	-	270
		J50-262-2595	148651	White	105.00	155.00	-	200
		J50-267-2595	148664	White	155.00	210.00	-	120
		J50-265-2595	148659	White	178.00	254.00	-	100
	∞	J50C-2250-2595	148656	White	57.00	-	30 m	1
	∞	J50C-4000-2595	148653	White	101.00	-	30 m	1
	∞	J50C-6000-2595	148666	White	152.00	-	30 m	1
	∞	J50C-8000-2595	148663	White	203.20	-	30 m	1



Brady Workstation - Lockout Writer App

Quickly create compliant lockout/tagout labels. This app includes procedure printing templates, simple translations, easy-to-use image editing for callouts.

Discover it at www.bradyeurope.com/workstation



Reference & index

88 Breaker compatibility overview

8		Circuit Breaker Lockout (Standard/ <i>TAGLOCK</i> ^{7M})						el Loc™			Mini Circuit Desclare Laslanda				
See page					ard/ <i>TAGLOC</i>		(Standard/ TAGLOCKTM) Mini Circuit Breaker Lockouts								
 Standard Circuit EZ Panel Loc[™]: 		120V Snap On	120/277V Clamp On	480/600V Clamp On	Oversize	Universal Multi-pole	Snap On	Clamp On	Pin Out	Pin In	Pin Out	Pin Out Wide	Multi-pole	Universal Mini Breaker	
Mini Circuit Brea		(w/ hole)	(no hole)	(no hole)	480/600V	(tie bar)	(SQD QO)	(Universal)	Standard	Standard	Wide	Rotary	w/ TieBar	Lockout	
		065387	065396	065397	065329	066321	051252	051254	090844	090847	090850	149433	090853	149514	
Manufacturer	Туре	148689 148693	1 <i>48690</i> 1 <i>48698</i>	148701 148687	148692 148691	148702 148697	1 <i>48696</i> 1 <i>48688</i>								
		148694	148699	148686	148685	148695	148700								
ABB	2CDS25 S202U-K								•					•	
ABB	S202U-K50													•	
ABB ABB	S203U-K S204U-K								•						
ABB	S2040-K S201UP-K								•						
ABB	S202UP-K								•						
ABB ABB	S203UP-K S204UP-K								•						
ABB	S201U-Z								•						
ABB	S202U-Z								•						
ABB ABB	S203U-Z S204U-Z								•						
ABB	S201UP-Z								•						
ABB ABB	S202UP-Z S203UP-Z								•						
ABB	S2030F-Z S204UP-Z								•						
ABB	F202AC								•						
ABB ABB	F672 F204AC								•						
ABB	F674								•						
ABB	S281-Z								•						
ABB ABB	S282-Z S283-Z								•						
ABB	S281UC-Z								•						
ABB ABB	S282UC-Z S283UC-Z								•						
ABB	S28300-Z S501-B										•				
ABB	S502-B										•				
ABB ABB	S503-B S501-C										•				
ABB	S502-C										•				
ABB	S503-C										•				
ABB ABB	S501-D S502-D										•				
ABB	S503-D										•				
ABB	S501-K										•				
ABB ABB	S502-K S503-K										•				
ABB	S501UC-B										•				
ABB ABB	S502UC-B S503UC-B										•				
ABB	S504UC-B										•				
ABB	S501UC-K										•				
ABB ABB	S502UC-K S503UC-K										•				
ABB	S504UC-K										•				
American Ckt. Bkr.	NEF		•*	•**											
American Ckt. Bkr. AEG	NJJ E82S			• * *	•					•					
American Switch	С		•				•	•							
Bryant Bryant	BR BR	•	•			•		•							
Buschmat	S46					-		•	•						
Challenger	С	•	•					•							
Challenger Challenger	C CDK			•		•		•							
Challenger	LM		•					•							
Challenger	NEJ		•*					•							
Clipsal Crouse Hinds	4CB MP					•		•	•						
Cutler Hammer	BA		•					•							
Cutler-Hammer Cutler-Hammer	BAB BAB	•	•			•		•							
Cutler-Hammer	BAB	•	•					•							
Cutler-Hammer	BR	•	٠					٠							
Cutler-Hammer Cutler-Hammer	BR BRH	•	•			•		•							
Cutler-Hammer	BRH					•		•							
Cutler-Hammer	BRHH		+			•		•							
Cutler-Hammer Cutler-Hammer	CC CH	•	•*				•	•							
Cutler-Hammer	CH					•		•							
Cutler-Hammer	CHH		•*			•		•							
Cutler-Hammer Cutler-Hammer	CH2 CHB	•	•			•	•	•							
Cutler-Hammer	CHB					•		•							
Cutler-Hammer Cutler-Hammer	CHKD CHLD			•	•										
Cutler-Hammer	CHMDL				•										
Cutler-Hammer	CHND			•**											

1 See page		Circuit Breaker Lockout (Standard/ <i>TAGLOCKTM</i>)			el Loc™ <i>TAGLOCK™</i>)			Mini Circuit Breaker Lockouts						
 Standard Circui EZ Panel Loc[™] Mini Circuit Bre 		120V Snap On (w/ hole) 065387 <i>148689</i>	120/277V Clamp On (no hole) 065396 <i>148690</i>	480/600V Clamp On (no hole) 065397 148701	Oversize 480/600V 065329 148692	Universal Multi-pole (tie bar) 066321 148702	Snap On (SQD QO) 051252 <i>148696</i>	Clamp On (Universal) 051254	Pin Out Standard 090844	Pin In Standard 090847	Pin Out Wide 090850	Pin Out Wide Rotary 149433	Multi-pole w/ TieBar 090853	Universal Mini Breaker Lockout 149514
Manufacturer	Туре	148693 148694	148698 148699	148687 148686	148691 148685	148697 148695	148688 148700							
Cutler-Hammer	CHP	•	•				•	•						
Cutler-Hammer	CHP					•		•						
Cutler-Hammer Cutler-Hammer	CHQ CHQ						•	•						
Cutler-Hammer	CHSW					•		•						
Cutler-Hammer	CKD			•										
Cutler-Hammer	CL	•	•				•	•						
Cutler-Hammer	CL					•		•						
Cutler-Hammer Cutler-Hammer	CLD CLDC				•									
Cutler-Hammer	CMDL				•									
Cutler-Hammer	CND			•**										
Cutler-Hammer	CNDC			•**										
Cutler-Hammer	CSR		•					•						
Cutler-Hammer	DK			•										
Cutler-Hammer Cutler-Hammer	E125B E125E		•					•						
Cutler-Hammer	E125H		•					•						
Cutler-Hammer	E125S		•					•						
Cutler-Hammer	ED		٠					•						
Cutler-Hammer	EDC		•					•						
Cutler-Hammer	EDH		•					•						
Cutler-Hammer Cutler-Hammer	EFH EGB		•					•						
Cutler-Hammer	EGE		•					•						
Cutler-Hammer	EGS		•					•						
Cutler-Hammer	EHC		•					•						
Cutler-Hammer	EHD		•					•						
Cutler-Hammer	FB		•					•						
Cutler-Hammer Cutler-Hammer	FC FD		•											
Cutler-Hammer	FDB		•					•						
Cutler-Hammer	FDC		•					•						
Cutler-Hammer	FS		•					•						
Cutler-Hammer	GB		•					•						
Cutler-Hammer	GC GD		•					•						
Cutler-Hammer Cutler-Hammer	GDB													
Cutler-Hammer	GHB		•					•						
Cutler-Hammer	GHBGFEP		•					•						
Cutler-Hammer	GHC		•					•						
Cutler-Hammer	GHCGFEP		•					•						
Cutler-Hammer Cutler-Hammer	HBAW HBAW	•	•			•		•						
Cutler-Hammer	HBAX	•	•			•		•						
Cutler-Hammer	HBAX					•								
Cutler-Hammer	HFD		•					•						
Cutler-Hammer	HGHB		•					•						
Cutler-Hammer Cutler-Hammer	HGHC		•	•				•						
Cutler-Hammer	HJD HKD			•										
Cutler-Hammer	HLD				•									
Cutler-Hammer	HMCP		•	•	•									
Cutler-Hammer	HMDL				•									
Cutler-Hammer Cutler-Hammer	HMDLB HMPL			•**	•									
Cutler-Hammer Cutler-Hammer	HMPL			•^^ •**	•									
Cutler-Hammer	HQP	•	•					•						
Cutler-Hammer	HQP					•								
Cutler-Hammer	JD			•										
Cutler-Hammer	JDB			•										
Cutler-Hammer	JDC			•										
Cutler-Hammer Cutler-Hammer	KD KDB			•										
Cutler-Hammer	KDC			•										
Cutler-Hammer	LA			•										
Cutler-Hammer	LD				•									
Cutler-Hammer	LDB				•									
Cutler-Hammer Cutler-Hammer	LDC LH			•	•									
Cutler-Hammer Cutler-Hammer	LHB			•										
Cutler-Hammer	LJ							•						
Cutler-Hammer	MA			•**										
Cutler-Hammer	MC			•**										
Cutler-Hammer	MD				•									
Cutler-Hammer	MDL				•									
Cutler-Hammer Cutler-Hammer	MDS NB				•									
Cutler-Hammer	ND			•**										
Cutler-Hammer	NDC			•**										
Cutler-Hammer	OPTIM			•**										

i See page		Circuit Breaker Lockout (Standard/ TAGLOCKTM)						el Loc tm			Mini Circuit Breaker Lockouts				
Standard Circui		120V	120/277V	480/600V		Universal		TAGLOCK™)				Pin Out		Universal	
EZ Panel Loc™		Snap On	Clamp On	Clamp On	Oversize 480/600V	Multi-pole	Snap On (SQD QO)	Clamp On (Universal)	Pin Out Standard	Pin In Standard	Pin Out Wide	Wide	Multi-pole w/ TieBar	Mini Breaker	
Mini Circuit Bre	aker Lockouts: 54	(w/ hole) 065387	(no hole) 065396	(no hole) 065397	065329	(tie bar) 066321	051252	051254	090844	090847	090850	Rotary 149433	090853	Lockout 149514	
		148689	005390 <i>148690</i>	005397 148701	065329 <i>148692</i>	148702	148696	001204	090644	090647	090600	149433	090603	149014	
Manufacturer	Туре	148693	<i>148698</i>	148687	148691	148697	1 <i>48688</i>								
Outlos Hommor	PB	148694	148699	148686	148685 •	148695	148700								
Cutler-Hammer Cutler-Hammer	QBGF		•		•										
Cutler-Hammer	QBGF							•							
Cutler-Hammer	QBGFEP		•												
Cutler-Hammer Cutler-Hammer	QBGFEP QBHGF		•					•							
Cutler-Hammer	QBHGFEP		•												
Cutler-Hammer	QBHW	•	•					•							
Cutler-Hammer Cutler-Hammer	QBHW QC	•				•		•							
Cutler-Hammer	QC					•		•							
Cutler-Hammer	QCD	•	•					•							
Cutler-Hammer	QCD					•		•							
Cutler-Hammer Cutler-Hammer	QCGF QCGFEP		•												
Cutler-Hammer	QCHGF		•												
Cutler-Hammer	QCHGFEP		•												
Cutler-Hammer	QCHW	•	•					•							
Cutler-Hammer Cutler-Hammer	QCHW QHCW	•	•			•		•							
Cutler-Hammer	QHCW					•		•							
Cutler-Hammer	QHCX	•	•					•							
Cutler-Hammer Cutler-Hammer	QHCX QHPW	•				•		•							
Cutler-Hammer Cutler-Hammer	QHPW		•			•		•							
Cutler-Hammer	QHPX	•	•					•							
Cutler-Hammer	QHPX					•									
Cutler-Hammer Cutler-Hammer	QPGF QPGF		•					•							
Cutler-Hammer	QPGFEP		•					•							
Cutler-Hammer	QPGFEP							•							
Cutler-Hammer	QPHGF		•												
Cutler-Hammer Cutler-Hammer	QPHGFEP QPHW	•	•					•							
Cutler-Hammer	QPHW					•									
Cutler-Hammer	WME								•						
Cutler-Hammer Cutler-Hammer	WMF WMH								•						
Cutler-Hammer	WMM														
Cutler-Hammer	WMN								•						
Cutler-Hammer	WMS								•						
E-T-A E-T-A	911220G 911225								•						
FAZ	C16								•						
Fed. Pacific Elec.	2B														
Fed. Pacific Elec. Fed. Pacific Elec.	BAB NA-single		•	•**				•							
Fed. Pacific Elec.	NA-tie bar							•							
Fed. Pacific Elec.	NB		•*					•							
Fed. Pacific Elec.	NBH GFI		•					•							
Fed. Pacific Elec. Fed. Pacific Elec.	NE/NEF NEJ		•* •*												
Fed. Pacific Elec.	NFJ		•												
Fed. Pacific Elec.	NJJ			•											
Fed. Pacific Elec. Fed. Pacific Elec.	NJL NM			•											
Fed. Pacific Elec.	NP-single		•					•							
Frank Adams	Р		•					•							
FUJI Electric	EA53B		•*												
FUJI Electric FUJI Electric	EA203B BU-ESB		•* •*												
FUJI Electric	BU-ESA		•*												
FUJI Electric	BU-FSB		•*												
General Electric	V EH400			•						•					
General Electric General Electric	EH400 HQC		•	•				•							
General Electric	SED		•					•							
General Electric	SEH		•					•							
General Electric General Electric	SEL SEP		•					•							
General Electric	SFH		•					•							
General Electric	SFL		•					•							
General Electric	SFP		•					•							
General Electric General Electric	SGD SGH			•											
General Electric	SGL			•											
General Electric	SGLA			•											
General Electric	SGP			•											
General Electric General Electric	SRPG TB		•*	•				•							
General Electric	TBC		•*					•							

1 See page		Circuit Breaker Lockout (Standard/ TAGLOCK TM)						el Loc™			Mini Circuit Breaker Lockouts				
Standard Circuit		120V	120/277V	480/600V		Universal		TAGLOCK™)				Pin Out		Universal	
EZ Panel Loc™:		Snap On	Clamp On	Clamp On	Oversize 480/600V	Multi-pole	Snap On (SQD QO)	Clamp On (Universal)	Pin Out Standard	Pin In Standard	Pin Out Wide	Wide	Multi-pole w/ TieBar	Mini Breaker	
Mini Circuit Brea	ker Lockouts: 54	(w/ hole) 065387	(no hole) 065396	(no hole) 065397	065329	(tie bar) 066321	051252	051254	090844	090847	090850	Rotary 149433	090853	Lockout 149514	
		148689	1 <i>48690</i>	148701	148692	148702	148696	001204	090044	090047	090630	149455	090605	149014	
Manufacturer	Туре	148693	1 <i>48698</i>	148687	148691	148697	148688								
General Electric	TE	148694	<i>148699</i> •*	148686	148685	148695	148700	•							
General Electric	TEB		•*					•							
General Electric General Electric	TED TEF		•* •*					•							
General Electric	TEL		•*					•							
General Electric	TEML		•*					•							
General Electric General Electric	TEY TF		•					•							
General Electric	TFC		•*					•							
General Electric General Electric	TFJ TFK			•											
General Electric	TFL			•											
General Electric	THED		•*					•							
General Electric General Electric	THEF THFK		•*	•				•							
General Electric	THHQB					•		•							
General Electric	THHQB-A	•	•					•							
General Electric General Electric	THHQB-S THHQC		•			•		•							
General Electric	THHQC-A	•	•					•							
General Electric General Electric	THHQC-S THHQL		•			•		•							
General Electric	THHQL-A	•	•			-		•							
General Electric	THHQL-S		•	- **				•							
General Electric General Electric	THJK4 THJK6			•** •**											
General Electric	THKM12				•										
General Electric General Electric	THKM8 THLC1		•*		•										
General Electric	THQB		•			•		•							
General Electric	THQB GF														
General Electric General Electric	THQB-A THQB-S	•	•					•							
General Electric	THQC					•		•							
General Electric	THQC-A	•	•					•							
General Electric General Electric	THQC-AL THQC-S		•			•		•							
General Electric	THQD		•*					•							
General Electric General Electric	THQDBL THQL					•		•							
General Electric	THQL-A	•	•					•							
General Electric	THQL-S TJ2		•	•**				•							
General Electric General Electric	TJ4			•											
General Electric	TJC		•*					•							
General Electric General Electric	TJD TJJ			•** •**											
General Electric	TJK			•**											
General Electric General Electric	TJS TK4V			•**											
General Electric	TKC		•*	•				•							
General Electric	TKM				•										
General Electric General Electric	TKMA8 TQB				•	•		•							
General Electric	TQB-A	•	•					•							
General Electric General Electric	TQB-S TQC		•			•		•							
General Electric	TQC-A	•	•					•							
General Electric	TQC-S		•					•							
General Electric General Electric	TQD TQL		•												
General Electric	TQL														
General Electric General Electric	TQL-A TQL-S	•	•					•							
General Electric	V		-					•		•					
GE Vynckier	Series E									•					
GE Vynckier Hager	Series G MFN716									•				•	
Hager	453717								•						
Hager Hager	MW216A MW620A								•						
Hager Hager	MW620A H125N		•												
Hager	H250N		•												
Hager Hager	H400XS H630XS			•											
Heinemann	LB		•*												
Heinemann	LF		•* •*												
Heinemann Kapp	LJ LS68									•					
Legrand	04302									•					
Legrand	06469									•					

1 See page		Cir	cuit Breaker L	.ockout (Stand	lard/ <i>TAGLOC</i>	<i>Ж™</i>)		el Loc™ <i>TAGLOCK™</i>)	Mini Circuit Breaker Lockouts					
 Standard Circ EZ Panel Loc¹ 	uit Breaker: 56-57	120V Snap On	120/277V Clamp On	480/600V Clamp On	Oversize	Universal Multi-pole	Snap On Clamp On Pin Out Pin In Pin Out Wide Multi						Multi-pole	Universal Mini Breaker
	reaker Lockouts: 54	(w/ hole)	Clamp On (no hole)	Clamp On (no hole)	480/600V	Multi-pole (tie bar)	(SQD QO)	(Universal)	Standard	Standard	Wide	Rotary	w/ TieBar	Lockout
)	065387	065396	065397	065329	066321	051252	051254	090844	090847	090850	149433	090853	149514
Manufacturer	Туре	148689 148693	1 <i>48690</i> 1 <i>48698</i>	148701 148687	148692 148691	148702 148697	1 <i>48696</i> 1 <i>48688</i>							
inanulaotalor		148694	148699	148686	148685	148695	148700							
egrand	01908 01935								•					
Legrand Legrand	01935												•	
Lemag	SD62		•											
Merlin Gerin Merlin Gerin	B100A C32N								•		•		•	
Merlin Gerin	C45AD								•					
Merlin Gerin	C60a								•					
Merlin Gerin Merlin Gerin	C60H C60N								•					
Merlin Gerin	C80A										٠		•	
Merlin Gerin Merlin Gerin	NC100H NC125H										•			
Merlin Gerin	NC100L										•			
Merlin Gerin	NC100LH										•			
Merlin Gerin Merlin Gerin	NC100L MA NC100N										•			
Merlin Gerin	NS100		٠											
Merlin Gerin	NS250N		•											
Merlin Gerin Merlin Gerin	C801N C1251N				•									
Merlin Gerin	CE104N		•*											
Merlin Gerin Merlin Gerin	CK1200NA			•**	•									
Merlin Gerin Proteus	CJ BSEN60947-3			•		•								
Proteus	AC22BS5419					•								
Proteus Proteus	C16 C6								•					
Schneider	IC60													•
Siemens ITE	5SX11										٠			
Siemens ITE Siemens ITE	5SX12 5SX13												•	
Siemens ITE	5SX21										•			
Siemens ITE	5SQ11										•			
Siemens ITE Siemens ITE	5SQ12 5SQ13												•	
Siemens ITE	5SQ16												•	
Siemens ITE	5SN22												•	
Siemens ITE Siemens ITE	BL BL	•	•			•	•	•						
Siemens ITE	BLF-GFI					•		•						
Siemens ITE Siemens ITE	BLH BLH	•	•			•								
Siemens ITE	BQ	•	•					•						
Siemens ITE	BQ					•		•						
Siemens ITE Siemens ITE	BQCH BQD		•					•						
Siemens ITE	BQH	•	•					•						
Siemens ITE	BQH		•			•		•						
Siemens ITE Siemens ITE	CED6 CFD6		•	•**				•						
Siemens ITE	CFD6-ETI			•**										
Siemens ITE Siemens ITE	CJ3 CJD6			•										
Siemens ITE	CJD6-ETI			•										
Siemens ITE	CLF			•										
Siemens ITE Siemens ITE	CMD6 CMD6-ETI				•									
Siemens ITE	CND6				•									
Siemens ITE	CPD6		•*		•			-						
Siemens ITE Siemens ITE	CQD E2		•^					•						
Siemens ITE	E4		•					•						
Siemens ITE Siemens ITE	ED ED4		•					•						
Siemens ITE Siemens ITE	ED4 ED6		•					•						
Siemens ITE	ED6-ETI		•					•						
Siemens ITE Siemens ITE	EE3 EH3		•* •*					•						
Siemens ITE	EQP		-			•		•						
Siemens ITE	EQT QF		-*											
Siemens ITE Siemens ITE	et FD6A		•*	•**				•						
Siemens ITE	FJ2-B		•*	•**										
Siemens ITE	FJ3			•										
Siemens ITE Siemens ITE	FJ6 FXD6A			•^^ •**										
Siemens ITE	FXD6-ETI			•**										
Siemens ITE Siemens ITE	GF HBL	•	•					•						
Siemens ITE	HBL					•		•						

1 See page		Circuit Breaker Lockout (Standard/ TAGLOCKTM)			EZ Panel Loc TM (Standard/ <i>TAGLOCKTM</i>) Mini Circuit Breaker Lockouts									
Standard Circu	uit Breaker: 56-57	120V	120/277V	480/600V	Oversize	Universal		<i>TAGLOCK''^</i>) Clamp On	Pin Out	Pin In	Pin Out	Pin Out	Multi-pole	Universal
 EZ Panel Loc^{TI} Mini Circuit Bro 	M: 54 eaker Lockouts: 54	Snap On (w/ hole)	Clamp On (no hole)	Clamp On (no hole)	480/600V	Multi-pole (tie bar)	Snap On (SQD QO)	(Universal)	Standard	Standard	Wide	Wide Rotary	w/ TieBar	Mini Breaker Lockout
		065387	065396	065397	065329	066321	051252	051254	090844	090847	090850	149433	090853	149514
Manufacturer	Туре	1 <i>48689</i> 1 <i>48693</i>	1 <i>48690</i> 1 <i>48698</i>	148701 148687	148692 148691	148702 148697	148696 148688							
		148694	1 <i>48699</i>	148686	148685	148695	148700							
Siemens ITE Siemens ITE	HBQ HBQ	•	•			•		•						
Siemens ITE	HE4		٠					•						
Siemens ITE Siemens ITE	HED4 HED6		•					•						
Siemens ITE	HFD6			•**										
Siemens ITE Siemens ITE	HFXD6 HHED6		•	•**				•						
Siemens ITE	HHFD6			•**										
Siemens ITE Siemens ITE	HHJD6 HHJXD6			•										
Siemens ITE	HJD6			•										
Siemens ITE Siemens ITE	HJXD6 HMD6			•	•									
Siemens ITE	HMXD6				•									
Siemens ITE Siemens ITE	HN3 HND6				•									
Siemens ITE	HNXD6				•									
Siemens ITE	HPD6				•									
Siemens ITE Siemens ITE	HPXD6 HQJ2-H		•		•			•						
Siemens ITE	HQP	•	•					•						
Siemens ITE Siemens ITE	hqp hqpp	•	•			•		•						
Siemens ITE	HQPP	-	-			•		•						
Siemens ITE Siemens ITE	HQPPH HRD6					•		•						
Siemens ITE	HRXD6				•									
Siemens ITE	JD2				•									
Siemens ITE Siemens ITE	JD6-A JJ3			•										
Siemens ITE	JJ6				•									
Siemens ITE Siemens ITE	JL3 JXD2-A			•										
Siemens ITE	JXD6-A				•									
Siemens ITE Siemens ITE	KM3 LL3			•	•									
Siemens ITE	LL6				•									
Siemens ITE Siemens ITE	LXD6-ETI MD6				•									
Siemens ITE	MXD6				•									
Siemens ITE Siemens ITE	MXD6-ETI ND6				•									
Siemens ITE	NH3-F800													
Siemens ITE Siemens ITE	NXD6				•									
Siemens ITE	PD6 PXD6				•									
Siemens ITE	QJ2		•* •*					•						
Siemens ITE Siemens ITE	QJ2-H QJH2		•*					•						
Siemens ITE	QP	•	•					•						
Siemens ITE Siemens ITE	QP QP1		•			•		•						
Siemens ITE	QPH	•	•					•						
Siemens ITE Siemens ITE	QPH QPP	•	•			•		•						
Siemens ITE	QPP					•		•						
Siemens ITE Siemens ITE	QPPH QPPH	•	•			•		•						
Siemens ITE	RD6				•									
Siemens ITE Siemens ITE	RXD6 SCMD6				•									
Siemens ITE	SCND6				•									
Siemens ITE Siemens ITE	SHLD6-A SHMD6				•									
Siemens ITE	SHND6				•									
Siemens ITE Siemens ITE	SMD6				•									
Siemens ITE	SND6 SHPD6				•									
Siemens ITE	SPD6				•									
Siemens ITE Simplex	3VF3 NX		•	• ^{**}										
Square D	EDB		•					•						
Square D Square D	EGB EH4		•					•						
Square D	EHB		•					•						
Square D Square D	EHB EJB		•			•		•						
Square D	EZ		-		•			-						
Square D	FA		•* •*											
Square D	FAL		•											

See page Standard Circuit Breaker: 56-57 EZ Panel Loc™: 54 Mini Circuit Breaker Lockouts: 54		Circuit Breaker Lockout (Standard/ <i>TAGLOCKTM</i>)						el Loc™ <i>TAGLOCK™</i>)	Mini Circuit Breaker Lockouts						
		120V 120/277V 480/600V Oversize Universal					Snap On	Clamp On	Pin Out	Pin In	Pin Out Pin Out Multi-pole			Universal	
		Snap On (w/ hole)	Clamp On (no hole)	Clamp On (no hole)	480/600V	Multi-pole (tie bar)	(SQD QO)	(Universal)	Standard	Standard	Wide	Wide Rotary	w/ TieBar	Mini Break Lockout	
		065387	065396	065397	065329	066321	051252	051254	090844	090847	090850	149433	090853	149514	
Manufacturer	Туре	1 <i>48689</i> 1 <i>48693</i>	1 <i>48690</i> 1 <i>48698</i>	148701 148687	148692 148691	148702 148697	148696 148688								
		148694	148699	148686	148685	148695	148700								
Square D Square D	FC FCL		•* •*												
iquare D iquare D	FDA		•					•							
Square D	FGA							•							
Square D	FH		•*												
Square D	FHL		•*												
Square D	FHL-DC		•*												
Square D Square D	FHP FI		•* •*												
Square D Square D	FIL		•*												
Square D	FY		•*												
Square D	GJL		•*												
Square D	KA		•*												
Square D	KAL		•*												
Square D	KAP		*	•											
Square D Square D	KC KCL		•* •*												
Square D Square D	KH		•*												
Square D	KHL		•*												
Square D	KI		•*												
Square D	KIL		•*												
Square D	LA LAL			•** •**											
Square D Square D	LAL			•**	•										
Square D	LC				•										
Square D	LCP				•										
Square D	LH			•**											
Square D	LHL			•**	•										
Square D	LHP L2			•**	•										
Square D Square D	LZ LXL				•										
Square D	MA			•**											
Square D	MA				•										
Square D	MAL				•										
Square D	MH				•										
Square D Square D	MH MHL			•**	•										
Square D Square D	ML-1			•**	•										
Square D	ML-3				•										
Square D	MXL				•										
Square D	Q1B		•					•							
Square D Square D	Q1L Q2		•*					•							
Square D	Q2H		•*												
Square D	Q2L		•*												
Square D	Q2MT		•*												
Square D	Q4			•**											
Square D	Q4L			•**											
Square D Square D	Q0 Q0	•	•				•	•							
Square D	QOB						•								
Square D	QOB	•	•				•	•							
Square D	QOB-H						•								
Square D	QOB-VH	•	•				•								
Square D Square D	QOB-VH QO-H					•	•								
Square D Square D	QOM1-VH		•					•							
Square D	QOM2-VH		•					•							
Square D	QO-SWN	•	•				•	•							
Square D	QOU						•								
Square D	QOU QOU w/tio bor		•			•	•	•							
Square D Square D	QOU w/tie bar QO-VH					•	•	•							
Square D Square D	QO-VH QO-VH	•	•				•	•							
Square D	QYU						•								
Square D	Y1			•											
Sursum	EA53									•					
Sylvania GTE Sylvania GTE	QC Type C					•		•							
Fhomas & Betts	F Frame		•			•		•							
Toshiba	E225B		•*												
Vestinghouse	BA w/tie bar					•									
Vestinghouse	BA	•	•					•							
Vestinghouse	BAB	•	•					•							
Vestinghouse Vestinghouse	BR BR w/tie bar	•	•			•		•							
Vestinghouse	BRH w/tie bar					•									
Vestinghouse	CA		•*												
Vestinghouse	DA			•											
Vestinghouse	DK			•											

See page • Standard Circuit Breaker: 56-57		Circuit Br	eaker Locko	out (Standarc	EZ Panel Loc™ (Standard/ <i>TAGLOCK™</i>)		Mini Circuit Breaker Lockouts							
EZ Panel Loc [™] : 54 Mini Circuit Breaker Lockouts: 54		120V Snap On (w/ hole)	Clamp On	480/600V Clamp On (no hole)	Oversize 480/600V	Universal Multi-pole (tie bar)	Snap On (SQD QO)	Clamp On (Universal)	Pin Out Standard	Pin In Standard	Pin Out Wide	Pin Out Wide Rotary	Multi-pole w/ TieBar	Universal Mini Breaker Lockout
Manufacturer	Туре	065387 <i>148689</i> <i>148693</i>	065396 <i>148690</i> <i>148698</i>	065397 <i>148701</i> <i>148687</i>	065329 <i>148692</i> <i>148691</i>	066321 <i>148702</i> <i>148697</i>	051252 <i>148696</i> <i>148688</i>	051254	090844	090847	090850	149433	090853	149514
		148694	148699	148686	148685	148695	148700							
Westinghouse Westinghouse	ED EH		•					•						
Westinghouse	EHB		•*					•						
Westinghouse	EHD		•					•						
Westinghouse	FA		•*					•						
Westinghouse	FB		•*					•						
Westinghouse	FD		•					•						
Westinghouse	FDB		•					•						
Westinghouse	FDC		•					•						
Westinghouse	FP			•**										
Westinghouse	GB		•					•						
Westinghouse	GBH		•					•						
Westinghouse	GHB		•					•						
Westinghouse	GR			•										
Westinghouse	HBAW	•	•					•						
Westinghouse	HBAX	•	•					•						
Westinghouse	HCA		•*					•						
Westinghouse	HFB		•*					•						
Westinghouse	HFD		•					•						
Westinghouse	HKD HLA			•										
Westinghouse Westinghouse	HLA													
Westinghouse	HMC													
Westinghouse	HMCP		•*					•						
Westinghouse	HNC				•									
Westinghouse	HQNP		•					•						
Westinghouse	HQP	•	•					•						
Westinghouse	JA			•										
Westinghouse	JB			•										
Westinghouse	JD			•										
Westinghouse	JDB			•										
Westinghouse	KA			•**										
Westinghouse	KB			•										
Westinghouse	LA			•**										
Westinghouse	LB			•										
Westinghouse	LBB			•										
Westinghouse	LH			• •**										
Westinghouse	MA MC			•^^ •**										
Westinghouse Westinghouse	MCC			•**										
Westinghouse	MCPO		•*					•						
Westinghouse	NB		-					-						
Westinghouse	P		•					•						
Westinghouse	PA													
Westinghouse	QBHW	•	•					•						
Westinghouse	QC	•	•					•						
Westinghouse	QC					•								
Westinghouse	QCHQ	•	•					•						
Westinghouse	QHCW	•	•					•						
Westinghouse	QHCX	•	•					•						
Westinghouse	QHPW	•	•					•						
Westinghouse	QPHW	•	•					•						
Westinghouse	Quicklag P		•					•						
Westinghouse	RE		•	-				•						
Westinghouse	RH		-	•				_						
		•	•					•						
Zinsco									•					
Westinghouse Wylex Zinsco Zinsco	WPHX WRS40/2 HQB QB	•	•					•	•					

Africa Randburg, South Africa Tel.: +27 11 704 3295 Email: africa@bradycorp.com

Benelux Zele, Belgium Tel.: +32 (0) 52 45 78 11 Email: benelux@bradycorp.com

Central & Eastern Europe Bratislava, Slovakia Tel.: +421 2 3300 4800 Email: central_europe@bradycorp.com

Denmark Odense Tel.: +45 66 14 44 00 Email: denmark@bradycorp.com

France Roncq Tel.: +33 (0) 3 20 76 94 48 Email: france@bradycorp.com

Germany, Austria & Switzerland Egelsbach, Germany Tel.: +49 (0) 6103 7598 660 Email: germany@bradycorp.com Hungary Budaörs Tel.: +36 23 500 275 Email: central_europe@bradycorp.com

Italy Gorgonzola Tel.: +39 02 26 00 00 22 Email: italy@bradycorp.com

Middle East FZE Dubai, UAE Tel.: +971 4881 2524 Email: me@bradycorp.com

Norway Kjeller Tel.: +47 70 13 40 00 Email: norway@bradycorp.com

Russia Moscow Tel.: +7 495 269 47 87 Email: central_europe@bradycorp.com

Spain & Portugal Madrid, Spain Tel.: +34 900 902 993 Email: spain@bradycorp.com, portugal@bradycorp.com **Sweden, Finland, Baltic states** Kista, Sweden Tel.: +46 (0) 8 590 057 30 Email: sweden@bradyeurope.com

Turkey Istanbul Tel.: +90 212 264 02 20 / 264 02 21 Email: turkey@bradycorp.com

UK & Ireland Banbury, UK Tel.: +44 (0) 1295 228 288 Email: uk@bradycorp.com

Our mission is to identify and protect people, products and premises



To help minimise our impact on the environment, Brady limits its number of reprints.

Updated versions are always available for download on www.bradyeurope.com.

Search for: EUR-M-415-EN



Your distributor

